WHEATON® LABORATORY CATALOG 2018



DWK Life Sciences THE NEW NAME FOR PREMIUM LABORATORY PRODUCTS

In June 2017 the companies DURAN Group, Wheaton Industries and Kimble Chase merged to form a new global company – DWK Life Sciences.

DWK Life Sciences combines the expertise of the acclaimed product brands DURAN®, WHEATON® and KIMBLE®. As one of the world's leading manufacturers of premium lab glass, DWK Life Sciences offers its customers a complete range of high-quality laboratory glassware – from the classic disposables to reusable precision glassware. Additionally, DWK Life Sciences develops and produces a wide range of plastic labware and specialty products for life science applications as well as packaging and storage solutions for the pharmaceutical industry.

The DWK Life Sciences product portfolio comprises over 30,000 products manufactured at 11 sites in Europe, North America and Asia. Globally, more than 1,700 employees work on the development and production of innovative products and services to meet the high expectations of customers in laboratories around the world – inspired by the company slogan "Excellence in your hands".

WHEATON[®] EXCELLENT PRODUCTS FOR RESEARCH AND INDUSTRY

Satisfied customers, scientists and trading partners around the world put their trust in WHEATON® products. The WHEATON® brand is characterized by years of experience in the development and manufacture of containers made from glass and plastic. Today, the WHEATON® portfolio not only includes innovative products for the Life Science laboratory, but also instruments, customized container solutions and closure systems for research and industry.

Our experienced product managers and sales representatives would be delighted to assist. See DWK-LifeSciences.com for how to get in touch with your contact persons, as well as much more information about WHEATON® and DWK Life Sciences.



01	AMPULES
02	BOTTLES, GLASS
03	BOTTLES, PLASTIC
04	CAPS & CLOSURES
05	CELL CULTURE
06	CHEMISTRY GLASSWARE
07	CHROMATOGRAPHY
08	ENVIRONMENTAL
09	LIQUID HANDLING
10	VIALS
11	TECHNICAL DATA

Table of Contents

Ampules

>	Ampule Snapper	7
>	Cryule [®] Cryogenic	7
>	Standard	7
>	Vacule [®] Lyophilization	7

Bottles, Glass

>	Dropping	. 11
>	General Purpose	. 12
>	Media	.20
>	Reagent	.22
>	Reservoirs, High Capacity	.22
>	Safety Coated	.23
>	Screw Neck Diagnostic	.25
>	Serum	.25
>	Snap Cap Bottles	.26
>	Uni-Dose [®]	.26

Bottles, Plastic

>	Diagnostic	.33
>	Dispensing	.32
>	Dropping	.31
>	General Purpose	.30
>	Leak Resistant	.29
>	Media	.33
>	PETG Media	.34
>	Resin Identification Codes	.34
>	Serum	.33
>	Spray	.32

Caps & Closures

>	Aluminum Seals	
>	Crimpers & Decappers	
>	Microlink [®] Cap	
>	Rubber Stoppers	
>	Screw Caps	
>	Snap Caps	

Cell Culture

>	Bench-Top Systems	59-60
>	CELLine [™] Bioreactors	53
>	Culture Flasks	66
>	Culture Tubes	65
>	Erlenmeyer Shake Flasks	54, 66
>	Homogenizers	57
>	Hybridization Bottles	65
>	Incubators	58
>	Magnetic Stirrers	
>	Roller Apparatus	
>	Roller Bottles	57
>	Spinner Flasks	
>	Staining Ware	61-62
>	Tissue Grinders	

Chemistry Glassware

>	Adapters & Connectors	71
>	Arsine Generator	72
>	Chemistry Kit	75
	Cyanide Distillation	
>	Desiccators	74
>	Diazomethane Generator	73
>	Filtration Apparatus	77-80

Chromatography

>	Autosampler Vial Sizer	
>	Crimp Top Vials	
>	Crimp Top / Snap Ring Vials	91-92
>	Crimpers & Decappers	
>	Headspace Vials	
>	Instrument Compatibility Guide	97-98
>	LVI™ Vials	
>	Plastic Vials	
>	Screw Cap Vials	
>	Shell Vials	93
>	Vial Racks	

Environmental

>	BOD Bottles	101
>	BOD Accessories	102
>	Bomb Sampler	103
>	Chemistry Glassware	72
>	Coliwasas	103
>	Drum Openers	106
>	Drum Thieves	103
>	EPA Vials	105
>	E-Z Sampler [®]	104
>	Grab Sampler [®] I-III	104
>	Imhoff Cone	106
>	Scoop, Stainless Steel	106
>	Weighing Dishes	105

Liquid Handling

>	All Glass Syringes	
>	Bottle Top Dispensers	134-135
>	Bottle Top Dispenser Accessories	136
>	Digital Pipettes 109-112,	120-121
>	Dilution Pipettes	119
>	Dispenser Chemical Resistance Chart	.137-139
>	Electronic Pipettes	.109-112
>	Fixed Volume Pipettes	117
>	How to Use a Pipette	
>	Laboratory Syringes	
>	Laboratory Syringe Accessories	143-144
>	Low Profile Dispensers	
>	Manual Micropipettes	. 113-114
>	Manual Macropipettes	115
>	Manual Multichannel Pipettes	
>	Pasteur Pipettes	
>	Peristaltic Pumps	145-146
>	Pump Accessories	.147-148
>	Pipette Controllers	.123-126
>	Pipette Fillers	
>	Pipette Multi-Packs	
>	Pipette Tips	129-130
>	Positive Displacement Pipettes	
>	Repair Center	
>	Repeater Pipettes	
>	Self Refilling Microdispensers	140
>	Work Stations & Accessories122,	132, 136

Vials

-		
>	Bar Code Readers	155
>	Cap Liner Guide	
>	COMPLETEPAK	151-152
>	CryoELITE [®]	153-154
>	Cryogenic	153-154
>	Cryule [®] Cryogenic Ampule	7
>	Diagnostic	
>	EPA	160
>	E-Z Ex-Traction [®]	166
>	E-Z MicroTubes	154
>	Freezer Boxes	
>	Liquid Scintillation	158-159
>	Racks	156, 170
>	Sample	159, 162-165
>	Sample Vial Sizer Guide	
>	Serum	
>	Tissue Vial	
>	Vacule [®]	
>	Vial File®	
>	V-Vials®	

Technical Data

>	Chemical Compatibility Chart	
>	Closures	
>	Common Conversion Factors	
>	Glass	175-181
>	Plastic	
>	Plug Styles	
>	Sterilization	179-180, 186-188



The Highest Sample Integrity for Long-Term Storage

Ampules

WHEATON® ampules are all glass containers that can be hermetically sealed to preserve sample purity and extend sample shelf life. WHEATON ampules are ideal for standards packaging, environmental and diagnostic standards, lyophilization and cryogenic storage. These ampules protect against sample contamination due to their tamper-evident seal. A Gold Band® on the stem of the ampule indicates that the ampule is pre-scored to facilitate snapping off the top of the ampule eliminating the need to file the ampule. The ampule line includes pre-scored, standard, glass Cryule® cryogenic ampules and Vacule® lyophilization ampules. DWK Life Sciences can also design a custom ampule to fit your special requirements.

Sample Traceability <u>Using WHE</u>ATON Cryule[®] Cryogenic Ampules

- Glass ampules provide the highest sample integrity for long-term storage. Since ampules are not provided pre-bar coded, DWK Life Sciences provides customization of bar codes according to customer specifications.
- A ceramic two dimensional (2D) or linear bar code can be applied to the ampule. The ceramic bar code is durable when used in extreme temperatures.

- 2D bar codes are machine readable symbols of rows of encrypted data arranged in a rectangular or square pattern that stores large amounts of data.
- Linear bar codes are black and white vertical bars located on the side of the ampule that contain various amounts of data ranging from simple number chains to large amounts of numeric and alphanumeric data sets.
- Number sequencing on bar codes is guaranteed not to duplicate.
- Once the 2D bar code is applied to the ampule, the bar code can be scanned and read using the WHEATON SingleScan[™] (Cat. No. W986000) or the WHEATON PluraScan[™] Bar Code Reader (Cat. No. W986010).
- Bar code identification can be simply stored in a Microsoft* Excel* file or any other data collection system.
- DWK Life Sciences can also manufacture a custom ampule and provide critical cleaning and sterilization services.

Ampules

>	Ampule Snapper	7
>	Cryule [®] Cryogenic	7
>	Standard	7
>	Vacule [®] Lyophilization	7



Cryule[®] Cryogenic Ampule

- For biological sample preservation in glass
- Allows for storage at low temperatures
- Made from low extractable borosilicate glass that conforms to USP Type I and ASTM E 438 Type I, Class A requirements
- Can be used in the vapor phase of liquid nitrogen
 Special design allows for storage at low temperatures as well as rapid thawing

Cat. No.	Size (mL)	Dia. x H (mm)	*0D at Top (mm)	Qty / Case
651463	1.2	11.8 x 58	5	144
W651469	5	16.5 x 98	8	293

* Approximate OD

Cryule[®] Cryogenic Ampule, Pre-scored

- For biological sample preservation in glass
- Pre-scored to eliminate filing
- Allows for storage at low temperatures
- Made from low extractable borosilicate glass that conforms to USP Type I and ASTM E 438 Type I, Class A requirements
- Can be used in the vapor phase of liquid nitrogen
- Special design allows for storage at low temperatures as well as rapid thawing

Size (mL)	Dia. x H (mm)	*0D at Top (mm)	Qty / Case
1.2	11.8 x 58	5	144
2	11.5 x 70	5	144
	Size (mL) 1.2 2	1.2 11.8 x 58	1.2 11.8 x 58 5

* Approximate OD

Vacule[®] Lyophilization Ampule

- Ideal for small volume lyophilization samples
- Made from low extractable borosilicate glass that conforms to USP Type I and ASTM E 438 Type I, Class A requirements
- Heat or stopper sealed
- To stopper seal, use WHEATON Stopper W651450

Description	Dia. x H (mm)	Qty / Case
2mL Vacule	12 x 86	567
1mm Gray Butyl Stopper	_	144
	2mL Vacule	2mL Vacule 12 x 86

* Approximate OD at top 10mm

Vacule[®] Lyophilization Ampule, Pre-scored

- Ideal for small volume lyophilization samples
- Pre-scored for easy opening
- Made from low extractable borosilicate glass that conforms to USP Type I and ASTM E 438 Type I, Class A requirements
- Heat sealed only

Cat. No.	Size (mL)	Dia. x H (mm)	*0D at Top (mm)	Qty / Case
651502	1	10 x 108	10	144
W651506	2	11.8 x 122	11.75	567

* Approximate OD

Clear Ampule, Pre-scored

- Pre-scored to eliminate filing
- Made from low extractable borosilicate glass that conforms to USP Type I and ASTM E 438 Type I, Class A requirements
- Stems can be pull or tip sealed



Cat. No.	Size (mL)	Dia. x H (mm)	Qty / Case
176772	1	10.5 x 67	144
176776	2	12 x 75	144
176779	5	16.5 x 84	144
176780	10	19 x 107	144
176782	20	22.5 x 130	144

Amber Ampule, Pre-scored

- Pre-scored to eliminate filing
- Made from amber borosilicate glass that conforms to USP Type I requirements for light transmission to protect light-sensitive products



Stems can be pull or tip sealed

Cat. No.	Size (mL)	Dia. x H (mm)	Qty / Case
176792	1	10.5 x 67	144
176796	2	12 x 75	144
176799	5	16.5 x 84	144

Ampule, Standard

- Commonly used for packaging certified standards
- Consistent with low background counts
- Made from low potassium borosilicate glass that conforms to USP Type I and ASTM E 438 Type I, Class A requirements

Cat. No.	Size (mL)	Dia. x H (mm)	Qty / Case
176759	7	17 x 95	25
176762	20	28 x 100	25

Ampule Snapper, Disposable

- Protects against glass splinters
- Prevents cross contamination



Cat. No.	For Ampule Size	Qty / Case
177105	1 and 2mL	144









Containers for All Purposes

Glass Bottles

The WHEATON[®] portfolio offers over 3,000 containers and closures from borosilicate to soda-lime glass. Each container has an assortment of caps and liners to choose from. We are able to provide small case quantities of containers as well as large bulk packs. We also offer the ability to customize your order to meet all your needs. In addition, DWK Life Sciences offers convenience bulk packs of containers with or without caps attached for high use items or facilities with centralized stockrooms. Tamper Evident Seal / HAZCOM Label provided in each case of bottles with the exception of bulk packs.


The United States Pharmacopeia classifies pharmaceutical glass containers according to their resistance to water attack, also referred to as chemical durability. Containers are classified as Type I, II, and III. Type I is the most durable glass, and Type III is the least durable glass. Test methods and specification limits for determining the chemical resistance of glass can be found in the current revision of the U. S. Pharmacopeia, section <660> Containers. Most of the glass containers offered by DWK Life Sciences are manufactured from either Type I borosilicate or Type III soda-lime glass.

Glass in the USP Type I classification are borosilicate glass with superior chemical resistance. This class of glasses represents the least reactive glass containers available. Typically, this glass can be used for most applications, including packaging for parenteral and nonparenteral products. Type I glass may be used to package acidic, neutral and alkaline products. Water for injection, un-buffered products, chemicals, sensitive products and those requiring sterilization are commonly packaged in Type I borosilicate glass. Type I glass can be subject to chemical attack under certain conditions, thus container selection must be made carefully for very low and very high pH applications.

USP Type III is a soda-lime glass with moderate chemical resistance. It is typically acceptable for packaging dry powders that will be dissolved into solutions or buffers that are insensitive to alkali. Type III glass may not be suitable for autoclaved products because the autoclaving process will accelerate the glass corrosion reaction. Dry heat sterilization processes are typically not a problem for Type III containers. Light sensitive products must be packaged in amber glass. Amber glass is formulated to absorb light in the Ultra Violet region of the electromagnetic spectrum.

Bottles, Glass

>	Dropping	11
>	General Purpose	12
>	Media	20
>	Reagent	22
>	Reservoirs, High Capacity	22
>	Safety Coated	23
>	Screw Neck Diagnostic	25
>	Serum	25
>	Snap Cap Bottles	
>	Uni-Dose [®]	26





Dropping Bottle, All Glass

- Delivers stains or indicator solutions drop by drop
- Available in clear or amber glass
- Complete with a glass stopper
- A partial turn of the ground glass stopper seals the bottle
- Manufactured from soda-lime glass
- Not autoclavable

Cat. No.	Color	Capacity (mL)	Dia. x H (mm)	Qty / Case
W211734	Clear	50	45 x 95	6
W211754	Amber	50	45 x 95	6
W211735	Clear	100	56 x 120	6
W211755	Amber	100	56 x 120	6




Packaging

- Packaged in convenience packs with caps attached
- Convenience bulk packs provide larger quantities with or without caps attached for high use items or facilities with centralized stockrooms

Tamper Evident Seal / HAZCOM Label

- HAZCOM label allows for ID of content and safety notification
- Labels provided in each case of bottles with the exception of bulk packs
- Tamper Evident Seal keeps bottle sealed, protecting contents from accidental misuse



Not actual label size





General Purpose Glass Bottles

- Bottles manufactured from soda-lime glass that conforms to USP Type III requirements
- Available in clear glass or amber glass for light sensitive samples
- Narrow mouth bottles are ideal for liquids
- Wide mouth bottles are ideal for dry and viscous samples
- Valumetric[™] bottles are for measuring while you sample
- White polypropylene or black phenolic screw caps
- Screw caps are pre-attached to the containers or are available separately
- Choice of cap liners: PTFE faced foamed polyethylene liner, poly-vinyl liner, rubber liner, PTFE faced rubber, or PE cone liner
- Tamper Evident Seal / HAZCOM Label provided in each case of bottles with the exception of bulk packs

Cap Liner Specifications

Material	Description	Applications		
Pulp / Poly-Vinyl	One mil poly-vinyl film bonded to one mil HDPE on a #30 white pulp paper backing. Superior to plain pulp paper because it provides an excellent moisture barrier.	General purpose: Suitable for wide range of applications. Chemical resistance: Good for mild acids, alkalis, solvents, alcohols, oils and aqueous products. Poor for active hydrocarbons and bleaches.		
PTFE Faced Foamed Polyethylene	PTFE faced foamed polyethylene liner that offers the excellent chemical resistance of PTFE with the compressibility and sealing properties of polyethylene foam.	Typical applications: analytical lab samples, high purity chemicals, strong acids, solvents. Excellent for environmental samples, pharmaceuticals and diagnostic reagents.		
PE Cone	Manufactured from polyethylene (LDPE). The unique cone design provides a wedge type seal that not only seals across the top but also across the inside diameter.	This liner is stress crack resistant and offers superior torque retention and excellent sealing characteristics. It is recommended that this liner be tested prior to use for leak seal.		
Styrene-Butadiene Rubber (14B)	The 14B white rubber lining material consists of homogeneous sulfur cured styrene-butadiene rubber. FDA Status complies with 21CFR 177.26, "Rubber articles intended for repeated use."	Excellent properties of resilience, resistant to moisture vapor. Satisfactory for most moderate chemicals. Not good for oils, strong acids and hydrocarbons. Autoclavable.		
PTFE Faced Rubber	The white rubber / 0.005" PTFE liner consists of virign PTFE bonded to the white sulfur cured styrene-butadiene rubber. Complies with the FDA 21CFR 177.1550.	Designed for the ultimate in product safety. PTFE provides totally inert inner seal and surface facing the sample or product. Autoclavable.		

AC Round Bottle

- Clear, USP Type III soda-lime glass
- Taller & narrower than Straight Sided Jars
- Available with caps attached or bulk packs without caps



Cat. No.	Capacity (oz)	Capacity (mL)*	Dia. x H (mm)	Cap Size	Cap Material	Cap Liner	Qty / Case
W217005	1	30	34 x 68	33-400	Without Cap	_	432
W216995	1	30	34 x 68	33-400	White Polypropylene	Poly-Vinyl	48
W217000	1	30	34 x 68	33-400	White Polypropylene	PTFE Faced Foamed Polyethylene	48
W217006	2	60	42 x 83	38-400	Without Cap	_	288
W216996	2	60	42 x 83	38-400	White Polypropylene	Poly-Vinyl	48
W217001	2	60	42 x 83	38-400	White Polypropylene	PTFE Faced Foamed Polyethylene	48
W217007	4	125	51 x 102	48-400	Without Cap	_	144
W216997	4	125	51 x 102	48-400	White Polypropylene	Poly-Vinyl	24
W217002	4	125	51 x 102	48-400	White Polypropylene	PTFE Faced Foamed Polyethylene	24
W217008	8	250	62 x 127	58-400	Without Cap	_	96
W216998	8	250	62 x 127	58-400	White Polypropylene	Poly-Vinyl	24
W217003	8	250	62 x 127	58-400	White Polypropylene	PTFE Faced Foamed Polyethylene	24
W217009	16	500	76 x 145	70-400	Without Cap	_	48
W216999	16	500	76 x 145	70-400	White Polypropylene	Poly-Vinyl	24
W217004	16	500	76 x 145	70-400	White Polypropylene	PTFE Faced Foamed Polyethylene	24
*Approximate	e capacity						

*Approximate capacity

Boston Round Bottle

- Clear or amber, USP Type III soda-lime glass
- Ideal for solvent, chemical or sample storage
- Available with caps attached or bulk packs without caps



Replacement Caps for AC Round Bottles

Cat. No.	Cap Size	Qty / Pack	Qty / Case
White Polyprop	oylene / PTFE Faced Fo	amed Polyethylene Liner	
239236	33-400	72	144
239237	38-400	72	72
239240	48-400	72	72
239242	58-400	72	72
239244	70-400	24	48
White Polyprop	oylene / Poly-Vinyl Line	r	
239213	38-400	72	72
239216	48-400	72	72
239218	58-400	72	72
239220	70-400	24	48

Cat. No.	Color	Capacity (oz)	Capacity (mL)*	Dia. x H (mm)	Cap Size	Cap Material	Cap Liner	Qty / Case
W216830**	Clear	1	30	31 x 79	20-400	Without Cap	_	432
W216800	Clear	1	30	31 x 79	20-400	White Polypropylene	Poly-Vinyl	48
W216824	Clear	1	30	31 x 79	20-400	White Polypropylene	Poly-Vinyl	432
W216806	Clear	1	30	31 x 79	20-400	White Polypropylene	PTFE Faced Foamed Polyethylene	48
W216812	Clear	1	30	31 x 79	20-400	Black Phenolic	PE Cone	48
W216818**	Clear	1	30	31 x 79	20-400	Black Phenolic	Rubber	48
W216865**	Amber	1	30	31 x 79	20-400	Without Cap	_	432
W216836	Amber	1	30	31 x 79	20-400	White Polypropylene	Poly-Vinyl	48
W216859	Amber	1	30	31 x 79	20-400	White Polypropylene	Poly-Vinyl	432
W216842	Amber	1	30	31 x 79	20-400	White Polypropylene	PTFE Faced Foamed Polyethylene	48
W216848	Amber	1	30	31 x 79	20-400	Black Phenolic	PE Cone	48
W216854**	Amber	1	30	31 x 79	20-400	Black Phenolic	Rubber	48
W216831**	Clear	2	60	39 x 94	20-400	Without Cap	—	288
W216807	Clear	2	60	39 x 94	20-400	White Polypropylene	PTFE Faced Foamed Polyethylene	24
W216813	Clear	2	60	39 x 94	20-400	Black Phenolic	PE Cone	24
W216819**	Clear	2	60	39 x 94	20-400	Black Phenolic	Rubber	24
W216866**	Amber	2	60	39 x 94	20-400	Without Cap	—	288
W216837	Amber	2	60	39 x 94	20-400	White Polypropylene	Poly-Vinyl	24
W216860	Amber	2	60	39 x 94	20-400	White Polypropylene	Poly-Vinyl	288
W216843	Amber	2	60	39 x 94	20-400	White Polypropylene	PTFE Faced Foamed Polyethylene	
W216849	Amber	2	60	39 x 94	20-400	Black Phenolic	PE Cone	24
W216854**	Amber	2	60	39 x 94	20-400	Black Phenolic	Rubber	24

Glass Bottles 1

Cat. No.	Color	Capacity (oz)	Capacity (mL)*	Dia. x H (mm)	Cap Size	Cap Material	Cap Liner Qty	/ Case
W216832**	Clear	4	125	48 x 112	22-400	Without Cap		160
W216802	Clear	4	125	48 x 112	22-400	White Polypropylene	Poly-Vinyl	24
W216826	Clear	4	125	48 x 112	22-400	White Polypropylene	Poly-Vinyl	160
W216808	Clear	4	125	48 x 112	22-400	White Polypropylene	PTFE Faced Foamed Polyethylene	24
W216814	Clear	4	125	48 x 112	22-400	Black Phenolic	PE Cone	24
W216820**	Clear	4	125	48 x 112	22-400	Black Phenolic	Rubber	24
W216867**	Amber	4	125	48 x 112	22-400	Without Cap		160
W216838	Amber	4	125	48 x 112	22-400	White Polypropylene	Poly-Vinyl	24
W216861	Amber	4	125	48 x 112	22-400	White Polypropylene	Poly-Vinyl	160
W216844	Amber	4	125	48 x 112	22-400	White Polypropylene	PTFE Faced Foamed Polyethylene	24
W216850	Amber	4	125	48 x 112	22-400	Black Phenolic	PE Cone	24
W216855**	Amber	4	125	48 x 112	22-400	Black Phenolic	Rubber	24
	AIIIDEI	4	IZJ	40 X 112	22-400	Diack Flienolic	Rubbei	24
W216833**	Clear	8	250	60 x 136	24-400	Without Cap		108
W216803	Clear	8	250	60 x 136	24-400		 Poly-Vinyl	108
		-	250			White Polypropylene		
W216827	Clear	8		60 x 136	24-400	White Polypropylene	Poly-Vinyl	108
W216809	Clear	8	250	60 x 136	24-400	White Polypropylene	PTFE Faced Foamed Polyethylene	12
W216815	Clear	8	250	60 x 136	24-400	Black Phenolic	PE Cone	12
W216821**	Clear	8	250	60 x 136	24-400	Black Phenolic	Rubber	12
W216868**	Amber	8	250	60 x 136	24-400	Without Cap	_	108
W216839	Amber	8	250	60 x 136	24-400	White Polypropylene	Poly-Vinyl	12
W216862	Amber	8	250	60 x 136	24-400	White Polypropylene	Poly-Vinyl	108
W216845	Amber	8	250	60 x 136	24-400	White Polypropylene	PTFE Faced Foamed Polyethylene	12
W216851	Amber	8	250	60 x 136	24-400	Black Phenolic	PE Cone	12
W216856**	Amber	8	250	60 x 136	24-400	Black Phenolic	Rubber	12
W216834**	Clear	16	500	75 x 168	28-400	Without Cap		60
		16			28-400			12
W216804	Clear		500	75 x 168		White Polypropylene	Poly-Vinyl	12
W216810	Clear	16	500	75 x 168	28-400	White Polypropylene	PTFE Faced Foamed Polyethylene	
W216828	Clear	16	500	75 x 168	28-400	White Polypropylene	Poly-Vinyl	60
W216816	Clear	16	500	75 x 168	28-400	Black Phenolic	PE Cone	12
W216822**	Clear	16	500	75 x 168	28-400	Black Phenolic	Rubber	12
W216869**	Amber	16	500	75 x 168	28-400	Without Cap	—	60
W216840	Amber	16	500	75 x 168	28-400	White Polypropylene	Poly-Vinyl	12
W216846	Amber	16	500	75 x 168	28-400	White Polypropylene	PTFE Faced Foamed Polyethylene	12
W216852	Amber	16	500	75 x 168	28-400	Black Phenolic	PE Cone	12
W216857**	Amber	16	500	75 x 168	28-400	Black Phenolic	Rubber	12
W216835**	Clear	32	1000	94 x 206	33-400	Without Cap		1.2
		32	1000	94 x 206		•		12
W216805	Clear				33-400	White Polypropylene	Poly-Vinyl	
W216829	Clear	32	1000	94 x 206	33-400	White Polypropylene	Poly-Vinyl	12
W216811	Clear	32	1000	94 x 206	33-400	White Polypropylene	PTFE Faced Foamed Polyethylene	12
W216817	Clear	32	1000	94 x 206	33-400	Black Phenolic	PE Cone	12
W216823**	Clear	32	1000	94 x 206	33-400	Black Phenolic	Rubber	12
W216870**	Amber	32	1000	94 x 206	33-400	Without Cap	—	30
W216841	Amber	32	1000	94 x 206	33-400	White Polypropylene	Poly-Vinyl	12
W216864	Amber	32	1000	94 x 206	33-400	White Polypropylene	Poly-Vinyl	30
W216847	Amber	32	1000	94 x 206	33-400	White Polypropylene	PTFE Faced Foamed Polyethylene	12
W216853	Amber	32	1000	94 x 206	33-400	Black Phenolic	PE Cone	12
W216858**	Amber	32	1000	94 x 206	33-400	Black Phenolic	Rubber	12
*Annrovimate		**Autoclay	abla					

*Approximate capacity **Autoclavable

Replacement Caps for Boston Round Bottles

Cat. No.	Cap Size	Qty / Pack	Qty / Case
Black Phenolic	with Rubber Liner		
W239298	20-400	72	144
W239299	22-400	72	144
W239300	24-400	72	144
W239301	28-400	72	144
W239302	33-400	72	144
Black Phenolic	/ PE Cone Liner		
239253	20-400	72	144
239255	22-400	72	144
239257	24-400	72	144
239259	28-400	72	144
239260	33-400	72	144

Cat. No.	Cap Size	Qty / Pack	Qty / Case
White Polyprop	ylene / PTFE Faced Foa	amed Polyethylene Line	r
239229	20-400	72	144
239231	22-400	72	144
239233	24-400	72	144
239235	28-400	72	144
239236	33-400	72	144
White Polyprop	ylene / Poly-Vinyl Line	r	
239207	22-400	72	144
239209	24-400	72	144
239211	28-400	72	144

French Square Bottle

- Clear USP Type III soda-lime glass
- Ideal for solvent, chemical or sample storage
- Square shape maximizes storage space
- Available with caps attached or bulk packs without caps



Cat. No.	Color	Capacity (oz)	Capacity (mL)*	Dia. x H (mm)	Cap Size	Cap Material	Cap Liner Qty	/ / Case
W216871	Clear	0.5	15	27 x 66	20-400	White Polypropylene	Poly-Vinyl	48
W217883	Clear	0.5	15	27 x 66	20-400	White Polypropylene	Poly-Vinyl	576
W216877	Clear	0.5	15	27 x 66	20-400	White Polypropylene	PTFE Faced Foamed Polyethylene	48
W216889	Clear	0.5	15	27 x 66	20-400	Black Phenolic	PE Cone	48
W216883**	Clear	0.5	15	27 x 66	20-400	Black Phenolic	Rubber	48
W216898**	Clear	1	30	31 x 72	24-400	Without Cap		280
W216893	Clear	1	30	31 x 72	24-400	White Polypropylene	Poly-Vinyl	280
W216872	Clear	1	30	31 x 72	24-400	White Polypropylene	Poly-Vinyl	48
W216878	Clear	1	30	31 x 72	24-400	White Polypropylene	PTFE Faced Foamed Polyethylene	48
W216890	Clear	1	30	31 x 72	24-400	Black Phenolic	PE Cone	48
W216884**	Clear	1	30	31 x 72	24-400	Black Phenolic	Rubber	48
		_						
W216899**	Clear	2	60	39 x 87	28-400	Without Cap		240
W216894	Clear	2	60	39 x 87	28-400	White Polypropylene	Poly-Vinyl	240
W216873	Clear	2	60	39 x 87	28-400	White Polypropylene	Poly-Vinyl	48
W216879	Clear	2	60	39 x 87	28-400	White Polypropylene	PTFE Faced Foamed Polyethylene	48
W216891	Clear	2	60	39 x 87	28-400	Black Phenolic	PE Cone	48
W216885**	Clear	2	60	39 x 87	28-400	Black Phenolic	Rubber	48
W216900**	Clear	4	125	45 x 111	33-400	Without Cap	_	120
W216895	Clear	4	125	45 x 111	33-400	White Polypropylene	Poly-Vinyl	120
W216874	Clear	4	125	45 x 111	33-400	White Polypropylene	Poly-Vinyl	24
W216880	Clear	4	125	45 x 111	33-400	White Polypropylene	PTFE Faced Foamed Polyethylene	24
W216892	Clear	4	125	45 x 111	33-400	Black Phenolic	PE Cone	24
W216886**	Clear	4	125	45 x 111	33-400	Black Phenolic	Rubber	24
W216901**	Clear	8	250	56 x 137	43-400	Without Cap	_	84
W216896	Clear	8	250	56 x 137	43-400	White Polypropylene	Poly-Vinyl	84
W216875	Clear	8	250	56 x 137	43-400	White Polypropylene	Poly-Vinyl	24
W216881	Clear	8	250	56 x 137	43-400	White Polypropylene	PTFE Faced Foamed Polyethylene	24
W216887**	Clear	8	250	56 x 137	43-400	Black Phenolic	Rubber	24
W216902**	Clear	16	500	68 x 167	48-400	Without Cap		40
W216897	Clear	16	500	68 x 167	48-400	White Polypropylene	Poly-Vinyl	40
W216876	Clear	16	500	68 x 167	48-400	White Polypropylene	Poly-Vinyl	24
W216882	Clear	16	500	68 x 167	48-400	White Polypropylene	PTFE Faced Foamed Polyethylene	24
W216888**	Clear	16	500	68 x 167	48-400	Black Phenolic	Rubber	24
VV210000	Clear	10	500	00 X 10/	40-400		ועטטפו	24
W217882**	Clear	32	1000	85 x 207	58-400	Without Cap	_	24
W217881	Clear	32	1000	85 x 207	58-400	White Polypropylene	PE Cone	12
W217884	Clear	32	1000	85 x 207	58-400	White Polypropylene	Poly-Vinyl	12
W217880**	Clear	32 / **Autoclava	1000	85 x 207	58-400	Black Phenolic	Rubber	12

*Approximate capacity **Autoclavable

Replacement Caps for French Square Bottles

t. No. Cap Size		Qty / Case
th Rubber Liner		
20-400	72	144
24-400	72	144
28-400	72	144
33-400	72	144
43-400	72	72
48-400	72	72
58-400	72	72
PE Cone Liner		
20-400	72	144
24-400	72	144
239259 28-400		144
33-400	72	144
	th Rubber Liner 20-400 24-400 28-400 33-400 43-400 58-400 PE Cone Liner 20-400 24-400 28-400	Rubber Liner 20-400 72 24-400 72 28-400 72 33-400 72 43-400 72 48-400 72 58-400 72 58-400 72 20-400 72 24-400 72 28-400 72

Cat. No.	Cap Size	Qty / Pack	Qty / Case
White Polypropy	lene / PTFE Faced Foam	ed Polyethylene Liner	-
239229	20-400	72	144
239233	24-400	72	144
239235	28-400	72	144
239236	33-400	72	144
239238	43-400	72	72
239240	48-400	72	72
239242	58-400	72	72
White Polypropy	lene with Poly-Vinyl Line	r	
239209	24-400	72	144
239211	28-400	72	144
239214	43-400	72	72
239216	48-400	72	72
239218	58-400	72	72

Standard Wide Mouth Bottle, Clear

- Clear, Type III soda-lime glass
- Largest bottles available
- Ideal for general, small to large volume storage
- Available with caps attached or without caps



Cat. No.	Capacity (oz)	Capacity (mL)*	Dia. x H (mm)	Cap Size	Cap Material	Cap Liner	Qty / Case
W216934**	4	125	52 x 84	48-400	Without Cap	_	24
W216924	4	125	52 x 84	48-400	White Polypropylene	Poly-Vinyl	24
W216929	4	125	52 x 84	48-400	White Polypropylene	PTFE Faced Foamed Polyethylene	24
W216935**	8	250	63 x 110	58-400	Without Cap	_	24
W216925	8	250	63 x 110	58-400	White Polypropylene	Poly-Vinyl	24
W216930	8	250	63 x 110	58-400	White Polypropylene	PTFE Faced Foamed Polyethylene	24
W216936**	16	500	79 x 133	63-400	Without Cap	_	24
W216926	16	500	79 x 133	63-400	White Polypropylene	Poly-Vinyl	24
W216931	16	500	79 x 133	63-400	White Polypropylene	PTFE Faced Foamed Polyethylene	24
W217923	32	1000	98 x 174	89-400	Without Cap	_	12
W217922	32	1000	98 x 174	89-400	White Polypropylene	PTFE Faced Foamed Polyethylene	12
W217924	32	1000	98 x 174	89-400	White Polypropylene	Poly-Vinyl	12
W216937**	65	2000	122 x 213	83-400	Without Cap	_	6
W216927	65	2000	122 x 213	83-400	White Polypropylene	Poly-Vinyl	6
W216932	65	2000	122 x 213	83-400	White Polypropylene	PTFE Faced Foamed Polyethylene	6
W216938**	130	4000	157 x 256	89-400	Without Cap	_	4
W216928	130	4000	157 x 256	89-400	White Polypropylene	Poly-Vinyl	4
W216933	130	4000	157 x 256	89-400	White Polypropylene	PTFE Faced Foamed Polyethylene	4

*Approximate capacity **Autoclavable

Replacement Caps for Standard Wide Mouth Bottles

Cat. No.	Cap Size	Qty / Pack	Qty / Case
White Polypro	pylene / PTFE Faced F	oamed Polyethylene Liner	
239240	48-400	72	72
239242	58-400	72	72
239243	63-400	24	48
239246	89-400	24	48

Cat. No.	Cap Size	Qty / Pack	Qty / Case
White Polypro	pylene / Poly-Vinyl Lin	er	
239216	48-400	72	72
239218	58-400	72	72
239222	89-400	24	48

Straight Sided Jar

- Clear or Amber, USP Type III soda-lime glass
- Wide mouth design is great for large solid samples
- Walls allow for complete removal of contents
- Ideal for soil sampling and environmental applications
- Available with caps attached or bulk packs without caps



Cat. No.	Color	Capacity (oz)	Capacity (mL)*	Dia. x H (mm)	Cap Size	Cap Material	Cap Liner Q	ty / Case
W217905	Clear	1	30	44 x 44	43-400	White Polypropylene	PTFE Faced Foamed Polyethylene	48
W217906	Clear	1	30	44 x 44	43-400	White Polypropylene	Poly-Vinyl	48
W216919**	Clear	2	60	55 x 48	53-400	Without Cap	_	144
W216903	Clear	2	60	55 x 48	53-400	White Polypropylene	Poly-Vinyl	24
W216908	Clear	2	60	55 x 48	53-400	White Polypropylene	PTFE Faced Foamed Polyethylene	24
W216914	Clear	2	60	55 x 48	53-400	White Polypropylene	Poly-Vinyl	144
W216920**	Clear	4	125	62 x 73	58-400	Without Cap	_	24
W216904	Clear	4	125	62 x 73	58-400	White Polypropylene	Poly-Vinyl	24
W216909	Clear	4	125	62 x 73	58-400	White Polypropylene	PTFE Faced Foamed Polyethylene	24
W216913**	Clear	4	125	62 x 73	58-400	Black Phenolic	Rubber	24
W217907	Ambei	r 4	125	62 x 73	58-400	White Polypropylene	PTFE Faced Foamed Polyethylene	24
W216921**	Clear	8	250	75 x 94	70-400	Without Cap	_	24
W216905	Clear	8	250	75 x 94	70-400	White Polypropylene	Poly-Vinyl	12
W216910	Clear	8	250	75 x 94	70-400	White Polypropylene	PTFE Faced Foamed Polyethylene	12
W217908	Ambei	r 8	250	75 x 94	70-400	White Polypropylene	PTFE Faced Foamed Polyethylene	12
W216922**	Clear	16	500	91 x 95	89-400	Without Cap	_	12
W216906	Clear	16	500	91 x 95	89-400	White Polypropylene	Poly-Vinyl	12
W216911	Clear	16	500	91 x 95	89-400	White Polypropylene	PTFE Foamed Faced Polyethylene	12
W216923**	Clear	32	1000	95 x 170	89-400	Without Cap	_	12
W216907	Clear	32	1000	95 x 170	89-400	White Polypropylene	Poly-Vinyl	12
W216912	Clear	32	1000	95 x 170	89-400	White Polypropylene	PTFE Foamed Faced Polyethylene	12
*Approximate	- canacit	v **Autoclava	able					

*Approximate capacity **Autoclavable

Replacement Caps for Straight Sided Jars

Cat. No.	Cap Size	Qty / Pack	Qty / Case			
White Polypro	White Polypropylene / PTFE Faced Foamed Polyethylene Liner					
239241	53-400	72	72			
239242	58-400	72	72			
239244	70-400	24	48			
239246	89-400	24	48			

Cat. No.	Cap Size	Qty / Pack	Qty / Case
White Polypro	pylene / Poly-Vinyl Lin	er	
239217	53-400	72	72
239218	58-400	72	72
239220	70-400	24	48
239222	89-400	24	48

Testing Jars

- Made from USP Type III clear soda-lime glass
- Wide mouth ideal for solids
- Pre-attached white polypropylene caps with choice of liner

Cat. No.	Capacity (mL)	Dia x H (mm)	Cap Liner	Qty/Case
W216650	60	45 x 95	Poly-Vinyl	6
W216651	60	45 x 95	PTFE Faced Foamed PE	6

Replacement Caps for Testing Jars

Cat. No.	Cap Size	Qty / Pack	Qty / Case
White Polypro	pylene / Poly-Vinyl Lin	er	
239214	43-400	72	72
White Polypro	pylene / PTFE Faced F	oamed Polyethylene Lir	ner
239238	43-400	72	72

Valumetric[™] Graduated Bottle, Clear

- Clear, USP Type III soda-lime glass
- Easy removal of contents
- Graduated in mL and ounces
- Ideal for general storage
- Available with caps attached or bulk packs without caps



Cat.No. Ca	apacity (oz) Capacity (mL)*	Dia. x H (mm)	Cap Size	Cap Material	Cap Liner	Qty / Case
W216989**	1	30	34 x 68	33-400	Without Cap	_	432
W216966	1	30	34 x 68	33-400	White Polypropylene	Poly-Vinyl	48
W216971	1	30	34 x 68	33-400	White Polypropylene	PTFE Faced Foamed Polyethylene	48
W216976	1	30	34 x 68	33-400	Black Phenolic	PE Cone	48
W216978**	1	30	34 x 68	33-400	Black Phenolic	Rubber	48
W216982	1	30	34 x 68	33-400	White Polypropylene	Poly-Vinyl	432
W216987	1	30	34 x 68	33-400	Black Phenolic	PE Cone	432
W216990**	2	60	43 x 84	38-400	Without Cap	_	288
W216967	2	60	43 x 84	38-400	White Polypropylene	Poly-Vinyl	48
W216972	2	60	43 x 84	38-400	White Polypropylene	PTFE Faced Foamed Polyethylene	48
W216977	2	60	43 x 84	38-400	Black Phenolic	PE Cone	48
W216979**	2	60	43 x 84	38-400	Black Phenolic	Rubber	48
W216983	2	60	43 x 84	38-400	White Polypropylene	Poly-Vinyl	288
W216988	2	60	43 x 84	38-400	Black Phenolic	PE Cone	288
W217970	2	60	43 x 84	38-400	Black Phenolic	Foil	48
W216991**	,	125	52 x 103	48-400	Without Cap		1//
W216991 W216968	4	125	52 x 103	48-400	White Polypropylene	 Poly-Vinyl	144
W216968 W216973	4	125	52 x 103	48-400	21 12	PTFE Faced Foamed Polyethylene	24
W216973 W216980**	4	125	52 x 103	48-400	White Polypropylene Black Phenolic	Rubber	24
W216980 W216984	4	125	52 x 103	48-400			
W216984 W217971	4	125			White Polypropylene	Poly-Vinyl	144
WZ1/9/1	4	125	52 x 103	48-400	Black Phenolic	Foil	24
W216992**	8	250	64 x 129	58-400	Without Cap	_	96
W216969	8	250	64 x 129	58-400	White Polypropylene	Poly-Vinyl	24
W216974	8	250	64 x 129	58-400	White Polypropylene	PTFE Faced Foamed Polyethylene	24
W216981**	8	250	64 x 129	58-400	Black Phenolic	Rubber	24 96
W216985	8	250	64 x 129	58-400	White Polypropylene	Poly-Vinyl	96
W217972	8	250	64 x 129	58-400	Black Phenolic	Foil	24
W216993**	16	500	78 x 147	70-400	Without Cap	_	48
W216970	16	500	78 x 147	70-400	White Polypropylene	Poly-Vinyl	24
W216975	16	500	78 x 147	70-400	White Polypropylene	PTFE Faced Foamed Polyethylene	24
W216986	16	500	78 x 147	70-400	White Polypropylene	Poly-Vinyl	48
W217973**	16	500	78 x 147	70-400	Black Phenolic	Rubber	24 24 48 24

*Approximate capacity **Autoclavable

Replacement Caps for Valumetric[™] Graduated Bottles

Cat. No.	Cap Size	Qty/Pack	Qty/Case
Black Phenolic /	PE Cone Liner		
239260	33-400	72	144
W240541	38-400	48	576
Black Phenolic /	Rubber Liner		
W239302	33-400	144	144
W239303	38-400	72	72
W239306	48-400	72	72

72

58-400

W239308

Cat. No.	Cap Size	Qty/Pack	Qty/Case
White Polyprop	ylene / PTFE Faced Foa	med Polyethylene Line	r
239236	33-400	72	144
239237	38-400	72	72
239240	48-400	72	72
239242	58-400	72	72
239244	70-400	24	48
White Polyprop	ylene / Poly-Vinyl Liner		
239213	38-400	72	72
239216	48-400	72	72
239218	58-400	72	72
239220 70-400		24	48

72

Wide Mouth Packer, Amber

- Amber, USP Type III soda-lime glass
- Ideal for storage of light sensitive samples or dry powders
- Easy removal of contents



Cat. No. C	apacity (oz)	Capacity (mL)*	Dia. x H (mm)	Cap Size	Cap Material	Cap Liner	Qty / Case
W216960**	1	30	37 x 65	28-400	Without Cap	_	432
W216939	1	30	37 x 65	28-400	White Polypropylene	Poly-Vinyl	24
W216945	1	30	37 x 65	28-400	White Polypropylene	PTFE Faced Foamed Polyethylene	24
W216951	1	30	37 x 65	28-400	Black Phenolic	PE Cone	24
W216954	1	30	37 x 65	28-400	White Polypropylene	Poly-Vinyl	432
W216961**	2	60	44 x 75	33-400	Without Cap	_	216
W216940	2	60	44 x 75	33-400	White Polypropylene	Poly-Vinyl	24
W216946	2	60	44 x 75	33-400	White Polypropylene	PTFE Faced Foamed Polyethylene	24
W216952	2	60	44 x 75	33-400	Black Phenolic	PE Cone	24
W216955	2	60	44 x 75	33-400	White Polypropylene	Poly-Vinyl	216
W216962**	4	125	54 x 95	38-400	Without Cap	_	180
W216941	4	125	54 x 95	38-400	White Polypropylene	Poly-Vinyl	24
W216947	4	125	54 x 95	38-400	White Polypropylene	PTFE Faced Foamed Polyethylene	24
W216953	4	125	54 x 95	38-400	Black Phenolic	PE Cone	24
W216956	4	125	54 x 95	38-400	White Polypropylene	Poly-Vinyl	180
W216963**	8	250	66 x 119	45-400	Without Cap	_	84
W216942	8	250	66 x 119	45-400	White Polypropylene	Poly-Vinyl	24
W216948	8	250	66 x 119	45-400	White Polypropylene	PTFE Faced Foamed Polyethylene	24
W216957	8	250	66 x 119	45-400	White Polypropylene	Poly-Vinyl	84
W216964**	16	500	80 x 146	53-400	Without Cap		60
W216943	16	500	80 x 146	53-400	White Polypropylene	 Poly-Vinyl	12
W216943 W216949	16	500	80 x 146	53-400	White Polypropylene	PTFE Faced Foamed Polyethylene	12
W216958	16	500	80 x 146	53-400	White Polypropylene	Poly-Vinyl	60
<u>vv210730</u>	10	500	00 x 140	55-400	white Potypropytene	r oty-villyt	00
W216965**	32	1000	99 x 178	53-400	Without Cap	_	36
W216944	32	1000	99 x 178	53-400	White Polypropylene	Poly-Vinyl	12
W216950	32	1000	99 x 178	53-400	White Polypropylene	PTFE Faced Foamed Polyethylene	12
W216959	32	1000	99 x 178	53-400	White Polypropylene	Poly-Vinyl	36
W217931	42	1250	108 x 192	70-400	White Polypropylene	PTFE Faced Foamed Polyethylene	6
W217932	85	2500	142 x 241	70-400	White Polypropylene	PTFE Faced Foamed Polyethylene	12
*Annrovimate	o o o o o o o i tu	**Autoclavable	2				

*Approximate capacity **Autoclavable

Replacement Caps for Wide Mouth Packers

Cat. No.	Cap Size	Qty / Pack	Qty / Case
Black Phenolic	: / PE Cone Liner		
239259	28-400	72	144
239260	33-400	72	144
W240541	38-400	48	576

White Polypropylene / PTFE Faced Foamed Polyethylene Liner

239235	28-400	72	144
239236	33-400	72	144
239237	38-400	72	72
239239	45-400	72	72
239241	53-400	72	72
239244	70-400	24	48

Cat. No.	Cap Size	Qty / Pack	Qty / Case
White Polypro	pylene / Poly-Vinyl Line	r	
239211	28-400	72	144
239213	38-400	72	72
239217	53-400	72	72

Media Lab Bottle, Graduated

- Clear borosilicate glass bottle with graduations and marking patch
- Amber borosilicate glass bottle in 125mL size only
- Pre-attached black phenolic screw caps with choice of three liners
- Hand grips on 1 Liter bottle provide easy handling



Cat No.	Color	Capacity (mL)	Cap On*	Cap Off*	Cap Size	Cap Material/Cap Liner	Qty/Case
219435	Clear	125	55 X 123	55 X 119	33-430	Without Cap	48
219845	Amber	125	55 X 123	55 X 119	33-430	Without Cap	48
219715	Clear	125	55 X 123	55 X 119	33-430	Polyethylene (LDPE) Lined Phenolic Cap	48
219855	Amber	125	55 X 123	55 X 119	33-430	Polyethylene (LDPE) Lined Phenolic Cap	48
219755**	Clear	125	55 X 123	55 X 119	33-430	Rubber Lined Phenolic Cap	48
219865**	Amber	125	55 X 123	55 X 119	33-430	Rubber Lined Phenolic Cap	48
219815**	Clear	125	55 X 123	55 X 119	33-430	PTFE Rubber Lined Phenolic Cap	48
219875**	Amber	125	55 X 123	55 x 119	33-430	PTFE Rubber Lined Phenolic Cap	48
219437**	Clear	250	67 X 152	67 X 148	33-430	Without Cap	48
219717	Clear	250	67 X 152	67 X 148	33-430	Polyethylene (LDPE) Lined Phenolic Cap	48
219757**	Clear	250	67 X 152	67 X 148	33-430	Rubber Lined Phenolic Cap	48
219817**	Clear	250	67 X 152	67 X 148	33-430	PTFE Rubber Lined Phenolic Cap	48
219439**	Clear	500	88 X 192	88 x 188	33-430	Without Cap	24
219719	Clear	500	88 X 192	88 x 188	33-430	Polyethylene (LDPE) Lined Phenolic Cap	24
219759**	Clear	500	88 X 192	88 x 188	33-430	Rubber Lined Phenolic Cap	24
219819**	Clear	500	88 X 192	88 x 188	33-430	PTFE Rubber Lined Phenolic Cap	24
W219440**	Clear	1000	103 X 235	103 X 231	38-430	Without Cap	12
219720	Clear	1000	103 X 235	103 X 231	38-430	Polyethylene (LDPE) Lined Phenolic Cap	24
219760**	Clear	1000	103 X 235	103 X 231	38-430	Rubber Lined Phenolic Cap	24
219820**	Clear	1000	103 X 235	103 X 231	38-430	PTFE Rubber Lined Phenolic Cap	24
* Dia v U (m	m) ** Autor	lavable					

* Dia x H (mm) **Autoclavable

Media Lab Bottle, Non-Graduated

- Clear borosilicate glass bottle without graduations
- Amber borosilicate glass bottle in 125mL size only
- Pre-attached black phenolic screw caps with choice of liner
- Hand grips on 1 Liter bottle provide easy handling



Cat No.	Color	Capacity (mL)	Cap On*	Cap Off*	Cap Size	Cap Material/Cap Liner	Qty/Case
219415**	Clear	125	55 X 123	55 X 119	33-430	Without Cap	48
219885**	Amber	125	55 X 123	55 X 119	33-430	Without Cap	48
219495	Clear	125	55 X 123	55 X 119	33-430	Polyethylene (LDPE) Lined Phenolic Cap	48
219575**	Clear	125	55 X 123	55 X 119	33-430	Rubber Lined Phenolic Cap	48
219417**	Clear	250	67 X 152	67 X 148	33-430	Without Cap	48
219497	Clear	250	67 X 152	67 X 148	33-430	Polyethylene (LDPE) Lined Phenolic Cap	48
219577**	Clear	250	67 X 152	67 X 148	33-430	Rubber Lined Phenolic Cap	48
219419**	Clear	500	88 X 192	88 x 188	33-430	Without Cap	24
219499	Clear	500	88 X 192	88 x 188	33-430	Polyethylene (LDPE) Lined Phenolic Cap	24
219579**	Clear	500	88 X 192	88 x 188	33-430	Rubber Lined Phenolic Cap	24
W219420**	Clear	1000	103 X 235	103 X 231	38-430	Without Cap	12
W219500	Clear	1000	103 X 235	103 X 231	38-430	Polyethylene (LDPE) Lined Phenolic Cap	12
W219580**	Clear	1000	103 X 235	103 X 231	38-430	Rubber Lined Phenolic Cap	12
* Dia v H (m	m) **Autor	lavahle					

* Dia x H (mm) **Autoclavable

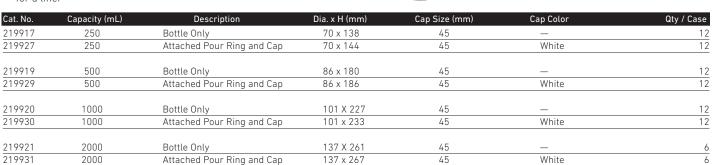
Replacement Black Phenolic Screw Caps for Media Bottles

Cat. No.	Cap Size	Qty / Case
With Polyethylene (L	DPE) Liner	
240080	33-430	200
240081	38-430	200
With Rubber Liner (A	utoclavable)	
240280	33-430	200
240281	38-430	200

Cat. No.	Cap Size	Qty / Case
With PTFE Faced Ru	bber Liner (Autoclavable)	
240480	33-430	100
240481	38-430	100
Open Top Cap With 0	Gray Chlorobutyl / 50 Septa and Fla	nge (Autoclavable)
240680	33-430	100
240683	33-430	1000

Media Bottle, Lab 45[™] Graduated Bottles

- Borosilicate glass helps prevent pH changes
- 45mm screw thread, wide mouth finish
- Graduated with writing patch
- Special pour lip facilitates easy pouring
- Bottles, caps and pour rings are autoclavable
- Manufactured from USP Type I borosilicate glass
- Cap has a built-in wedge shaped sealing ring, eliminating the need for a liner



Accessories, Lab 45[™] Media Bottles

- 45mm screw caps with or without sealing ring
- For high temperature applications, use the PBT (polybutylene terephthalate) screw caps and the ETFE (ethylene tetrafluoroethylene) pour lips which can withstand temperatures up to 200°C up to 2 hours
- Autoclavable

Cat. No.	Description	Size (mm)	Qty/Case
W240726-05	Pink Polypropylene Cap with Sealing	45	12
240726	White Polypropylene Cap with Sealing Ring	45	12
240726-03	Red Polypropylene Cap with Sealing Ring	45	12
240726-04	Blue Polypropylene Cap with Sealing Ring	45	12
240736	White Polypropylene Cap without Sealing Ring	45	12
240740	White Polypropylene Cap with PTFE Faced Silicone Liner	45	12
240746	White Polypropylene Cap with Open Top	45	12
240750	Red PBT Cap with PTFE Faced Silicone Liner	45	10
240756	Natural Polypropylene Pour Rings	45	12
240760	Red ETFE Pour Rings	45	10

Tablet Square Bottles

Made from USP Type III soda-lime glass



Wide mouth ideal for solids
Pre-attached white polypropylene caps with PE Cone liner

Cat. No.	Capacity (oz)	Capacity (mL)	Dia. x H (mm)	Cap Size (mm)	Cap Liner	Qty / Case
W218800	1	30	33 x 63	33-400	PE Cone	288
W218801	2	60	41 x 87	33-400	PE Cone	144

Reagent Bottle, Narrow Mouth

- Borosilicate glass bottle and stopper
- Features no-drip pour lip
- Octagon-shaped round glass stopper fits securely to prevent contamination
- Narrow mouth ideal for liquids
- Use amber bottles to protect light-sensitive samples during storage
- Autoclavable

Cat. No.	Color	Capacity (mL)	Dia. x H (mm)	Stopper Size	Qty / Case
W215235	Clear	100	53 x 115	14/23	6
W215255	Amber	100	53 x 115	14/23	6
215237	Clear	250	72 x 145	19/26	10
215257	Amber	250	72 x 145	19/26	10
215239	Clear	500	88 x 175	24/29	10
215259	Amber	500	88 x 175	24/29	10
215240	Clear	1000	110 x 215	29/32	10
215241	Clear	2000	135 x 265	29/35	6
215243	Clear	5000	175 x 320	45/40	1

Reagent Bottle, Wide Mouth

- Borosilicate glass bottle and stopper
- Features no-drip pour lip
- Ground glass stopper fits securely to prevent contamination
- $\blacksquare~$ Wide mouth ideal for solids and viscous liquids
- Easy to clean
- Autoclavable

Cat. No.	Capacity (mL)	Dia. x H (mm)	Stopper Size	Qty / Case
W216015	100	54 x 110	29/22	6
216017	250	72 x 140	34/35	10
216019	500	89 x 175	45/40	10
216020	1000	109 x 215	60/46	10
216021	2000	135 x 260	60/46	6

Large Bottles with Jug Handle

- Clear or Amber, USP Type III soda-lime glass
- Bottles have jug handle

Cat. No.	Color	Capacity (oz)	Capacity (mL)*	Dia x H (mm)	Cap Size	Cap Material	Cap Liner Qty/0	Case
W220994	Clear	64	2000	126 x 270	38-400	White Polypropylene	PTFE Faced Foamed Polyethylene	6
W220991	Clear	64	2000	126 x 270	38-400	Black Phenolic	PE Cone Cone	6
W220910	Amber	80	2365	141 x 315	38-430	Black Phenolic	PTFE Faced Foamed Polyethylene	6
W220990	Clear	128	3840	169 x 295	38-400	White Polypropylene	Poly-Vinyl	4
W220992	Clear	128	3840	169 x 295	38-400	Black Phenolic	PE Cone Cone	4
W220993**	Clear	128	3840	169 x 295	38-400	Black Phenolic	Rubber	4
W220995	Clear	128	3840	169 x 295	38-400	White Polypropylene	PTFE Faced Foamed Polyethylene	4
W220980	Amber	128	3840	161 x 346	38-430	Black Phenolic	PTFE Faced Foamed Polyethylene	6
W220981	Amber	128	3840	161 x 346	38-430	Black Phenolic	PE Cone Cone	6
W220982**	Amber	128	3840	161 x 346	38-430	Black Phenolic	Rubber	6
W220983	Amber	128	3840	161 x 346	38-430	Black Phenolic	Poly-Vinyl	6

*Approximate capacity**Autoclavable



Reagent Bottle, Screw Cap

- Manufactured from USP Type I borosilicate glass
- Features no-drip pour lip
- Pre-attached polypropylene screw cap with PTFE liner
- Large writing patch
- Autoclavable

Cat. No.	Size (mL)	Dia. x H (mm)	Cap Size	Qty / Case
220163	125	55 x 120	33-430	6
220223	250	67 x 150	33-430	6
220283	500	88 x 190	33-430	6



Safety Coated Bottle

- Plastisol coating for safety
- Made from clear or amber soda-lime glass that conforms to USP Type III requirements
- Available with or without caps
- 4, 8, 16 and 32oz Boston Round style
- 80oz and 4L with jug handle





Cat No.	Color	Approx Size (oz)	Cap On***	Cap Off***	Cap Size	Cap Material/Cap Liner Qty	//Cas
W217950	Amber	4	52 x 117	52 x 114	22-400	Poly-Vinyl Lined White Polypropylene Cap	2
W217953	Amber	4	52 x 117	52 x 114	22-400	PE Cone LDPE Black Phenolic Cap	2
W217956	Amber	4	52 x 117	52 x 114	22-400	PTFE Faced Foamed PE White Polypropylene Cap	2
0070/**	Class	0	//1/0	(/ 100	24 400		4
220724**	Clear	8	64 x 142	64 x 139	24-400	Without Cap	4
20924**	Amber	8	64 x 142	64 x 139	24-400	Without Cap	1
V217852	Clear	8	64 x 142	64 x 139	24-400	Poly-Vinyl Lined White Polypropylene Cap	1
V217854	Clear	8	64 x 142	64 x 139	24-400	PTFE Faced Foamed PE White Polypropylene Cap	1
V217954	Amber	8	64 x 142	64 x 139	24-400	PE Cone LDPE Black Phenolic Cap	
V217957	Amber	8	64 x 142	64 x 139	24-400	PTFE Faced Foamed PE White Polypropylene Cap	1
20725**	Clear	16	78 x 174	78 x 171	28-400	Without Cap	2
20925**	Amber	16	78 x 174	78 x 171	28-400	Without Cap	2
V217851	Clear	16	78 x 174	78 x 171	28-400	PE Cone LDPE Black Phenolic Cap	1
/217951	Amber	16	78 x 174	78 x 171	28-400	Poly-Vinyl Lined White Polypropylene Cap	1
/217958	Amber	16	78 x 174	78 x 171	28-400	PTFE Faced Foamed PE White Polypropylene Cap	1
20755	Clear	16	78 x 174	78 x 171	28-400	PE Cone LDPE Black Phenolic Cap	2
20955	Amber	16	78 x 174	78 x 171	28-400	PE Cone LDPE Black Phenolic Cap	2
/217855	Clear	16	78 x 174	78 x 171	28-400	PTFE Faced Foamed PE White Polypropylene Cap	
/217955	Amber	16	78 x 174	78 x 171	28-400	PE Cone LDPE Black Phenolic Cap	
20745	Clear	16	78 x 174	78 x 171	28-400	Polyethylene LDPE lined Black Phenolic Cap	2
20945	Amber	16	78 x 174	78 x 171	28-400	Polyethylene LDPE lined Black Phenolic Cap	
20775**	Clear	16	78 x 174	78 x 171	28-400	PTFE Rubber Lined Black Phenolic Cap	
20975**	Amber	16	78 x 174	78 x 171	28-400	PTFE Rubber Lined Black Phenolic Cap	2
20735	Clear	16	78 x 174	78 x 171	28-400	Aluminum Foil Lined Black Phenolic Cap	
20935	Amber	16	78 x 174	78 x 171	28-400	Aluminum Foil Lined Black Phenolic Cap	2
0070/**	<u></u>	20	00 010	00 000	22 (22		1
20726**	Clear	32	98 x 212	98 x 209	33-400	Without Cap	1
V217850**	Clear	32	98 x 212	98 x 209	33-400	Without Cap	3
20926**	Amber	32	98 x 212	98 x 209	33-400	Without Cap	
V217853	Clear	32	98 x 212	98 x 209	33-400	Poly-Vinyl Lined White Polypropylene Cap	
V217952	Amber	32	98 x 212	98 x 209	33-400	Poly-Vinyl Lined White Polypropylene Cap	
/217959	Amber	32	98 x 212	98 x 209	33-400	PTFE Faced Foamed PE White Polypropylene Cap	
20756	Clear	32	98 x 212	98 x 209	33-400	PE Cone LDPE Black Phenolic Cap	
20956	Amber	32	98 x 212	98 x 209	33-400	PE Cone LDPE Black Phenolic Cap	
20746	Clear	32	98 x 212	98 x 209	33-400	Polyethylene LDPE lined Black Phenolic Cap	
20946	Amber	32	98 x 212	98 x 209	33-400	Polyethylene LDPE lined Black Phenolic Cap	
20776**	Clear	32	98 x 212	98 x 209	33-400	PTFE Rubber Lined Black Phenolic Cap	
20976**	Amber	32	98 x 212	98 x 209	33-400	PTFE Rubber Lined Black Phenolic Cap	
/217856	Clear	32	98 x 212	98 x 209	33-400	PTFE Faced Foamed PE White Polypropylene Cap	
20736	Clear	32	98 x 212	98 x 209	33-400	Aluminum Foil Lined Black Phenolic Cap	1
20936	Amber	32	98 x 212	98 x 209	33-400	Aluminum Foil Lined Black Phenolic Cap	1
20728**	Clear	80*	135 x 295	135 x 291	38-439	Without Cap	
20738	Clear	80*	135 x 295	135 x 291	38-439	Aluminum Foil Lined Black Phenolic Cap	
	0.001			100 / 2/1	00 -07		
V220930**	Amber	4L*	158 x 343	158 x 340	38-439	Without Cap	
V220950	Amber	4L*	158 x 343	158 x 340	38-439	Polyethylene LDPE lined Black Phenolic Cap	
	A see le le se	4L*	158 x 343	158 x 340	38-439	PTFE Rubber Lined Black Phenolic Cap	
V220985**	Amber	4L	100 × 040	130 X 340	50-457	The Rubber Ellied Black Thenolic Cap	

Safety Coated Jar

- Plastisol coating for safety
- Made from clear or amber soda-lime glass that conforms to USP Type III requirements
- Wide mouth for use with solid samples
- Available with or without caps

Cat No.	Color	Approx Size (oz)	Cap On*	Cap Off*	Cap Size	Cap Material/Cap Liner C	Qty/Case
216637**	Clear	8	77 x 94	77 x 91	70-400	Without Cap	12
216627	Clear	8	77 x 94	77 x 91	70-400	With Poly-Vinyl Lined Black Phenolic Cap	12
W217925	Clear	8	77 x 94	77 x 91	70-400	PTFE Faced Foamed PE White Polypropylene Cap	p 12
W217960	Amber	8	69 x 125	69 x 122	45-400	PTFE Faced Foamed PE White Polypropylene Cap	p 24
W217963	Amber	8	69 x 125	69 x 122	45-400	Poly-Vinyl Lined White Polypropylene Cap	24
216639**	Clear	16	80 x 151	80 x 148	70-400	Without Cap	12
216629	Clear	16	80 x 151	80 x 148	70-400	With Poly-Vinyl Lined Black Phenolic Cap	12
W217926	Clear	16	80 x 151	80 x 148	70-400	PTFE Faced Foamed PE White Polypropylene Cap	p 12
W217928	Clear	16	80 x 151	80 x 148	70-400	Poly-Vinyl Lined White Polypropylene Cap	12
W217961	Amber	16	85 x 152	85 x 149	53-400	PTFE Faced Foamed PE White Polypropylene Cap	p 12
W217964	Amber	16	85 x 152	85 x 149	53-400	Poly-Vinyl Lined White Polypropylene Cap	12
W216641**	Clear	32	100 x 175	100 x 172	89-400	Without Cap	12
W216631	Clear	32	100 x 175	100 x 172	89-400	With Poly-Vinyl Lined Black Phenolic Cap	12
W217921	Clear	32	100 x 175	100 x 172	89-400	Poly-Vinyl Lined White Polypropylene Cap	12
W217927	Clear	32	100 x 175	100 x 172	89-400	PTFE Faced Foamed PE White Polypropylene Cap	p 12
W217962	Amber	32	103 x 183	103 x 180	53-400	PTFE Faced Foamed PE White Polypropylene Cap	p 12
W217965	Amber	32	103 x 183	103 x 180	53-400	Poly-Vinyl Lined White Polypropylene Cap	12
* D: 11/	\ ++ + · ·	1 11					

* Dia x H (mm) **Autoclavable

Safety Coated Lab 45[™] Media / Reagent Bottle

- Plastisol coating for safety
- Made from clear borosilicate glass
- 45mm white polypropylene screw cap attached
- Pour ring eliminates drips
- Autoclavable
- Color coded caps available separately

Cat. No.	Size (mL)	Approx Dia x H (mm)	Cap Size (mm)	Qty/Case
W219937	250	70 x 144	45	12
219939	500	86 x 186	45	12
219940	1000	101 x 233	45	12

Screw Caps

Cat. No.	Description	Size (mm)	Qty/Case
240726	White PP, w/ Wedge-Shaped Inner Sealing Ring	45	12
240726-03	Red PP, w/ Wedge-Shaped Inner Sealing Ring	45	12
240726-04	Blue PP, w/ Wedge-Shaped Inner Sealing Ring	45	12
W240726-05	Pink PP, w/ Wedge-Shaped Inner Sealing Ring	45	12

Safety Coated Media / Lab Bottle

- Plastisol coating for safety
- USP Type I clear borosilicate glass
- Provided with graduations and writing patch
- 33-430 screw cap can be purchased separately
- Autoclavable

Cat. No.	Size (mL)	Approx Dia x H (mm)	Cap Size	Qty/Case
219455	125	55 x 119	33-430	48
219457	250	67 x 148	33-430	48

Screw Caps, Black Phenolic

Cat. No.	Cap Size	Liner Qt	y/Case
240280	33-430	14B White Rubber Liner	200
240080	33-430	Polyethylene (LDPE) Liner*	200
240480	33-430	PTFE Faced (14B) Styrene-Butadiene	e 100

* Not autoclavable



- Plastisol coating for safety
- Clear borosilicate glass with writing patch
- 33-430 screw cap attached
- Polypropylene cap with PTFE liner
- 125 and 250mL size
- Autoclavable

Cat. No.	Size (mL)	Approx Dia x H (mm)	Cap Size	Qty/Case
221014	125	58 x 122	33-430	6
221017	250	69 x 151	33-430	6

Safety Coated Solution Bottle

- Plastisol coating for safety
- Made from low extractable borosilicate glass
- Serum finish takes rubber stopper closure

Cat. No.	Size	Approx Dia x H (mm)	Stopper Size	Qty/Case
221029	5 gallon	294 x 502	12	1

Safety Coated Reservoir, High Capacity

- Ideal as HPLC mobile phase or filtration reservoir
- Safety coated glass bottles provide an added measure of safety
- UV protectant coating
- Manufactured from WHEATON 33 low extractable borosilicate glass that conforms to USP Type I and ASTM E 438 Type I, Class A requirements
- Supplied white polypropylene screw cap has a built-in wedge-shaped sealing ring, eliminating the need for a liner
- Autoclavable

Cat. No.	Size (mL)	Cap Size (mm)	Dia x H (mm)	Qty/Case
264710	2000	45	138 x 246	1
264711	5000	45	186 x 318	1







Screw Neck Diagnostic Bottle

- Alternative to serum bottles and vials
- Can be used for lyophilization
- Fits with I-Loc™ closure or screw cap with thin flange stopper
- Superior chemical resistance
- Manufactured from WHEATON 400 borosilicate glass that conforms to USP Type I requirements
- Autoclavable

25

Cat No.	Color	Capacity (mL)	Dia. x H (mm)	Cap Size	Qty / Case
219371	Amber	10	25 x 61	20-400	480

I-Loc[™] Closure

For use with Screw Neck Diagnostic **Bottles**



- the convenience of a screw cap Polypropylene screw cap with gray bromobutyl / 50 stopper
- Autoclavable

Cat. No.	Color	Cap Size	Qty / Case
240676-01	Black	20-400	100
240676-02	White	20-400	100
240676-03	Red	20-400	100
240676-04	Blue	20-400	100
240676-05	Yellow	20-400	100

Screw Caps for Screw Neck Diagnostic Bottles





- Polypropylene screw caps in 5 colors
- Use with 224100-203 or W224100-190 thin flange stopper
- Autoclavable

Cat. No.	Cap Size	Cap Style	Color	Autoclavable	Qty / Case
240706-01	20-400	Solid Top	Black	Yes	300
240706-02	20-400	Solid Top	White	Yes	300
240706-04	20-400	Solid Top	Blue	Yes	300
240706-05	20-400	Solid Top	Yellow	Yes	300
240716-01	20-400	Open-Top	Black	Yes	300
240716-02	20-400	Open-Top	White	Yes	300
240716-03	20-400	Open-Top	Red	Yes	300
240716-04	20-400	Open-Top	Blue	Yes	300
240716-05	20-400	Open-Top	Yellow	Yes	300

Stopper, Thin Flange

- Use with screw caps for Screw . Neck Diagnostic Bottles
- Autoclavable

Ca 22 W

at. No.	Description	Qty / Case
24100-203	20mm 3-Leg Lyophilization Gray Chlorobutyl / 55	300
/224100-190	20mm Thin Flange Snap-On Gray Chlorobutyl / 49	7 300

Serum Bottle, PVC Dropper Tip

- Create a dropper bottle using a serum bottle with 20mm OD finish
- Dropper tip is made from PVC with PE cap
- Dispenses 40µL drop using distilled water
- Economical way to convert a glass serum bottle to a dropping bottle

Cat. No.	Description	Dia. x H (mm)	Qty / Case
224080	PVC Dropper Tip	23 x 44	100



- Ideal for long and short term sample storage, lyophilization and vaccine / injectable drug containers
- Fits most lyophilization applications
- Borosilicate glass conforms to USP Type I requirements
- Clear bottles manufactured from WHEATON 400 borosilicate molded glass that conforms to USP Type I requirements
- Amber bottles manufactured from WHEATON 500 borosilicate glass that conforms to USP Type I requirements
- Shrink-wrapped partitioned modules reduce breakage •



Cat. No.	Color	Size (mL)	Mouth ID x OD (mm)*	Dia. x H (mm)	Fits Rack	Qty / Case
W223712	Clear	2	7 x 13	15.6 x 36	868810	288
223738	Clear	5	13 x 20	23 x 47	868805	288
223760	Amber	5	13 x 20	23 x 47	868805	288
223739	Clear	10	13 x 20	25 x 54	868806	288
223761	Amber	10	13 x 20	25 x 54	868806	288
223742	Clear	20	13 x 20	32 x 58	_	288
223762	Amber	20	13 x 20	32 x 58	_	288
223743	Clear	30	13 x 20	37 x 63	_	288
223763	Amber	30	13 x 20	37 x 63	_	288
223745	Clear	50	13 x 20	43 x 73	_	288
223764	Amber	50	13 x 20	43 x 73	_	288
223746	Clear	60	13 x 20	41 x 91	_	144
223747	Clear	100	13 x 20	52 x 95	_	144
223766	Amber	100	13 x 20	52 x 95	_	144
223748	Clear	125	13 x 20	54 x 107	_	144

*Note: Select aluminum seal and stopper size by using the mouth OD dimension of the bottle or vial

Serum Tubing Vial

- Clear vials are manufactured from low extractable borosilicate glass that conforms to USP Type I and ASTM E 438 Type I, Class A requirements
- The amber vials are manufactured from low extractable borosilicate glass that conforms to USP Type I requirements
- Special design adds strength for freeze-drying applications
- Shrink-wrapped modules reduce particulate contamination



Cat. No.	Color	Size (mL)	Mouth ID x OD (mm)	Dia. x H (mm)	Fits Rack	Qty / Case
223683	Clear	2	7 x 13	15 x 32	868804	144
223693	Amber	2	7 x 13	15 x 32	868804	144
223684	Clear	3	7 x 13	17 x 38	868810	144
223685	Clear	5	13 x 20	22 x 40	868805	144
223695	Amber	5	13 x 20	22 x 40	868805	144
223686	Clear	10	13 x 20	24 x 50	_	144
223696	Amber	10	13 x 20	24 x 50	_	144
223687	Clear	20	13 x 20	30.5 x 58	-	120

Serum Bottle, Graduated

- Raised graduations indicate approximate capacities in milliliters
- Accepts standard stoppers and seals
- Manufactured from WHEATON 400 borosilicate glass that conforms to USP Type I requirements



Cat. No.	Size (mL)	Mouth ID x OD (mm)	Dia. x H (mm)	Qty / Case
223950	250	15 x 30	60 x 158	35
223952	500	15 x 30	75 x 190	24

Snap Cap Sample Bottle

- Pre-attached low density polyethylene snap caps
- Ideal for collecting, storing, and exhibiting samples in the lab or field
- Packaged in corrugated trays with partitions
- Manufactured from WHEATON 800 soda-lime clear glass that conforms to USP Type III requirements

Cat. No.	Size (mL)	Dia. x H (mm)	Cap Size (mm)	Qty / Case
225532	4	23 x 27	22	144
225534	8	22 x 39	22	144
225535	12	22 x 51	22	144
225536	16	30 x 40	30	144
225538	24	30 x 52	30	144
225543	30	37 x 50	34	72
225544	60	45 x 60	45	72
225546	120	50 x 95	45	72



Replacement Snap Caps

Cat. No.	Cap Size (mm)	Qty / Case
242612	22	200
242615	30	200
242616	34	200
242619	45	200

Tamper Evident Safety Cap





- For use with Uni-Dose[®] Bottles and Vials
- Caps have Pulp / PVDC / PE Liner

Cat. No.	Description Fo	r Mouth OD (mm)	Qty / Case
W224198	Cap for Uni-Dose® Bottle and Via	al 28.5	2500
W224199	Cap with "For Oral Use" Imprint	28.5	5000
224316	Crimper	28.5	1

Uni-Dose[®] Bottle & Vial



- Available in amber glass or amber PET (Polyethylene Terephthalate)
- Mouth OD 28.5mm
- Use with WHEATON tamper evident safety cap
- Large labeling surface for easy product identification
- Manufactured from WHEATON 900 soda-lime amber glass that conforms to USP Type III requirements
- Alternative to glass and cost less to ship
- Use the 224316 Crimper to secure the tamper-evident safety caps (Cat. No. W224198 or W224199) to the bottle or vial

Cat. No.	Size (mL)	Dia. x H (mm)	Trays/Case	Qty / Case			
Amber Gl	ass Bottle						
226732	15	32 x 42	5	500			
226733	30	36 x 58	5	500			
Amber PET Vial							
226773	30	34 x 55	—	300			



An Alternative to Glass

Plastic Bottles

Plastic containers have been developed for a variety of applications across many different industries over the years. There are many different types of polymers used in the creation of these containers to help fill the demands for the various applications. Polymers offer a variety of properties, each having different levels of importance with different users depending on the application. Some users may have flexibility within their product formula or filling process and therefore focus on economical containers while others may need containers that are stronger, autoclavable, transparent, sterilized, etc., therefore requiring more specifications. DWK Life Sciences can help with polymer selection through comprehension of the customer's product, goals, and adaptability. Several questions should be posed to gather this understanding.

Some examples include:

What is the container size and physical design: Narrow mouth vs. wide mouth, tall vs. short, etc.?

Must the package be transparent, translucent, opaque or colored for either marketing or light protection?

Are there specific shipment and storage conditions such as refrigeration, freezing, exclusion of light, etc.?

Are there governmental regulations pertaining to the product?

How is the product going to be dispensed by the user?


Have any tests been run in plastic? Was it unsuccessful and why? What type of plastics?

Many things govern polymer suitability for package use. These include:

- Permeation / Barrier
- Sorption Characteristics
- Chemical Resistance
- Stress Crack Resistance
- Rigidity / Flexibili
- Impact Resistance
- Sterilizability
- Recyclability
- Temperature Resistance

Bottles, Plastic

>	Diagnostic	33
>	Dispensing	
>	Dropping	
>	General Purpose	
>	Leak Resistant	29
>	Media	33
>	PETG Media	34
>	Resin Identification Codes	34
>	Serum	33
>	Spray	



Plastic Bottles

Leak Resistant Bottle

29

- High or low density polyethylene (HDPE/LDPE), or polypropylene (PP)
- Amber or natural color
- Available in narrow or wide mouth

Superior double seal closure for leak resistanceNo-drip pour lip for safe and clean pouring



- Polypropylene cap attached
- See page 47 for colored screw caps

Cat. No.	Size (oz)*	Size (mL)	Material	Color	Mouth Opening	Dia. x H (mm)	Cap Size	Qty / Pack	Qty / Case
209041	.1	4	HDPE	Natural	Narrow	16 x 38	13-425	12	72
09121	.1	4	HDPE	Amber	Narrow	16 x 38	13-425	12	72
209161	.1	4	PP**	Natural	Narrow	16 x 38	13-425	12	72
208923	.3	8	LDPE	Natural	Narrow	25 x 43	20-410	12	72
09043	.3	8	HDPE	Natural	Narrow	25 x 43	20-410	12	72
09123	.3	8	HDPE	Amber	Narrow	25 x 43	20-410	12	72
209163	.3	8	PP**	Natural	Narrow	25 x 43	20-410	12	72
208924	.5	15	LDPE	Natural	Narrow	25 x 56	20-410	12	72
209044	.5	15	HDPE	Natural	Narrow	25 x 56	20-410	12	72
209124	.5	15	HDPE	Amber	Narrow	25 x 56	20-410	12	72
09164	.5	15	PP**	Natural	Narrow	25 x 56	20-410	12	72
208925	1	30	LDPE	Natural	Narrow	32 x 69	20-410	12	72
09045	1	30	HDPE	Natural	Narrow	32 x 69	20-410	12	72
09125	1	30	HDPE	Amber	Narrow	32 x 69	20-410	12	72
209165	1	30	PP**	Natural	Narrow	32 x 69	20-410	12	72
209425	1	30	LDPE	Natural	Wide	33 x 69	28-410	12	72
09545	1	30	HDPE	Natural	Wide	33 x 69	28-410	12	72
209625	1	30	HDPE	Amber	Wide	33 x 69	28-410	12	72
209665	1	30	PP**	Natural	Wide	33 x 69	28-410	12	72
08926	2	60	LDPE	Natural	Narrow	39 x 84	20-410	12	72
209046	2	60	HDPE	Natural	Narrow	39 x 84	20-410	12	72
209126	2	60	HDPE	Amber	Narrow	39 x 84	20-410	12	72
09166	2	60	PP**	Natural	Narrow	39 x 84	20-410	12	72
09546	2	60	HDPE	Natural	Wide	39 x 88	28-410	12	72
209626	2	60	HDPE	Amber	Wide	39 x 88	28-410	12	72
209666	2	60	PP**	Natural	Wide	39 x 88	28-410	12	72
208927	4	125	LDPE	Natural	Narrow	50 x 101	24-410	12	72
209047	4	125	HDPE	Natural	Narrow	50 x 101	24-410	12	72
09127	4	125	HDPE	Amber	Narrow	50 x 101	24-410	12	72
09167	4	125	PP**	Natural	Narrow	50 x 101	24-410	12	72
209427	4	125	LDPE	Natural	Wide	51 x 98	38-410	12	72
209547	4	125	HDPE	Natural	Wide	51 x 98	38-410	12	72
209627	4	125	HDPE	Amber	Wide	51 x 98	38-410	12	72
209667	4	125	PP**	Natural	Wide	51 x 98	38-410	12	72
208928	8	250	LDPE	Natural	Narrow	61 x 129	24-410	12	72
09048	8	250	HDPE	Natural	Narrow	61 x 129	24-410	12	72
209128	8	250	HDPE	Amber	Narrow	61 x 129	24-410	12	72
209168	8	250	PP**	Natural	Narrow	61 x 129	24-410	12	72
209428	8	250	LDPE	Natural	Wide	61 x 125	43-410	12	72
209548	8	250	HDPE	Natural	Wide	61 x 125	43-410	12	72
09628	8	250	HDPE	Amber	Wide	61 x 125	43-410	12	72
209668	8	250	PP**	Natural	Wide	61 x 125	43-410	12	72
209049	16	500	HDPE	Natural	Narrow	72 x 171	28-410	12	48
209129	16	500	HDPE	Amber	Narrow	72 x 171	28-410	12	48
09169	16	500	PP**	Natural	Narrow	72 x 171	28-410	12	48
09549	16	500	HDPE	Natural	Wide	72 x 164	53-410	12	48
09629	16	500	HDPE	Amber	Wide	72 x 164	53-410	12	48
09669	16	500	PP**	Natural	Wide	72 x 164	53-410	12	48
		-				· · · ·	-		
		1000	HDPE	Natural	Narrow	91 x 210	38-430	6	24
	32					91 x 210	38-430		24
209050	32		HDPE	Amber	Narrow	7 X Z I U	30-430	0	
209050 209130	32	1000	HDPE PP**	Amber Natural	Narrow			6	
209050 209130 209170 209550			HDPE PP** HDPE	Amber Natural Natural	Narrow Narrow Wide	91 x 210 91 x 210 91 x 199	<u>38-430</u> 63-415	6 12	24

Cylinder Round Bottle, HDPE, Natural & White

- High Density Polyethylene, natural and *white color
- Good chemical resistance
- Narrow mouth ideal for liquids
- Pre-attached white polypropylene screw cap with foamed polyethylene liner

Cat. No.	Size (oz)	Size (mL)**	Dia x H (mm)	Cap Size	Qty/Pack	Qty/Case
221153	1	30	27 x 78	20-410	12	72
221163*	1	30	27 x 78	20-410	12	72
221154	2	60	35 x 98	20-410	12	72
221164*	2	60	35 x 98	20-410	12	72
W221180	8 (250	52 x 160	24-410	—	230
W22118	1 16	500	64 x 203	24-410	_	24
W221182	2 16	500	64 x 203	24-410	_	180
W221183	3 32	1000	81 x 243	28-400	_	77

*White HDPE **Approximate capacity

Jug, HDPE

- High Density Polyethylene, natural color
- Good chemical resistance
- Narrow mouth ideal for liquids
- Pre-attached white polypropylene screw cap with polyvinyl liner

Cat. No.	Size (oz)	Cross Section x H (mm)	Cap Size	Qty/Case
W222340	64	123 x 253	38-400	40
W222341	128	137 x 295	38-400	4
222333	128	137 x 295	38-400	4

Round Bottle, LDPE, Translucent

- Low Density Polyethylene, translucent color
- LDPE is very flexible with high impact strength
- Excellent for mild and strong buffers, good chemical resistance
- Narrow mouth ideal for liquids
- Pre-attached white polypropylene screw cap with foamed polyethylene liner

Cat. No.	Size (mL)	Dia x H (mm)	Cap Size	Qty/Pack	Qty/Case
221140	7	19 x 63	15-415	12	144
221142	15	25 x 78	15-415	12	144
221143	30	33 x 73	20-410	12	72
221144	60	39 x 88	20-410	12	72
W221145	125	47 x 115	20-410	12	72

Wide Mouth Blake Packer, HDPE, Natural

- High Density Polyethylene, natural color
- Good chemical resistance
- Blake design maximizes storage space
- Wide mouth ideal for solids
- Pre-attached white polypropylene screw cap with foamed polyethylene liner

Cat. No.	Size (oz)	Size (mL)*	Dia x H (mm)	Cap Size	Qty/Case
209683	4	120	52 x 43 x 99	38-400	72
W218814	8	250	72 x 51 x 121	43-400	48
209685	16	500	78 x 65 x 154	43-400	48
209686	32	1000	98 x 81 x 197	53-400	24
W218820	40	1200	110 x 81 x 193	53-400	6

*Approximate capacity



- High Density Polyethylene, natural color
- Good chemical resistance
- Wide mouth ideal for solids
- Pre-attached white polypropylene screw cap with foamed polyethylene liner

Cat. No.	Size (oz)	Size (mL)*	Dia x H (mm)	Cap Size	Qty/Case
W218821	1	30	38 x 59	28-400	48
209672	2	60	39 x 77	33-400	72
209673	4	120	50 x 88	38-400	72
W218822	4	120	49 x 88	38-400	500
209674	8	250	68 x 105	53-400	72
209675	16	500	77 x 142	53-400	48
209676	32	1000	97 x 180	53-400	24
W218823	65	2000	152 x 168	89-400	75

*Approximate capacity

Wide Mouth Container, Polypropylene

- Durable container with good chemical resistance
- Pre-attached white polypropylene screw cap
- unlined or with foamed polyethylene liner



 Polypropylene container with linerless cap is autoclavable

Cat. No.	Size (mL)	Dia x H (mm)	Cap Size	Cap Liner	Qty/Case
W209900	30	39 x 41	43-400	No liner	72
W209906	30	39 x 41	43-400	Polyethylene	72
W209901	60	49 x 46	53-400	No liner	48
W209907	60	49 x 46	53-400	Polyethylene	48
W209902	125	53 x 68	58-400	No liner	36
W209908	125	53 x 68	58-400	Polyethylene	36
W209903	250	84 x 64	89-400	No liner	36
W209909	250	84 x 64	89-400	Polyethylene	36
W209904	500	85 x 99	89-400	No liner	24
W209910	500	85 x 99	89-400	Polyethylene	24
W209905	1000	116 x 97	120-400	No liner	24
W209911	1000	116 x 97	120-400	Polyethylene	24

Wide Mouth Container, Polystyrene

- Clear polystyrene offers clarity of glass and safety of plastic
- Good resistance to inorganic chemicals
- Pre-attached white polypropylene screw cap with foamed polyethylene liner

Cat. No.	Size (mL)	Dia x H (mm)	Cap Size	Qty/Case
W209912	30	39 x 41	43-400	72
W209913	60	49 x 46	53-400	48
W209914	125	53 x 68	58-400	36
W209915	250	84 x 64	89-400	36
W209916	500	85 x 99	89-400	24
W209917	1000	116 x 97	120-400	24

Wide Mouth Container, HDPE

- High Density Polyethylene, natural color
- Good chemical resistance
- Largest container available: 2000 to 3840mL
- size
 Pre-attached white polypropylene screw cap with foamed polyethylene liner

	, , ,			
Cat. No.	Size (mL)	Dia x H (mm)	Cap Size	Qty/Case
W209677	2000	155 x 173	89-400	6
W209679	3840	156 x 246	89-400	4









Dropping Bottle Only, Natural & White

- Bottle made of natural or white LDPE (Low Density Polyethylene)
- White LDPE bottle helps protect UV light sensitive samples
- Packaged in cases of 100, 1000

Color	Dia. x H (mm)	Cap Size	Cat. No. 100 / Case	Cat. No. 1,000 / Case
3mL				
White	14 x 39	8-425	W242831	W242831-A
Natural	14 x 39	8-425	W242821	W242821-A
6mL				
White	18 x 42	13-425	W242832	W242832-A
Natural	18 x 42	13-425	W242822	W242822-A
7mL				
White	19 x 51	15-415	W242833	W242833-A
Natural	19 x 51	15-415	W242823	W242823-A
10mL				
White	25 x 46	15-415	W242834	W242834-A
Natural	25 x 46	15-415	W242824	W242824-A
15mL				
White	25 x 66	15-415	W242835	W242835-A
Natural	25 x 66	15-415	W242825	W242825-A
30mL				
White	32 x 70	20-410	W242836	W242836-A
Natural	32 x 70	20-410	W242826	W242826-A
60mL				
White	39 x 85	20-410	W242837	_
Natural	39 x 85	20-410	W242827	—
120mL				
White	47 x 108	20-410	W242839	
Natural	47 x 108	20-410	W242829	

Dropping Bottle, Natural, with Tip & Cap

- Tip dispenses a stream of liquid or non-controlled drop
- Bottle made of LDPE (low density polyethylene)
- Bottle is not autoclavable
- Dropper bottles, tips and caps are packaged separately

Cat. No.	Size (mL)	Dia. x H (mm)	Cap Size	Qty / Pack	Qty / Case
211602	6	18 x 58	13-425	12	144
211603	7	19 x 63	15-415	12	144
211604	15	25 x 78	15-415	12	144
211605	30	32 x 85	20-410	12	144
211606	60	39 x 101	20-410	12	144
W211607	125	47 x 125	20-410	6	72

Extended Controlled Dropper Tip









- Tip made of LDPE (low density polyethylene)
- Extended controlled dropper tip dispenses one drop at a time
- Average drop size is 44µL ±6µL
- Packaged in case of 100, 1000

Color	Cat. No.	Cat. No.
8mm Tip	100/Case	1,000/Case
Natural	242401-01	W242401-01-A
Pink	242401	W242401-A
Red	242402	W242402-A
Orange	242403	W242403-A
Blue	242404	W242404-A
Gray	242405	W242405-A
Green	242406	W242406-A
Purple	242407	W242407-A
Yellow	242408	W242408-A
White	242410	W242410-A
13mm Tip	100/Case	1,000/Case
Natural	242411-01	W242411-01-A
Pink	242411	W242411-A
Red	242412	W242412-A
Orange	242413	W242413-A
Blue	242414	W242414-A
Gray	242415	W242415-A
Green	242416	W242416-A
Purple	242417	W242417-A
Yellow	242418	W242418-A
White	242420	W242420-A
15mm Tip	100/Case	1,000/Case
Natural	242421-01	W242421-01-A
Pink	242421	W242421-A
Red	242422	W242422-A
Orange	242423	W242423-A
Blue	242424	W242424-A
Gray	242425	W242425-A
Green	242426	W242426-A
Purple	242427	W242427-A
Yellow	242428	W242428-A
White	242430	W242430-A
20mm Tip	100/Case	1,000/Case
Natural	242431-01	W242431-01-A
Pink	242431	W242431-A
Red	242432	W242432-A
Orange	242433	W242433-A
Blue	242434	W242434-A
Green	242436	W242436-A
Purple	242437	W242437-A
Yellow	242438	W242438-A
White	242440	W242440-A

Dropper Tip Cap



- Screw cap made of radiation grade polypropylene
- Variety of colors
- Packaged in case of 100, 1000

Color	Cat. No.	Cat. No.
Size 8-425	100/Case	1,000/Case
Natural	242501-01	W242501-01-A
Pink	242501	W242501-A
Red	242502	W242502-A
Orange	242503	W242503-A
Blue	242504	W242504-A
Gray	242505	W242505-A
Green	242506	W242506-A
Purple	242507	W242507-A
Yellow	242508	W242508-A
Brown	242509	W242509-A
White	242510	W242510-A
Size 13-425	100/Case	1,000/Case
Natural	242531-01	W242531-01-A
Pink	242531	W242531-A
Red	242532	W242532-A
Orange	242533	W242533-A
Blue	242534	W242534-A
Gray	242535	W242535-A
Green	242536	W242536-A
Purple	242537	W242537-A
Yellow	242538	W242538-A
White	242540	W242540-A
Size 15-415	100/Case	1,000/Case
Natural	242511-01	W242511-01-A
Pink	242511	W242511-A
Red	242512	W242512-A
Orange	242513	W242513-A
Blue	242514	W242514-A
Gray	242515	W242515-A
Green	242516	W242516-A
Purple	242517	W242517-A
Yellow	242518	W242518-A
Brown	242519	W242519-A
White	242520	W242520-A
Size 20-410	100/Case	1,000/Case
Natural	242521-01	W242521-01-A
Pink	242521	W242521-A
Red	242522	W242522-A
Orange	242523	W242523-A
Blue	242524	W242524-A
Gray	242525	W242525-A
Green	242526	W242526-A
Purple	242527	W242527-A
Yellow	242528	W242528-A
White	242530	W242530-A

Dropping Bottle, with Tip & Cap

- Bottle made of LDPE (Low Density Polyethylene)Extended controlled dropper tip dispenses one
- drop at a time ■ Average drop size is 44µL ±6µL
- Radiation grade polypropylene screw caps and tips packaged separately
- Dropping bottles, natural tips and white caps are packaged separately

Cat. No.	Color	Size (mL)	Dia. x H (mm)	Cap Size	Qty/Pack	Qty/Case
211630	Natural	3	14 x 49	8-425	12	144
211620	White	3	14 x 49	8-425	12	144
211631	Natural	6	17 x 58	13-425	12	144
211621	White	6	17 x 58	13-425	12	144
211632	Natural	7	19 x 63	15-415	12	144
211622	White	7	19 x 63	15-415	12	144
211633	Natural	15	25 x 78	15-415	12	144
211623	White	15	25 x 78	15-415	12	144
211634	Natural	30	32 x 85	20-410	12	144
211624	White	30	32 x 85	20-410	12	144
211635	Natural	60	39 x 101	20-410	12	144
211625	White	60	39 x 101	20-410	12	144
W211636	Natural	125	47 x 125	20-410	6	72
W211626	White	125	47 x 125	20-410	6	72

Dispensing Bottle, LDPE

- Made from low density polyethylene
- Translucent color
- Very flexible with high impact strength
- Excellent for mild and strong buffers, good chemical resistance
- Raise the spout to dispense contents and depress spout to seal bottle

Cat. No.	Size (mL)	Dia. x H (mm)	Cap Size	Qty/Pack	Qty/Case
211194	60	39 x 92	20-410	12	144
211195	125	43 x 130	20-410	12	72

Dropping Bottle in Vial File®

- Contains 40 3mL LDPE
- (Low Density Polyethylene) bottlesAssembled with dropper tip and cap attached to bottle
- Average drop size is 44µL ±6µL
- Packaged in a reusable plastic case
- Extended controlled dropper tip dispenses one drop at a time
- Alphanumerical indexing of contents provides quick identification and location of samples

and tot		proo			
Cat. No.	Size (mL)	Dia. x H (mm)	Cap Size	Vials/File	Qty/Case
211641	3	14 x 49	8-425	40	1

Spray Bottle

- Bottle made of white LDPE (Low Density Polyethylene)
- Includes bottle, atomizer tip, dip tube and screw cap
- Screw cap made from polypropylene
- Packed in 12 shelf packs with 12 bottles each

Cat. No.	Size (mL)	Cross Section x H (mm)	Cap Size	Qty/Case
226433	20	20 x 38 x 83	15-415	144
226434	35	22 x 46 x 94	18-410	144
226436	60	27 x 53 x 108	18-410	144



PET Diagnostic Bottle

- Polyethylene Terephthalate, transparent
- Ideal for reagents and buffer solutions
- Clear and amber versions available
- Pre-attached white polypropylene screw cap with foamed polyethylene liner

	, , ,						
Cat. No.	Color	Size (mL)	Qty / Pack	Qty / Case			
W220000	Clear	5	20	100			
W220003	Amber	5	20	100			
W220001	Clear	10	20	100			
W220004	Amber	10	20	100			
W220002	Clear	20	20	100			
W220005	Amber	20	20	100			

Media Bottle, Sterile PET

- Lightweight
- Permanent in-mold graduations
- No-drip pour lip
- 20% headspace for additives
- Manufactured from polyethylene terephthalate tested superior for pH stability, temperature durability, cloning efficiency and cytotoxicity
- Pre-attached white polypropylene screw cap with foamed polyethylene liner, shrink-wrapped in trays

Cat. No.	Size (mL)	Grad. (mL)	Dim. (L x W x H)	Cap Size	Qty / Case
219975	125	25	53 x 53 x 99mm	33-430	48

PET Bottle, Transparent

- Polyethylene terephthalate, transparent
- PET offers clarity of glass with the safety of plastic
- Good alcohol and solvent barrier; not good for strong acids and bases
- Sterilizable through EtO and gamma radiation
- 120mL cylinder round style, smaller sizes have sloped shoulders
- Narrow mouth ideal for liquids
- Pre-attached white polypropylene screw cap with foamed polyethylene liner

Cat. No.	Size (mL)	Dia. x H (mm)	Cap Size	Qty / Pack	Qty / Case
221135	120	41 x 120	20-410	12	72

HDPE Oblong Bottles

- High density polyethylene, natural
- Good chemical resistance
- Wide mouth ideal for solids
- With or without** cap attached

Cat. No.	Size (oz)	Size (mL)*	L x W x H (mm)	Cap Size	Qty/Case
W218812	4	125	48 x 40 x 97	38-400	48
W218813	4	125	48 x 40 x 97	38-400	500
W218814	8	250	69 x 49 x 119	43-400	48
W218815	8	250	69 x 49 x 119	43-400	250
W218810**	16	500	76 x 63 x 152	43-400	160
W218816	16	500	76 x 63 x 152	43-400	24
W218817	16	500	76 x 63 x 152	43-400	168
W218811**	32	1000	96 x 79 x 172	53-400	116
W218818	32	1000	96 x 79 x 172	53-400	12
W218819	32	1000	96 x 79 x 172	53-400	116
W218820	42	1250	107 x 79 x 187	53-400	6

*Approximate capacity

Serum Bottle, Polypropylene (PP)

- Used extensively for diluent solutions
- Accepts rubber stoppers and aluminum seals
- Autoclavable at 121°C for 20 minutes



Cat. No.	Size (mL)	Mouth ID x OD (mm)	Dia. x H (mm)	Qty / Case
224007	3	7 x 13	17 x 38	500

Serum Bottle, HDPE

- Manufactured from high density polyethylene
- Widely used for animal health products and storage of non-medical products
- Accepts standard rubber stoppers and aluminum seals

Cat. No.	Size (mL)	Mouth ID x OD (mm)	Dia. x H (mm)	Qty / Case
224031	15	13 x 20	28 x 56	300
224033	30	13 x 20	32 x 67	200
224036	60	13 x 20	38 x 84	100
224037	120	13 x 20	47 x 103	100







34

PETG Media Bottles


- Polyethylene terephthalate glycol, transparent
- Available in range from 30mL to 2L
- Square/octagonal footprint for efficient use of storage space
- Excellent gas barrier properties, ensuring pH stability
- DNase- and RNase-Free
- Sterile, tamper-resistant seal ensures product integrity prior to use
- Comprised of resins that are free of animal-derived components
- Suitable for transport and storage, leak resistant
- Recommended temperature range +70°C to -40°C



with PETG Tamper Evident Cap	WPBGC2000S	WPBGC1000S	WPBGC0500S	WPBGC0250S	WPBGC0125S	WPBGC0060S	WPBGC0030S
with PETG Standard Cap	WPBGC2000SB	WPBGC1000SB	WPBGC0500SB	WPBGC0250SB	WPBGC0125SB	WPBGC0060SB	WPBGC0030SB
Size / Volume (mL)	2000	1000	500	250	125	60	30
Closure Size	53B	38-430	38-430	38-430	38-430	24-415	20-415
Units / Pack	6	12	12	24	24	24	24
Width / Diameter (mm)	115	92	73	59	54.4	40	38
Height (mm)	266	213	172	139	103.7	80	60
Height w/ Cap On (mm)	271.2	218.7	177.7	144.7	109.4	83.1	62.1

Resin Identification Codes

DWK Life Sciences follows the Society of Plastics Industry guidelines for marking plastic containers with the appropriate resin identification code numbers as shown below.



Plastic Resins

High Density Polyethylene (HDPE)

Flexible but more rigid than LDPE. Natural color is milky white, semi-translucent depending on density. Good impact strength and stress crack resistance. Good chemical resistance. Good vapor barrier but poor gas barrier. Sterilizable via ethylene oxide (EtO) or gamma radiation.

Low Density Polyethylene (LDPE)

Very flexible, natural milky color, translucent with high impact strength. Excellent for mild and strong buffers, good chemical resistance. Good water vapor and alcohol barrier properties. Poor gas barrier, sterilizable with EtO or gamma radiation. Good stress crack and impact resistance.

Polyethylene Terephthalate (PET)

Semi-rigid to rigid depending on wall thickness. Natural color - clear and transparent. Good alcohol and solvent barrier; good gas and fair moisture barrier. Good to fair chemical barrier; not good for strong acids or bases. Good moldability.



Sterilizable through EtO and gamma radiation Good stress crack and impact resistance at roor temperature and above.

Polypropylene (PP)

Rigid, solid, durable in container or cap forms. Opaque, natural grayish yellow in natural form. Excellent stress crack and impact resistance. Excellent moisture barrier, good oil and alcohol barrier, poor gas barrier properties. Good chemical resistance. Sterilizable with EtO or autoclaving.



Polystyrene (PS)

PS is a transparent, rigid and glasslike polymer. Good resistance to inorganic chemicals. Light and heat stable, biologically inert and non-toxic. Poor impact and stress crack resistance, poor barrier properties. Et0 or gamma sterilizable.





Complete Your Package with the Right Closure

Caps & Closures

DWK Life Sciences completes your package with the right closure. We provide a wide variety of caps, seals and stoppers to ensure a perfect fit for your container. Our WHEATON[®] portfolio offers closures suited for a wide range of applications. Products include: aluminum seals, Microlink[®] caps, rubber stoppers and screw caps.

Aluminum Seal Styles

- Complete Tear-Off
- Open Top
- Center Disc Tear-Out
- Flip Cap
- Flip Cap Tear-Off
- Solid Top

Screw Closures

- Black Phenolic
- Polypropylene
- Urea

Rubber Stopper Styles

- 2-Leg Lyophilization
- 3-Leg Lyophilization
- Igloo
- Sleeve
- Straight Plug
- Snap On
- Thin Flange

Closure Liners

- Poly-Vinyl
- Foamed Polyethylene
- Polyethylene Cone
- PTFE / Silicone
- Metal Foil / Pulp
- Styrene-Butadiene Rubber (14B)
- Low Density Polyethylene (LDPE)

Caps & Closures

>	Aluminum Seals	
>	Crimpers & Decappers	
>	Microlink [®] Cap	
>	Rubber Stoppers	37-38
>	Screw Caps	43-49
>	Snap Caps	





Ultra Pure Stoppers



- Manufactured from an ultra pure bromobutyl formulation with extremely high chemical purity and low gas permeability
- Free of latex, nitrosamines and 2-MCBT (2-mercaptobenzothiazole)
- Compatible with applications such as Water for Injection (WFI) where rubber extractables can cause problems
- Complies with US, European and Japanese Pharmacopeias

Straight Plug Stoppers

- Grey bromobutyl/47
- Low level of extractables
- Autoclavable

Cat. No.	For Mouth ID x OD (mm)	Qty / Case
W224100-400	7 x 13	1000
W224100-405	13 x 20	1000

Lyophilization Stoppers

- Grey bromobutyl/46
- Available in 2-Leg, 3-Leg and Igloo styles
- Demonstrates a very low level of moisture adsorption
- Very low adsorption of the preservatives present in aqueous parenteral solutions
- Autoclavable

Cat. No.	For Mouth ID x OD (mm)	Qty / Case
2-Leg Lyophilization		
W224100-406	13 x 20	1000
3-Leg Lyophilization		
W224100-407	13 x 20	1000
Igloo Lyophilization		
W224100-402	7 x 13	1000
W224100-408	13 x 20	1000

Complete Coat Stoppers

- Grey bromobutyl/39
- Stoppers are completely coated with a fluorinated polymer
- Manufactured in a silicone-free environment
- PTFE like coating prevents reactions due to sample contact with rubber
- Autoclavable

Cat. No.	For Mouth ID x OD (mm)	Qty / Case
Straight Plug Stopper		
W224100-420	7 x 13	1000
W224100-421	13 x 20	1000

Rubber Stoppers



2-Leg Lyophilization

■ Variety of styles, sizes and rubber formulations

straight-wall glass finish

- Manufactured from the highest quality raw materials
- Components manufactured to yield exceptional dimensional stability
- Straight plug stoppers provide maximum sealing for vials with
- Snap-on style provides maximum sealing for vials with a blow-back glass finish
- Sleeve style stoppers feature a fold-over skirt for sealing in serum finish vials without a crimp closure
- Autoclavable

Cat. No.	For Mouth ID x OD (mm) Style	Stopper Material *	Durometer	Shelf Pack	Qty / Case
224100-020	5 x 11	Sleeve	Natural Red Rubber	39	100	1000
224100-070	7 x 13	Straight Plug	Natural Red Rubber	40	100	1000
224100-072	7 x 13	Straight Plug	Gray Chlorobutyl-Isoprene Blend / FEP Faced	d 40	100	1000
W224100-093	3 7 x 13	2-Leg Lyophilization	Gray Chlorobutyl	50	100	1000
224100-060	7 x 13	Sleeve	Natural Red Rubber	39	100	1000
224100-080	7 x 13	Snap-On	Natural Red Rubber	40	100	1000
W224100-08	1 7 x 13	Snap-On	Gray Chlorobutyl	55	100	1000
224100-170	10 x 20	Straight Plug	Natural Red Rubber	40	100	1000
224100-160	10 x 20	Sleeve	Natural Red Rubber	39	100	1000
224100-172	13 x 20	Straight Plug	Natural Red Rubber	45	100	1000
W224100-173	3 13 x 20	Straight Plug	Gray Chlorobutyl	46	100	1000
224100-174	13 x 20	Straight Plug	Gray Chlorobutyl-Isoprene Blend	40	100	1000
224100-175	13 x 20	Straight Plug	Gray Chlorobutyl-Isoprene Blend / FEP Faced	d 40	_	1000
224100-177	13 x 20	Straight Plug	Black FKM	55	_	100
224100-178	13 x 20	Straight Plug	Silicone	55	100	1000
W224100-190	0 13 x 20	Snap-On – Thin Flange	Gray Chlorobutyl	49	100	300
224100-192	13 x 20	2-Leg Lyophilization	Gray Chlorobutyl-Isoprene Blend	50	100	1000
W224100-193	3 13 x 20	2-Leg Lyophilization	Gray Chlorobutyl	46	100	1000
W224100-202	2 13 x 20	3-Leg Lyophilization	Gray Chlorobutyl	46	100	1000
224100-203	13 x 20	3-Leg Lyophilization – Thin Flange	Gray Chlorobutyl	55	_	300
224100-161	13 x 20	Sleeve	Natural Red Rubber	39	100	1000
224100-180	13 x 20	Snap-On	Natural Red Rubber	45s	100	1000
W224100-18	1 13 x 20	Snap-On	Gray Chlorobutyl	46	100	1000
224100-330	15 x 30	Straight Plug	Natural Red Rubber	40s	100	1000
224100-331	15 x 30	Straight Plug	Gray Bromobutyl	50	100	1000
224100-320	15 x 30	Sleeve	Natural Red Rubber	39	100	1000
W224100-342	2 15 x 30	Snap-On	Gray Bromobutyl	52	100	1000
W224100-282	2 20 x 28	2-Leg Lyophilization	Gray Chlorobutyl	46	100	1000

*Durometer is a measure of the resistance of a material to indentation. The higher the number, the greater the resistance. The Shore A scale is used for soft elastomers. The term durometer is often used to refer to the measurement, as well as the instrument itself.

Lined Aluminum Seals

- Ideal closures for chromatography and other instrumentation applications
- Open top seal provides for filling or retrieving contents with a syringe





Open Top Lined Seal

Center Disc Tear-Out Lined Seal

Cat. No.	For Mouth OD (mm)	Seal Type	Seal Liner	Color	Qty / Pack	Qty / Case
224211-01	11	Open Top	PTFE / Red Rubber	Natural	100	1000
224211-05	11	Open Top	PTFE / Red Rubber	Blue	100	1000
224211-06	11	Open Top	PTFE / Red Rubber	Red	100	1000
224211-07	11	Open Top	PTFE / Red Rubber	Green	100	1000
224219-01	11	Open Top	PTFE / Silicone	Natural	100	1000
224219-05	11	Open Top	PTFE / Silicone	Blue	100	1000
224219-06	11	Open Top	PTFE / Silicone	Red	100	1000
224219-07	11	Open Top	PTFE / Silicone	Green	100	1000
224231-01	11	Open Top	PTFE / Silicone / PTFE	Natural	100	1000
224231-05	11	Open Top	PTFE / Silicone / PTFE	Blue	100	1000
224231-06	11	Open Top	PTFE / Silicone / PTFE	Red	100	1000
224231-07	11	Open Top	PTFE / Silicone / PTFE	Green	100	1000
224235-01	11	Open Top	PTFE / Gray Butyl	Natural	100	1000
224222-01	13	Center Disc Tear-Out	PTFE / Red Rubber	Natural	100	1000
224223-01	20	Center Disc Tear-Out	PTFE / Red Rubber	Natural	100	1000



Aluminum Seals (Unlined)



- Wide range of styles and sizes
- Color selection includes natural, red, blue and green
- Open top seals expose stopper for sample retrieval with a syringe
- Tear-off seal removes completely allowing content to pour from bottle
- Solid top seals are excellent for long-term storage of samples
- Flip cap seals provide tamper evidence

Cat. No.	For Mouth OD (mm) Style	Color	Qty / Case
224176-0)1 11	Open Top	Natural	1000
224176-0)5 11	Open Top	Blue	1000
224176-0	11	Open Top	Red	1000
224176-0)7 11	Open Top	Green	1000
224189	11	Solid-Top	Natural	1000
224177-0	13	Open Top	Natural	1000
224177-0	13	Open Top	Blue	1000
224177-0	13	Open Top	Red	1000
224182-0	13	Center Disc Tear-Out	Natural	1000
224182-0	13	Center Disc Tear-Out	Blue	1000
224182-0	13	Center Disc Tear-Out	Red	1000
22/102 0	10	Conton Dies Team Out	C	1000

224182-07	13	Center Disc Tear-Out	Green	1000
224192-01	13	Complete Tear-Off	Natural	1000
224192-05	13	Complete Tear-Off	Blue	1000
224192-06	13	Complete Tear-Off	Red	1000
224192-07	13	Complete Tear-Off	Green	1000
224202	13	Flip Cap	Red	1000
W224207	13	Flip Cap Tear-Off	Red	1000

224178-01	20	Open Top	Natural	1000
224178-05	20	Open Top	Blue	1000
224178-06	20	Open Top	Red	1000
224178-07	20	Open Top	Green	1000
224183-01	20	Center Disc Tear-Out	Natural	1000
224183-05	20	Center Disc Tear-Out	Blue	1000
224183-06	20	Center Disc Tear-Out	Red	1000
224183-07	20	Center Disc Tear-Out	Green	1000
224191	20	Solid-Top	Natural	1000
224193-01	20	Complete Tear-Off	Natural	1000
224193-05	20	Complete Tear-Off	Blue	1000
224193-06	20	Complete Tear-Off	Red	1000
224193-07	20	Complete Tear-Off	Green	1000
224203	20	Flip Cap	Red	1000
W224205	20	Flip Cap	White	1000
224208	20	Flip Cap Tear-Off	Red	1000
224187-01	30	Center Disc Tear-Out	Natural	1000
224197-01	30	Complete Tear-Off	Natural	1000

Septa for Unlined Aluminum Seals



PTFE Faced Silicone Septa PTFE Faced Gray Butyl Septa

Cat. No.	For Mouth OD (mm)	Material	Qty / Case
224172	13	PTFE / Silicone	100
W224163	20	Silicone	1000
W224173	20	PTFE / Silicone	100
224168*	20	PTFE / Gray Butyl	100
224174	30	PTFE / Silicone	100

*This item is a specially molded septa with a PTFE inset. The sealing surface of butyl and PTFE effect a more positive seal than plain PTFE faced septa.

Tamper Evident Safety Caps



- Use with WHEATON Uni-Dose[®] Bottles and Vials
- Three-piece Pulp / PVDC / PE lined aluminum caps have unique metal inserts
- Contents cannot be accessed without removing cap or leaving evidence of puncture or insert
- A metal tab with a rolled safety edge "perks up" to provide visual proof of tight seal
- Caps remove quickly and easily in one piece
- Catalog number W224199 is stamped inside "For Oral Use"
- Attach using WHEATON Crimper (Cat. No. 224316)

Cat. No.	For Mouth OD (mm)	Qty / Case
W224198	28.5	2500
W224199 (For Oral Use)	28.5	5000





Battery Powered Crimping Tool

- Powerful motor with a fast cycle
- Convenient controls on top of unit to adjust crimp
- Long lasting battery with Lithium Ion technology up to 800 crimps per charge
- Advanced charging system including warning light when recharging is necessary
- Can be operated while charging
- Optional base and mounting kit

Cat. No.	Description	Size (mm)	Qty
W225708	Battery Powered Crimper	8	1
W225711	Battery Powered Crimper	11	1
W225712	Battery Powered Decapper	11	1
W225713	Battery Powered Crimper	13	1
W225714	Battery Powered Decapper	13	1
W225720	Battery Powered Crimper	20	1
W225721	Battery Powered Decapper	20	1
W225715	Battery Powered Flip Cap Crimper	r 13	1
W225722	Battery Powered Flip Cap Crimper	r 20	1

Automatic Crimping Tool Stand

Cat. No.	Description	Qty
W225701	Crimping Tool Stand	1

High Performance Crimping Tool

- Fastest and most powerful WHEATON crimping tool
- Strong enough for all steel and magentic caps
- Designed with external power source and cord (no battery)
- Uses interchangeable jaw sets
- Stores up to 9 programs for different caps and seals
- Optional base and mounting kit

Cat. No.	Jaw(s) Included	Size (mm)	Qty
W225730-[]	_	_	1
W225731-[]	Crimper	20	1
W225732-[]	Crimper & Decapper	20	1
W225733-[]	Flip Cap Crimper & Decapper	20	1

High Performance Jaw Sets

Cat. No.	Jaw Type	Size (mm)	Qty
W225741	Crimper Jaw Set	8	1
W225751	Crimper Jaw Set	11	1
W225752	Decapper Jaw Set	11	1
W225761	Crimper Jaw Set	13	1
W225762	Decapper Jaw Set	13	1
W225763	Flip Cap Crimper Jaw Set	13	1
W225771	Crimper Jaw Set	20	1
W225772	Decapper Jaw Set	20	1
W225773	Flip Cap Crimper Jaw Set	20	1

	Plug Style
[A]	North American Cord, 120V
[B]	Japan Cord, 100V
[C]	Europe Cord, 230V
[D]	UK Cord, 230V
[F]	Australia / China, 240V
[G]	Italy / Chile, 230V
[J]	India Cord, 230V

*When ordering, please reference the letter corresponding to the correct electrical cord. Refer to page 146 for plug styles.

E-Z Crimper[™]

- Used to attach aluminum seals to bottles and vials with a crimp / serum finish
- Cushioned ergonomic handle reduces hand fatigue
- Labeled for quick size identification
- Polished crimping jaws provide consistent sealing

Cat. No.	Description	Qty / Case
W225300	Attaches 8mm Standard Aluminum Seals	1
W225301*	Attaches 11mm Standard Aluminum Seals	1
W225302	Attaches 13mm Standard Aluminum Seals	1
W225303	Attaches 20mm Standard Aluminum Seals	1

*The 11mm E-Z Crimper[™] is supplied with a plunger insert to give the option of crimping the top of a vial creating an extra tight seal. We recommend this only for standard opening vials.

E-Z Decapper[™]



- Used to remove aluminum seals from bottles and vials with crimp / serum finish
- Cushioned ergonomic handle reduces hand fatigue
- Labeled for quick size identification
- Autoclavable

Cat. No.	Description	Qty / Case
W225350	Removes 8mm Standard Aluminum Seals	1
W225351	Removes 11mm Standard Aluminum Seals	1
W225352	Removes 13mm Standard Aluminum Seals	1
W225353	Removes 20mm Standard Aluminum Seals	1

Crimper / Decapper

 These crimpers are used for flip cap seals and for aluminum seals sizes 16.5, 28.5, and 30mm



Not autoclavable

Cat. No.	Description			
224322	Crimper, attaches 13mm Flip Cap Seals	1		
224321	Crimper, attaches 16.5mm Flip Cap Seals	1		
224323	Crimper, attaches 20mm Flip Cap Seals	1		
224316	Crimper, attaches 28.5mm Uni-Dose® Seals	1		
224307	Crimper, attaches 30mm Seals	1		
224357	Decapper, removes 30mm Seals	1		

Plier Decapper

- An inexpensive and easy way to remove seals
- Made of steel with gray plastic-coated handles
- To remove a seal, simply secure the seal between the jaws, squeeze the handles and twist the seal



Cat. No.	Description	Qty / Case
224372	Removes 13mm Seals	1
224373	Removes 20mm Seals	1



43 Caps & Closures

Black Phenolic Screw Caps



14B Rubber Liner

- 14B Rubber lined caps feature a nontoxic white styrene-butadiene rubber liner ideal for cell culture work
- Aluminum foil faced pulp board liners can be used with organic solvents
- Use low density polyethylene (LDPE) lined caps with distilled water, analytical standards and reagents
- Open top caps with gray chlorobutyl / 50 septa are ideal for use with WHEATON media bottles
- Open top caps provide access with a syringe

Cat. No.	Cap Size	Cap Style	Cap Material	Color	Cap Liner	Autoclavable	Qty / Pack	Qty / Case
240206	8-425	Solid Top	Phenolic	Black	14B Rubber	Yes	_	1000
W240406	8-425	Solid Top	Phenolic	Black	PTFE / 14B Rubber	Yes	_	200
W240506	8-425	Open Top	Phenolic	Black	Linerless	No	—	200
240208	13-425	Solid Top	Phenolic	Black	14B Rubber	Yes	_	200
240408	13-425	Solid Top	Phenolic	Black	PTFE / 14B Rubber	Yes		200
W240820	13-425	Solid Top	Phenolic	Black	PTFE / 14B Rubber	Yes	_	250
W240821	13-425	Solid Top	Phenolic	Black	PTFE / 14B Rubber	Yes	250	1000
239249	13-425	Solid Top	Phenolic	Black	PE Cone	No	72	144
W240508	13-425	Open Top	Phenolic	Black	Linerless	Yes	—	200
240463	15-415	Solid Top	Phenolic	Black	PTFE / 14B Rubber	Yes	_	200
240209	15-425	Solid Top	Phenolic	Black	14B Rubber	Yes	_	200
240409	15-425	Solid Top	Phenolic	Black	PTFE / 14B Rubber	Yes	_	200
W240822	15-425	Solid Top	Phenolic	Black	PTFE / 14B Rubber	Yes	_	250
W240823	15-425	Solid Top	Phenolic	Black	PTFE / 14B Rubber	Yes	250	1000
239250	15-425	Solid Top	Phenolic	Black	PE Cone	No	72	144
W240509	15-425	Open Top	Phenolic	Black	Linerless	Yes	_	200
240215	18-400	Solid Top	Phenolic	Black	14B Rubber	Yes	_	500
240213	18-400	Solid Top	Phenolic	Black	PTFE / 14B Rubber	Yes		200
239251	18-400	Solid Top	Phenolic	Black	PE Cone	No	72	144
239451	18-400	Solid Top	Phenolic	Black	PE Cone	No	_	6,500
W240515	18-400	Open Top	Phenolic	Black	Linerless	Yes	_	200
2/02//	10 /15	Calid Tan	Dhanalia	Disak	1/D Dubber	Vee		FOO
240264	18-415	Solid Top	Phenolic	Black	14B Rubber PTFE / 14B Rubber	Yes	_	500 200
240414	18-415	Solid Top	Phenolic	Black	PIFE / 14B Rubber	Yes	_	200
W239298	20-400	Solid Top	Phenolic	Black	14B Rubber	Yes	72	144
240216	20-400	Solid Top	Phenolic	Black	14B Rubber	Yes	_	500
240416	20-400	Solid Top	Phenolic	Black	PTFE / 14B Rubber	Yes	—	100
239253	20-400	Solid Top	Phenolic	Black	PE Cone	No	72	144
W240516	20-400	Open Top	Phenolic	Black	Linerless	Yes	_	200
239853	22-350	Solid Top	Phenolic	Black	Linerless	Yes	_	500
W239299	22-400	Solid Top	Phenolic	Black	14B Rubber	Yes	72	144
W240824	22-400	Solid Top	Phenolic	Black	PTFE / 14B Rubber	Yes	_	100
W240825	22-400	Solid Top	Phenolic	Black	PTFE / 14B Rubber	Yes	100	500
239255	22-400	Solid Top	Phenolic	Black	PE Cone	No	72	144
W240517	22-400	Open Top	Phenolic	Black	Linerless	Yes	_	200



Metal Foil Liner



Cat. No.	Cap Size	Cap Style	Cap Material	Color	Cap Liner	Autoclavable	Qty / Pack	Qty / Case
W239300	24-400	Solid Top	Phenolic	Black	14B Rubber	Yes	72	144
240218	24-400	Solid Top	Phenolic	Black	14B Rubber	Yes		500
240418	24-400	Solid Top	Phenolic	Black	PTFE / 14B Rubber	Yes	_	100
W240827	24-400	Solid Top	Phenolic	Black	PTFE / 14B Rubber	Yes	100	500
W242711	24-400	Solid Top	Phenolic	Black	PTFE / 14B Rubber	Yes		200
239257	24-400	Solid Top	Phenolic	Black	PE Cone	No	72	144
W240518	24-400	Open Top	Phenolic	Black	Linerless	Yes		200
11240010	24 400	openitop	Thenotic	Black	Emericos	105		
W239301	28-400	Solid Top	Phenolic	Black	14B Rubber	Yes	72	144
240419	28-400	Solid Top	Phenolic	Black	PTFE / 14B Rubber	Yes		100
240119	28-400	Solid Top	Phenolic	Black	PE Cone	No	_	100
239259	28-400	Solid Top	Phenolic	Black	PE Cone	No	72	144
240319	28-400	Solid Top	Phenolic	Black	Metal Foil / Pulp	No		100
240017	20 400	Solid Top	Thenotic	Black	inetation () i alp	110		
W239302	33-400	Solid Top	Phenolic	Black	14B Rubber	Yes	72	144
240421	33-400	Solid Top	Phenolic	Black	PTFE / 14B Rubber	Yes		100
240121	33-400	Solid Top	Phenolic	Black	PE Cone	No	_	100
239260	33-400	Solid Top	Phenolic	Black	PE Cone	No	72	144
240321	33-400	Solid Top	Phenolic	Black	Metal Foil / Pulp	No		100
240321	33 400	Solid Top	Thenotie	Didek	Metarron raip	110		
240280	33-430	Solid Top	Phenolic	Black	14B Rubber	Yes	_	200
240280	33-430	Solid Top	Phenolic	Black	PTFE / 14B Rubber	Yes	_	100
240480	33-430	Solid Top	Phenolic	Black	LDPE	No		200
240680	33-430	Open Top	Phenolic	Black	Gray Chlorobutyl / 50 Septa	Yes		100
240683	33-430	Open Top	Phenolic	Black	Gray Chlorobutyl / 50 Septa	Yes		1000
W240540	33-430	Open Top	Phenolic	Black	Linerless	Yes		200
11240340	55-450	open top	FileHotic	DIACK	Lillertess	165	_	200
240223	38-400	Solid Top	Phenolic	Black	14B Rubber	Yes		200
W239303	38-400	Solid Top	Phenolic	Black	14B Rubber	Yes		72
WZ373U3	36-400	Solid Top	FileHould	DIdUK	14B Rubbei	Tes	_	12
240269	38-415	Calid Tan	Dhanalia	Black	14B Rubber	Yes		200
240207	30-413	Solid Top	Phenolic	DIdUK	14B Rubbei	165		200
240281	38-430	Solid Top	Phenolic	Black	14B Rubber	Yes		200
240281	38-430	Solid Top	Phenolic	Black	PTFE / 14B Rubber	Yes		100
240481	38-430	Solid Top	Phenolic	Black	PE Cone	No		100
240181	38-430	Solid Top	Phenolic	Black	Metal Foil / Pulp	No		200
240381					LDPE	No	_	200
240061	38-430	Solid Top	Phenolic	Black	LDPE	INU		200
W0/0000	20 (20		Dhanalia	Dissi	Matal Fail / Dula	N -		200
W240382	38-439	Solid Top	Phenolic	Black	Metal Foil / Pulp	No		200
W22020/	(2,(00		Dhanalia	Dissi				70
W239304	43-400	Solid Top	Phenolic	Black	14B Rubber	Yes	_	72
14/00000/	10 100	C III T	DI II	DI I		N/		
W239306	48-400	Solid Top	Phenolic	Black	14B Rubber	Yes	_	72
2/0222	F1 (00		Dha	DL. I		V.		100
240228	51-400	Solid Top	Phenolic	Black	14B Rubber	Yes	_	100
W000000			Dha	DL. I		V.		
W239308	58-400	Solid Top	Phenolic	Black	14B Rubber	Yes	—	72
240330	58-400	Solid Top	Phenolic	Black	Metal Foil / Pulp	No	_	200

Polypropylene Screw Caps

- Use these caps with WHEATON or other manufacturers' glass bottles or vials
- Polyvinyl liners can be used with mild acids, alkalis, solvents and alcohols
- Foamed polyethylene (PE) liner provides chemical resistance for acids, alkalis, solvents and alcohols
- PTFE faced foamed PE liner ideal for use with high purity chemicals, strong acids and solvents
- Open top caps provide access with a syringe
- Open top caps with pre-slit liner are ideal for use in automated liquid handling equipment



Cat. No.	Cap Size	Cap Style	Cap Material	Color	Cap Liner	Autoclavable	Qty / Pack	Qty / Case
239201	13-425	Solid Top	Polypropylene	White	Poly-Vinyl / Pulp	No	72	144
239401	13-425	Solid Top	Polypropylene	White	Poly-Vinyl / Pulp	No		15,000
239273	13-425	Solid Top	Polypropylene	White	Foamed PE	No	72	144
239225	13-425	Solid Top	Polypropylene	White	PTFE / Foamed PE	No	72	144
239425	13-425	Solid Top	Polypropylene	White	PTFE / Foamed PE	No		19,000
W240830	13-425	Solid Top	Polypropylene	White	Bonded PTFE / Silicone	Yes	_	250
W240831	13-425	Solid Top	Polypropylene	White	Bonded PTFE / Silicone	Yes	250	1000
W240840	13-425	Open Top	Polypropylene	White	Bonded PTFE / Silicone	Yes		250
W240841	13-425	Open Top	Polypropylene	White	Bonded PTFE / Silicone	Yes	250	1000
W242710	13-425	Open Top	Polypropylene	Black	Bonded PTFE / Silicone	Yes	_	250
W240848	13-425	Open Top	Polypropylene	Black	Pre-Slit Bonded PTFE / Silicone	Yes	_	250
W240849	13-425	Open Top	Polypropylene	Black	Pre-Slit Bonded PTFE / Silicone	Yes	250	1000
			,, ,, ,, ,, ,, ,, ,, ,, ,, ,, ,, ,, ,,					
242210	15-415	Solid Top	Polypropylene	White	Foamed PE	No	_	200
239202	15-425	Solid Top	Polypropylene	White	Poly-Vinyl / Pulp	No	72	144
239274	15-425	Solid Top	Polypropylene	White	Foamed PE	No	72	144
239226	15-425	Solid Top	Polypropylene	White	PTFE / Foamed PE	No	72	144
W240832	15-425	Solid Top	Polypropylene	White	Bonded PTFE / Silicone	Yes	_	250
W240833	15-425	Solid Top	Polypropylene	White	Bonded PTFE / Silicone	Yes	250	1000
W240842	15-425	Open Top	Polypropylene	White	Bonded PTFE / Silicone	Yes	_	250
W240843	15-425	Open Top	Polypropylene	White	Bonded PTFE / Silicone	Yes	250	1000
W240850	15-425	Open Top	Polypropylene	Black	Pre-Slit Bonded PTFE / Silicone	Yes	_	250
W240851	15-425	Open Top	Polypropylene	Black	Pre-Slit Bonded PTFE / Silicone	Yes	250	1000
239203	18-400	Solid Top	Polypropylene	White	Poly-Vinyl / Pulp	No	72	144
239275	18-400	Solid Top	Polypropylene	White	Foamed PE	No	72	144
242212	18-400	Solid Top	Polypropylene	White	Foamed PE	No	_	200
239227	18-400	Solid Top	Polypropylene	White	PTFE / Foamed PE	No	72	144
242214	18-415	Solid Top	Polypropylene	White	Foamed PE	No	_	200
242216	20-400	Solid Top	Polypropylene	White	Foamed PE	No	_	200
239229	20-400	Solid Top	Polypropylene	White	PTFE / Foamed PE	No	72	144
	20 100	ootta top	i otypropytono				, _	
242217	20-410	Solid Top	Polypropylene	White	Foamed PE	No	_	200
239207	22-400	Solid Top	Polypropylene	White	Poly-Vinyl / Pulp	No	72	144
242218	22-400	Solid Top	Polypropylene	White	Foamed PE	No	_	200
239231	22-400	Solid Top	Polypropylene	White	PTFE / Foamed PE	No	72	144
W240834	22-400	Solid Top	Polypropylene	White	Bonded PTFE / Silicone	Yes	_	100
W240835	22-400	Solid Top	Polypropylene	White	Bonded PTFE / Silicone	Yes	100	500
W240844	22-400	Open Top	Polypropylene	White	Bonded PTFE / Silicone	Yes	_	100
W240845	22-400	Open Top	Polypropylene	White	Bonded PTFE / Silicone	Yes	100	500
			,,,,,,,,,,,,,,,,,,,,,,,,,,,,,,,,,,,,,,,					
239209	24-400	Solid Top	Polypropylene	White	Poly-Vinyl / Pulp	No	72	144
239281	24-400	Solid Top	Polypropylene	White	Foamed PE	No	72	144
242220	24-400	Solid Top	Polypropylene	White	Foamed PE	No	_	200
240805	24-400	Solid Top	Polypropylene	White	Foil / Pulp	No	_	1000
239233	24-400	Solid Top	Polypropylene	White	PTFE / Foamed PE	No	72	144
239433	24-400	Solid Top	Polypropylene	White	PTFE / Foamed PE	No	_	5,500
	24-400	Solid Top	Polypropylene	White	Bonded PTFE / Silicone	Yes	_	100
W240836								
W240836 W240837 W240846	24-400 24-400	Solid Top Open Top	Polypropylene Polypropylene	White White	Bonded PTFE / Silicone Bonded PTFE / Silicone	Yes	100	500

Cat. No.	Cap Size	Cap Style	Cap Material	Color	Cap Liner	Autoclavable	Qty / Pack	Qty / Case
W240847	24-400	Open Top	Polypropylene	White	Bonded PTFE / Silicone	Yes	100	500
242222	24-410	Solid Top	Polypropylene	White	Foamed PE	No	_	200
239211	28-400	Solid Top	Polypropylene	White	Poly-Vinyl / Pulp	No	72	144
239283	28-400	Solid Top	Polypropylene	White	Foamed PE	No	72	144
242224	28-400	Solid Top	Polypropylene	White	Foamed PE	No		200
239235	28-400	Solid Top	Polypropylene	White	PTFE / Foamed PE	No	72	144
242225	28-410	Solid Top	Polypropylene	White	Foamed PE	No	_	200
239284	33-400	Solid Top	Polypropylene	White	Foamed PE	No	72	144
242226	33-400	Solid Top	Polypropylene	White	Foamed PE	No	_	200
239236	33-400	Solid Top	Polypropylene	White	PTFE / Foamed PE	No	72	144
242228	33-430	Solid Top	Polypropylene	White	Foamed PE	No	_	200
239213	38-400	Solid Top	Polypropylene	White	Poly-Vinyl / Pulp	No	_	72
239285	38-400	Solid Top	Polypropylene	White	Foamed PE	No	_	72
239237	38-400	Solid Top	Polypropylene	White	PTFE / Foamed PE	No	_	72
239214	43-400	Solid Top	Polypropylene	White	Poly-Vinyl / Pulp	No	_	72
239286	43-400	Solid Top	Polypropylene	White	Foamed PE	No	_	72
239238	43-400	Solid Top	Polypropylene	White	PTFE / Foamed PE	No	_	72
220207	(5 (00		Dalummaniana	\A/I= :+ -		NI -		70
239287	45-400	Solid Top	Polypropylene	White	Foamed PE	No	_	72
239239	45-400	Solid Top	Polypropylene	White	PTFE / Foamed PE	No	_	72
239216	48-400	Solid Top	Polypropylene	White	Poly-Vinyl / Pulp	No	_	72
239288	48-400	Solid Top	Polypropylene	White	Foamed PE	No	_	72
239240	48-400	Solid Top	Polypropylene	White	PTFE / Foamed PE	No	—	72
239217	53-400	Solid Top	Polypropylene	White	Poly-Vinyl / Pulp	No	_	72
239289	53-400	Solid Top	Polypropylene	White	Foamed PE	No	_	72
239241	53-400	Solid Top	Polypropylene	White	PTFE / Foamed PE	No	_	72
239218	58-400	Solid Top	Polypropylene	White	Poly-Vinyl / Pulp	No	_	72
239290	58-400	Solid Top	Polypropylene	White	Foamed PE	No	_	72
239242	58-400	Solid Top	Polypropylene	White	PTFE / Foamed PE	No	_	72
239291	63-400	Solid Top	Polypropylene	White	Foamed PE	No	24	48
239243	63-400	Solid Top	Polypropylene	White	PTFE / Foamed PE	No	24	48
239443	63-400	Solid Top	Polypropylene	White	PTFE / Foamed PE	No		1,250
239220	70-400	Solid Top	Polypropylene	White	Poly-Vinyl / Pulp	No	24	48
239292	70-400	Solid Top	Polypropylene	White	Foamed PE	No	24	48
239244	70-400	Solid Top	Polypropylene	White	PTFE / Foamed PE	No	24	48
239222	89-400	Solid Top	Polypropylene	White	Poly-Vinyl / Pulp	No	24	48
239494	89-400	Solid Top	Polypropylene	White	Foamed PE	No	_	500
239246	89-400	Solid Top	Polypropylene	White	PTFE / Foamed PE	No	24	48
239446	89-400	Solid Top	Polypropylene	White	PTFE / Foamed PE	No	_	500

Caps & Closures 47

Microlink[®] Screw Caps

- Ideal for use with biological media, volatile solvents, corrosive chemicals and sensitive compounds
- Liner is ultrasonically welded to the cap to eliminate the possibility of glue contamination and bond failure common with autoclaving
- Available in convenient Lab Pack quantities as well as larger Case Packs
- Low-compression-set silicone ideal for the storage of samples for prolonged period of time over wide temperature ranges
- PTFE or polypropylene on the exposed face of the liner imparts an inert, chemical-resistant surface
- Open top caps provide access with a syringe
- Autoclavable



Cat. No.	Cap Size	Cap Style	Cap Material	Color	Cap Liner	Autoclavable	Qty / Case
240250-01	20-400	Solid Top	Polypropylene	White	PP / Silicone / PTFE	Yes	48
240250	20-400	Solid Top	Polypropylene	White	PP / Silicone / PTFE	Yes	600
240251-01	24-400	Solid Top	Polypropylene	White	PP / Silicone / PTFE	Yes	48
240240-01	28-400	Open Top	Polypropylene	White	PP / Silicone / PTFE	Yes	48
240241-01	33-400	Open Top	Polypropylene	White	PP / Silicone / PTFE	Yes	24
240241	33-400	Open Top	Polypropylene	White	PP / Silicone / PTFE	Yes	240
240106	33-430	Solid Top	Polypropylene	Black	PP / Silicone	Yes	50
240112	33-430	Open Top	Polypropylene	Black	PP / Silicone / PTFE	Yes	50
240235-01	38-430	Solid Top	Polypropylene	White	PP / Silicone / PP	Yes	24
240256-01	38-430	Solid Top	Polypropylene	White	PP / Silicone / PTFE	Yes	24
240114	38-430	Open Top	Polypropylene	Black	PP / Silicone / PTFE	Yes	50
240200	70-400	Solid Top	Polypropylene	White	PP / Silicone / PTFE	Yes	12

Septa for Open Top Caps, Autoclavable



Cat. No.	For Cap Size (mm)	Material Qty /	Case
Locking Fla	ange Septa		
240563	33	Chlorobutyl / 50	100
Plain Septa	1		
W240580	8	Red PTFE Faced Silicone	100
W240581A	8	PTFE Faced Silicone	100
W240583A	13	PTFE Faced Silicone	100
W240593	13	PTFE Faced Butadiene	100
W240584A	15	PTFE Faced Silicone	100
W240594	15	PTFE Faced Natural Red Rubber	100
W240585	18	PTFE Faced Silicone	100
W240596	20	ETFE Faced Natural Red Rubber	100
W240586A	20	PTFE Faced Silicone	100
W240587	22	PTFE Faced Silicone	100
W240598A	24	PTFE Faced Semi-Translucent Silicone	100
W240588B	24	PTFE Faced White Silicone	100
W240599	24	PTFE / Silicone / PTFE	100
W240590	33	PTFE Faced Silicone	100
1052665	45	PTFE Faced Silicone for	
		Celstir [®] Sidearm Cap	1

Liquid Scintillation Vial Screw Caps

- Screw caps for WHEATON liquid scintillation vials
- Use as replacement caps or for vials that are provided without caps
- Choose the right size screw cap for your vial
- Select cap and liner material for your application
- Not autoclavable

Cat. No.

241009



240804	22-400	Polypropylene	Metal Foil	1000
241017	22-400	Urea	Metal Foil	1000
240817	22-400	Urea	Polyethylene Disc	1000
240917	22-400	Urea	PE Cone	1000
241317	22-400	Polyethylene	Linerless	1000
240805	24-400	Polypropylene	Foil / Pulp	1000
241018	24-400	Urea	Metal Foil	1000
240818	24-400	Urea	Polyethylene Disc	1000

Polypropylene Screw Cap and Pour Ring

- Replacement caps for Lab 45[™] media bottles
- 45mm screw thread
- Inner sealing ring
- Available with liner and center hole
- Autoclavable

Cat. No.	Color	Description	Qty / Case
240726	White	Cap with Inner Sealing Ring	12
240726-03	Red	Cap with Inner Sealing Ring	12
240726-04	Blue	Cap with Inner Sealing Ring	12
240736	White	Cap without Inner Sealing Ring	12
240740	White	Cap with PTFE Faced Silicone Liner	12
240746	White	Cap with Center Hole	12
240756	_	Polypropylene Pour Ring	12



Polybutylene Terephthalate Screw Cap

- With PTFE faced silicone liner
- 45mm screw thread
- Withstands temperatures up to 200°C
- Autoclavable

Cat. No.	Description	Cap Size	Qty / Case
240750	PBT Screw Cap	45mm	10
240760	ETFE Pour Ring	_	10

Screw Cap, Polypropylene Pour Ring & Lyophilization Stopper

WHEATON® MEDIA BOTTLES

WHEATON Media Bottles can be used for storage as well as mixing and sampling. These bottles are manufactured from WHEATON 400 borosilicate glass that conforms to USP Type I requirements and has a low alkali content to help prevent changes in pH.

- > 100 2000mL sizes
- > Available in clear or amber borosilicate glass
- > Black phenolic or white polypropylene caps with 33mm or 45mm screw threads
- > Variety of cap liners available



Glass Filled PP Screw Cap

- Open top polypropylene (PP) glass-filled cap
- Provides greater heat resistance than other PP caps
- PTFE / silicone septa bonded to cap
- Ideal for EPA samples

Cat. No.	Cap Size	Qty / Pack	Qty / Case
W224600	24-400	100	200

I-Loc[™] Closure

240676-04

240676-05

- For use with Screw Neck Diagnostic Bottles
- Advantages of an aluminum seal with the convenience of a screw cap
- Polypropylene screw cap with gray bromobutyl / 50 stopper



Case

100 100

100

100

100

Autoclavable
 Cat. No.
 Cap Size
 Color
 240676-01
 20-400
 Black
 240676-02
 20-400
 White
 240676-03
 20-400
 Red

20-400

20-400



Blue

Yellow

Polypropylene Screw Cap

- Unlined for use with WHEATON Glass Diagnostic Bottles
- Solid or open top screw caps
- Use with thin-flange lyophilization stoppers sold separately
- Five colors available
- Autoclavable

Cat. No.	Cap Size	Cap Style	Color	Qty / Case			
240706-01	20-400	Solid Top	Black	300			
240706-02	20-400	Solid Top	White	300			
240706-04	20-400	Solid Top	Blue	300			
240706-05	20-400	Solid Top	Yellow	300			
240716-01	20-400	Open-Top	Black	300			
240716-02	20-400	Open-Top	White	300			
240716-03	20-400	Open-Top	Red	300			
240716-04	20-400	Open-Top	Blue	300			
240716-05	20-400	Open-Top	Yellow	300			
Thin-Flange Ly	Thin-Flange Lyophilization Stopper						
224100-203	20mm	Thin-Flange	Gray	300			
W224100-190	20mm	Snap-on Thin-Flange	Gray	1000			

Polypropylene Screw Cap, Linerless

- Use these caps with WHEATON Leak Resistant Narrow Mouth Bottles
- Available in natural, white, red, blue and green



0 I N	0 0	<u></u>			0, /0
Cat. No.	Cap Size	Color	Autoclavable	Qty / Pack	Qty / Case
239501	13-425	Natural	Yes	12	72
239501-02	13-425	White	Yes	12	72
239501-03	13-425	Red	Yes	12	72
239501-06	13-425	Green	Yes	12	72
239506	20-410	Natural	Yes	12	72
239506-02	20-410	White	Yes	12	72
239506-03	20-410	Red	Yes	12	72
239506-04	20-410	Blue	Yes	12	72
239506-06	20-410	Green	Yes	12	72
239510	24-410	Natural	Yes	12	72
239510-02	24-410	White	Yes	12	72
239510-03	24-410	Red	Yes	12	72
239510-04	24-410	Blue	Yes	12	72
239510-06	24-410	Green	Yes	12	72
239512	28-410	Natural	Yes	12	48
239512-02	28-410	White	Yes	12	48
239512-04	28-410	Blue	Yes	12	48
239512-06	28-410	Green	Yes	12	48
00054/					
239516	38-430	Natural	Yes	12	72
239516-02	38-430	White	Yes	12	72
239516-03	38-430	Red	Yes	12	72
239516-04	38-430	Blue	Yes	12	72

Snap Cap

- Use these caps with WHEATON Snap Cap sample bottles
- All sizes have tabs for easy removal
- Natural low density polyethylene

Cat. No.	Cap Size (mm)	Qty / Case
242612	22	200
242615	30	200
242616	34	200
242619	45	200









An Array of Tools for the Biological Sciences

Cell Culture

DWK Life Sciences has a long history of providing laboratory to production glassware and equipment. Quality is paramount in our manufacturing and performance is principal in the design. From sample preparation to storage and adherent cell culture to suspension culture, DWK Life Sciences understands the life sciences and their importance to all of us.

Highlights

- Industry standard tissue grinders and staining ware
- Roller culture equipment and Incubators designed to perform with production precision
- Spinner flasks and magnetic stirrers for multiple applications and scales
- Turn key bioreactor systems; autoclavable, customizable, suspension culture systems

Cell Culture

>	Bench-Top Systems	59-60
>	CELLine [™] Bioreactors	53
>	Culture Flasks	66
>	Culture Tubes	65
>	Erlenmeyer Shake Flasks	54, 66
>	Homogenizers	57
>	Hybridization Bottles	65
>	Incubators	58
>	Magnetic Stirrers	59
>	Roller Apparatus	55-56
>	Roller Bottles	57
>	Spinner Flasks	67
>	Staining Ware	61-62
>	Tissue Grinders	63-65



CELLine[™] Bioreactors

Our CELLine flasks are designed to enhance small scale bio-production for antibody and protein generation. Conventional *in vivo* or *in vitro* cell culture methods can be laborious, may have low cell density and require significant purification. CELLine flasks address these three areas of limitation observed in static tissue culture flasks.

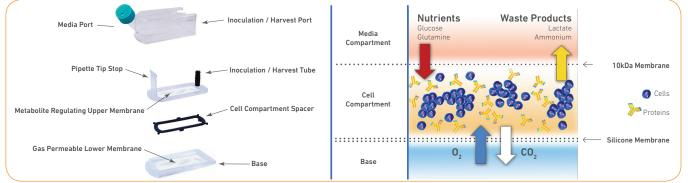
How does the CELLine Flask Work?

Media Compartment – The media compartment allows for bulk storage of cell culture growth medium. This reduces the media refreshing requirement significantly as the media compartment is fifty times the size of the cell compartment.

Metabolite Regulating Upper Membrane – The upper dialysis membrane has a 10 kDa cut off limit. This regulates the flow of metabolites to and from the cell compartment and retains all proteins in the cell compartment.

Cell Compartment – The cell compartment provides the ideal area to inoculate and achieve high density cultures. The compartment concentrates cells, their products, and limits the requirement for any exogenous growth factors.

Gas Permeable Lower Membrane – With static cultures, gas transfer rates can be the limiting factor in high density cultures. The CELLine flask places the cells directly against the gas permeable membrane to achieve optimal levels of oxygen and carbon dioxide.



Note: Exploded view of device; unit is packaged fully assembled

Cat. No.	Flask Type	Culture Type	Media (mL) Compartment Size	Cell (mL) Compartment Size	Qty / Case
WCL1000-1	CELLine 1000	Suspension	1000	15	1
WCL1000-3	CELLine 1000	Suspension	1000	15	3
WCL1000AD-1	CELLine 1000-AD	Adherent	1000	15	1
WCL1000AD-3	CELLine 1000-AD	Adherent	1000	15	3
WCL0350-1	CELLine 350	Suspension	350	5	1
WCL0350-5	CELLine 350	Suspension	350	5	5

Benefits of CELLine Flask

- Disposable and ready-to-use
- High cell density and high product concentration
- Reduces operation time
- Decreases use of consumables
- Cost-efficient, space saving, and stackable
- No additional equipment required for operation



WHEATON Erlenmeyer Shake Flasks

WHEATON Erlenmeyer Flasks are manufactured with virgin, optically clear, non-leaching LEXAN resin that retains clarity after gamma irradiation. The flasks are certified pyrogen-, DNase- and RNase-free and are packaged particulate free and wrapped in an easy tear, sterile bag. WHEATON Flasks are ideal for all suspension cell cultures, including baculovirus, microbial and algae cultures, as well as media preparation, storage and all related applications. WHEATON Flasks fit all standard shaking incubator systems and can be placed on any platform. In addition, DWK Life Sciences offers Shaker Flask Clamps for use with our flasks.

Benefits of WHEATON Erlenmeyer Flasks:

- Ideal replacement for glass and other Erlenmeyer / Shaker Flasks
- Patented DuoCAP* allows sterile air exchange or a leak resistant seal
- Minimize oxidation or pH shifts
- Perform aerobic/anaerobic culture
- Available with septum cap for pathogen containment
- Re-autoclavable, reusable
- Individually packed in easy tear bags
- Sterile to SAL 10⁻⁶
- Available with a flat or baffled base
- Baffled base flasks are ideal when increased levels of oxygenation and mixing are required

		125mL	250mL	500mL	1L (1000mL)	2L (2000mL)	3L (3000mL)
Flat	Base	WPFPC0125S	WPFPC0250S	WPFPC0500S	WPFPC1000S	WPFPC2000S	WPFPC3000S
Baffle	d Base	WPFBC0125S	WPFBC0250S	WPFBC0500S	WPFBC1000S	WPFBC2000S	WPFBC3000S
Closur	re Size	38-430	38-430	38-430	53B	53B	69B
Units	/Pack	24	12	12	6	6	3

WHEATON Shaker Clamps

WHEATON Polypropylene Shaker Flasks Clamps are carefully engineered to provide both clipping elasticity and motion resistance in one product. WHEATON Shaker Clamps feature a non-scratch design and are offered in a standard blue color accompanied by stainless steel screws and washers. The Clamps fit all industry standard shaking incubators and are autoclavable for reuse.

Cat. No.	WPSFC2000	WPSFC1000	WPSFC0500	WPSFC0250	WPSFC0125
Size	2000mL	1000mL	500mL	250mL	125mL
Height (mm)	89.57	74.5	63.14	57.63	51.17
Diameter (mm)	169.1	143.9	111.6	90.4	74.72















Move flask to shaker incubator.



Cell Culture

WHEATON Standard Roller



WHEATON R2P[®] 2.0 Roller Apparatus



Main Screen



Bottle Speed



Factory Setup



Profile



Temperature Alarm

Refer to page 146 for plug styles.

د**(۱۲**

- Smooth ramping digitally controlled rotation accurate to 0.01 RPM
- Maintenance free precision brushless motor
- Bright LCD display for easy operation
- Multiple decking and capacity configurations available for process flexibility
- See page 55 for additional options

Specifications

•	r speeds available):0.25-8.1 RPM
	Up to 550mm 0.01 RPM
Drive:	Belt Driven
Motor Type:	Brushless DC
Rotation Direction:	. Clockwise and Counter-Clockwise
Options:F	Rotation Alarm and Battery Backup
Remote Communication:	Dry Contact Relay
Humidity:	
Operating Temperature:	10 to 40°C
Electrical:	100-240 VAC, 50/60 Hz, 35W

- Robust touch screen interface that is easy to view from a distance
- Readily recognized icons for intuitive navigation
- Digitally controlled maintenance free motor accurate to 0.01 RPM
- Capable of remote interface and monitoring through SCADA systems
- Multiple decking and capacity configurations available for process flexibility
- See page 55 for additional options

Top Mount Available

NEW touch screen functionality

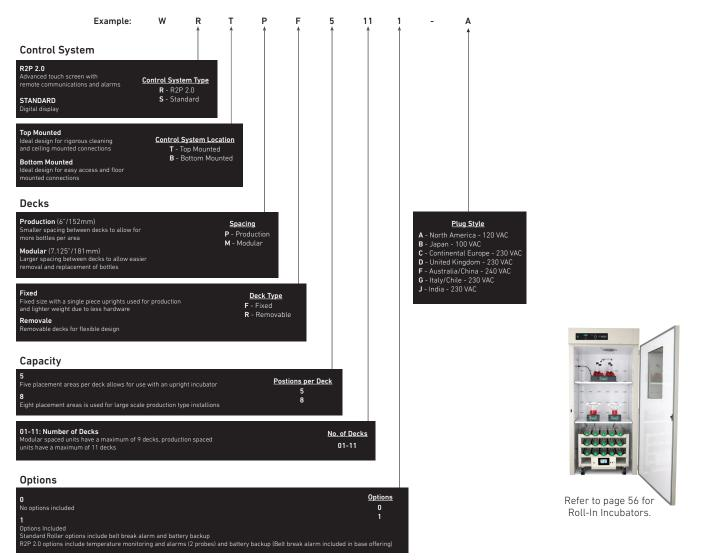
Specifications

sitions	
10115	
1 RPM	
1 RPM	
Driven	
ess DC	
luded	
ackup	
Yes,	
RS422	
o 31°C	
o 40°C	
z, 35W)
	1 RPM 1 RPM Driven ess DC bocking cluded ackup Yes, RS422 b 31°C b 40°C

55

Ordering Information

DWK Life Sciences specializes in standard and customized roller apparatus units. The part numbering system below allows for the configuration of a standard system. The main components that make up a unit include the control system, the size and type of roller bottle decks and system options. There is also a table below listing the most commonly used roller apparatus. If you have any questions about custom bottle sizes, rotation speeds or standard systems do not hesitate to contact your DWK Life Sciences representative.



Part Numbers and Sizing Information for Most Common Systems

Part Number	# Positions	# Decks	Width (in / cm)	Depth (in / cm)	Height (in / cm)	Weight (lb / kg)	# of Bottle Positions	Control System
Bottom Drive Product		II DECKS				(15 / Kg)		controt System
WRBPR5010-A	5	1	31 / 79	25 / 63	14/35	52/24	5	R2P 2.0
WRBPR5030-A	5	3	31 / 79	25 / 63	26 / 65	85/39	15	R2P 2.0
WRBPF5110-A	5	11	31 / 79	25 / 63	74 / 187	217 / 99	55	R2P 2.0
WRBPF8110-A	8	11	47 / 120	25 / 63	74 / 187	360 / 167	88	R2P 2.0
Bottom Drive Modula	r Spacing							
WRBMR5010-A	5	1	30 / 76	25 / 63	14/34	70 / 32	5	R2P 2.0
WSBMR5010-A	5	1	30 / 76	25 / 63	14/34	70 / 32	5	Standard
WRBMR5030-A	5	3	30 / 76	25 / 63	29 / 74	112 / 51	15	R2P 2.0
WSBMR5030-A	5	3	30 / 76	25 / 63	29 / 74	112 / 51	15	Standard
WRBMR5070-A	5	7	30 / 76	25 / 63	57 / 145	196 / 89	35	R2P 2.0
WSBMR5070-A	5	7	30 / 76	25 / 63	57 / 145	196 / 89	35	Standard
WRBMR5090-A	5	9	30 / 76	25 / 63	71 / 179	238 / 108	45	R2P 2.0
WSBMR5090-A	5	9	30 / 76	25 / 63	71 / 179	238 / 108	45	Standard
Top Drive Production	Spacing							
WRTPF5110-A	5	11	31 / 79	25 / 63	75 / 190	250 / 113	52	R2P 2.0
WSTPF5110-A	5	11	31 / 79	25 / 63	75 / 190	250 / 113	52	Standard
WRTPF8110-A	8	11	47 / 120	25 / 63	75 / 190	350 / 159	86	R2P 2.0
WSTPF8110-A	8	11	47 / 120	25 / 63	75 / 190	350 / 159	86	Standard

Roller Options Information

Rotation Alarm (Included with R2P 2.0) - The rotation alarm employs two magnetic sensors to ensure that all main pulleys are rotating on the unit. This is included on all R2P 2.0 Roller Apparatus.

Battery Backup – The battery backup protects cells during transport, processing and power outages. The unit automatically and seamlessly switches over to battery power to provide rotation for 12 – 24 hours. Bottom mounted control systems house larger, longer lasting batteries.

Temperature Monitoring / Alarm Option (R2P 2.0 Only) – This option includes two precision temperature probes for real time temperature monitoring and deviation alarms. The temperature is displayed on the touch screen, screen saver for quick confirmation of optimal operating conditions.

WHEATON Field Installation Options Packages

Cat. No.	System
W348890V2	Standard Roller Top Drive System Options
	with Rotation Alarm and Battery Backup
W348891V2	Standard Roller Bottom Drive System Options
	with Rotation Alarm and Battery Backup
W348892V2	R2P 2.0 Roller Top Drive System Options with Battery
	Backup and Temperature Sensors
	(Rotation Alarm is already included with unit)
W348893V2	R2P 2.0 Roller Bottom Drive System Options with
	Battery Backup and Temperature Sensors
	(Rotation Alarm is already included with unit)

Please contact your DWK Life Sciences representative for information regarding retrofits, modifications, custom systems and deck kits for existing systems.

Deck Kit



Deck Kit For Modular Spaced Systems – The deck kit is designed for modular systems with removable decks. These are kits designed for customer installation.

Deck Kit For Production Spaced Systems – The deck kit is designed for production systems with removable decks. These are kits designed for customer installation.

Cat. No.	Description	Qty / Case
W348887	5 position deck, 7 1/8" Deck Spacing	1
W348889	5 position deck, 6 " Deck Spacing	1

Power Homogenizer and Overhead Stirrer

- Dual purpose unit for use with tissue grinders or impellers
- Adjustable speed ranging from 300 5000 RPM under load
- Adjustable connector accepts stainless steel shafts up to 0.3125" (7.9mm) in diameter
- Aluminum rod and clamp included for unit mounting
- Electrical Requirements: 120 VAC, 50/60 Hz, 50 watts
- Dimensions: 4.5" x 5" x 12" (11.5 x 13 x 30cm)
- Weight: 6lbs (2.7kg)

Cat. No.	Description	Qty/Case
903475	Complete Unit	1

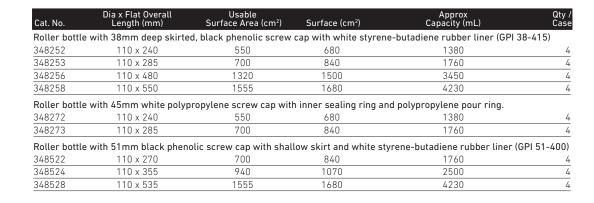
Accessories

C

Cat. No.	Description	Qty/Case
905275	Swivel Blade Paddle, Stainless Steel	1
905462	Extension Rod, 0.25" x 6" (6.3 x 153mm), Stainless Steel	1
905465	Extension Rod, 0.25" x 12" (6.3 x 305mm), Stainless Stee	l 1
905475	Extension Sleeve for 0.25" (6.3mm), Stainless Steel	1

Roller Bottles

- Specifically designed for adherent cell roller culture
- Withstands repeated wet or dry sterilization cycles
- Borosilicate glass conforms to USP Type I and ASTM E 438 Type I, Class A requirements
- Available with different cap configurations



Cell Culture

Standard Incubator





- Compatible with:
- Production-spaced R2P 2.0 and Standard rollers with up to 11 decks
- Modular-spaced R2P 2.0 and Standard rollers with up to 9 decks
- User configurable shelving system and roller apparatus guide tracks (shelving sold separately)
- USB port and analog 4-20mA jack included for data logging temperature levels
- Designed for temperature uniformity
- Dry contact alarm port available for communicating alarm activation instances
- Large viewing window with an option for dual windows

Specifications	~
Capacity:	t
Interior Dimensions (W×D×H): .34.7 x 26 x 75" (88.1 x 66.0 x 190.5 cm)
Exterior Dimensions(W×D×H): 42 x 32.4 x 88" (106.7 x 82.3 x 223.5cm)
Control:Microprocessor Controlled ±0.1°C	2
Temperature Range:8°C Above Ambient to 70°C	2
Temperature Uniformity: Forced Air Circulation ±0.8°C at 37°C	2
Electrical:100-240 VAC, 50/60 Hz, 12A-8A	4
Shelving:	۱
Interior Electrical Outlet:1 (Chamber Ceiling)
Net Weight:)
Shipping Weight:)

Cat. No.	Plug Style	Voltage	Qty
W753681	North America	120 VAC	1
W753681-B-E	Japan	100 VAC	1
W753685-C-E	Continental Europe	230 VAC	1
W753685-D-E	United Kingdom	230 VAC	1
W753685-F-E	Australia / China	230 VAC	1
W753685-G-E	Italy / Chile	230 VAC	1
W753685-J-E	India	230 VAC	1

Refer to page 146 for plug styles.

Incubator Shelves (Not Supplied with Incubators)

Cat. No. Description		Qty
753685	Painted Shelf for Standard	1
WI056028	Stainless Steel Shelf for CO ₂	1

CO₂ Incubator



- Compatible with:
 - Production-spaced R2P 2.0 and Standard rollers with up to 11 decks
 Modular-spaced R2P 2.0 and Standard rollers with up to 9 decks
- Infrared sensor technology to maintain 0 to 20% CO₂ concentration
- Stainless steel interior
- User configurable shelving system and roller apparatus guide tracks (shelving sold separately)
- USB port and analog 4-20mA jack included for data logging temperature and CO₂ levels
- Dry contact alarm port available for communicating alarm activation instances
- Designed for temperature uniformity
- Large viewing window with an option for dual windows

/	Specifications
	Capacity:
	Interior Dimensions(W×D×H): 35 x 26 x 75.5" (88.9 x 66 x 191.7 cm)
	Exterior Dimensions(W×D×H): .42.5 x 34.5 x 89" (108 x 87.6 x 226 cm)
	Control: Microprocessor controlled ±0.1°C
	Temperature Range:
	Temperature Uniformity:Forced Air Circulation ±0.5°C at 37°C
	Electrical:15A-10A
	CO ₂ Range:0-20%
	CO ₂ [°] Sensor: IR
	CO ₂ Rate:<5min (Recovery)
	CO ₂ [°] Connection: 14" (6.35mm) Hose Barb
	CO2 Inlet pressure:
	Jacket Type:Air
	Shelving:
	Interior Electrical Outlet:1 (Chamber Ceiling)
	Net Weight:574lb (260.4kg)
	Shipping Weight:682lb (309.4kg)

Cat. No.	Plug Style	Voltage	Qty
WI057608	North America	120 VAC	1
WI057608-C-E	Continental Europe	230 VAC	1
WI057608-D-E	United Kingdom	230 VAC	1
WI057608-F-E	Australia / China	230 VAC	1
WI057608-J-E	India	230 VAC	1

Refer to page 146 for plug styles.

59

ŰŲĽ

Micro-Stir® Magnetic Stirrer & BioStir® Magnetic Stirrers

Micro-Stir® Magnetic Stirrer

- Ideal for low speed shear sensitive mixing
- 5-200 RPM, single and four place units
- Programmable, remote control and alarm capable



Cat. No.	Description	Qty /
W900700-[]	Single Place Micro-Stir®	
W900701-[]	Four Place Micro-Stir®	

Refer to page 146 for plug styles when ordering.

BioStir[®] Magnetic Stirrer

 Ideal for general mixing and difficult to dissolve solutes



Programmable, remote control and alarm capable



Description	Qty / Case
Single Place BioStir®	1
Four Place BioStir®	1
	Single Place BioStir®

Constitutions

Refer to page 146 for plug styles when ordering.

	Specifications
Electrical:	
Operating Voltage:	
	Class 2
Environmental:	
Operating Temperature:	15° to 40°C
Humidity:	80% up to 31°C, 50% at 40°C
Altitude Limit:	
Operating Speed:	
	5-200 RPM
Maximum Flask Size:	
Dimensions: H x W x D	
Single Place:	
Four Place:	4 x 15.5 x 17.5" (10.2 x 39.4 x 44.5cm)
Weight:	
Four Place:	

Remote Control Unit

- Ideal for sensitive procedures or difficult to reach areas
- Same interface layout as Micro-Stir^{*} and BioStir^{*} stirrers
- Slim communication cord; no power cord required

3	• REAL
3	WHEATON

Cat. No.	Description	Qty / Case
W900704	Remote Control	1

Bench-Top Systems – Mini-Bottle

- Allows for serum and media bottles as well as culture tubes
- For cell cultivation or staining procedures
- Accommodates bottles 38 to 60mm in diameter and 240mm long
- Deck kits available to double or triple capacity



Shown with Additional Deck Kit

Specifications

	opeenieutions
1	Capacity:
	Bottle Speed:
	Bottle Diameter:
	Bottle Length:Up to 240mm
	Weight:
	Dimensions: W x D X H12.25 x 12.75 x 7.125" (32 x 32.5 x 18cm)
	Humidity:
	Operating Temperature:10 to 40°C
	Electrical:

Cat. No.	Plug Style	Voltage	Qty / Case
W348923-A	North America	120 VAC	1
W348923-B	Japan	100 VAC	1
W348923-C	Continental Europe	230 VAC	1
W348923-D	United Kingdom	230 VAC	1
W348923-F	Australia / China	240 VAC	1
W348923-G	Italy / Chile	230 VAC	1
W348923-J	India	230 VAC	1

Refer to page 146 for plug styles when ordering.

Additional Deck Kit



Cat. NO.	Description	uty / Case
W348920-CH	Deck Kit for Mini Bottle Bench-Top Roller Rack	. 1

Bench-Top Systems – Small Bottle

- Allows for use with glass or plastic roller bottles
- For cell cultivation research and pilot applications
- Accommodates two bottles 75 to 121mm in diameter and 290 mm long
- Deck kits available to double or triple capacity



Specifications

(Capacity:2-6 Positions	
	Bottle Speed:0.1-3.8 RPM (110mm diameter bottle)	
	Bottle Diameter:	
	Bottle Length:Up to 290mm	
	Weight:	
	Dimensions: W x D X H12.25 x 12.75 x 7.125" (32 x 32.5 x 18cm)	
	Humidity:	
	Operating Temperature:	
	Electrical:)

Cat. No.	Plug Style	Voltage	Qty / Case
W348924-A	North America	120 VAC	1
W348924-B	Japan	100 VAC	1
W348924-C	Continental Europe	230 VAC	1
W348924-D	United Kingdom	230 VAC	1
W348924-F	Australia / China	240 VAC	1
W348924-G	Italy / Chile	230 VAC	1
W348924-J	India	230 VAC	1

Refer to page 146 for plug styles when ordering.

Additional Deck Kit



Cat. No.	Description	Qty / Case
W348930-CH	Deck Kit for Small Bottle Bench-Top Roller Ra	ck 1



Staining Dish, 10-20 Slide Unit

- This 20-slide unit is the standard for manual staining procedures
- The removable glass slide rack has an open bottom to facilitate rapid immersion and drainage, reducing carryover
- The rack holds 10 single slides, 19 slides arranged alternately straight across and diagonally, or 20 slides back-to-back of standard size: 3" x 1" (75 x 25mm), 3" x 1-1/2"

(75 x 38mm) and 3" x 2" (75 x 51mm) sizes

- Manufactured from soda-lime glass
- Approximate inside bottom dimensions (mm): 91 L x 71 W x 60 D

Cat. No.	Description	Qty / Case
900200	Complete (Dish, Cover, Rack, Handle)	6
900201	Dish	3
900202	Cover	3
900203	Dish and Cover	3
900204	Glass Slide Rack	3
900205	Handle	6

Staining Dish, 10-20 Slide Unit



- Designed for staining 3" x 1" (75mm x 25mm) microscope slides
- Holds 10 single slides, or 19 slides arranged alternately straight across and diagonally, or 20 slides back-to-back
- Manufactured from soda-lime glass
- Approximate inside bottom dimensions (mm): 75 L x 55 W x 35 D

Cat. No.	Description	Qty / Case
900170	Staining Dish, with Cover	6

Staining Dish, 16-40 Slide Unit

- These mix-and-match components offer greater flexibility in meeting your requirements
- This staining dish accommodates 16, 20 and 30 slide racks
- It holds slides sizes 3" x 1" (75mm x 25mm), 3" x 1-1/2" (75mm x 38mm), and 3" x 2" (75mm x 51mm)
- Manufactured from soda-lime glass
- Approximate inside bottom dimensions (mm): 121 L x 90 W x 66 D



Cat. No.	Description	Qty / Case
900303	Dish and Cover	6
900301	Dish	3
900302	Cover	3
900234	30-Slide Rack Stainless Steel with Hinged Handle	e 3
900254	16-32 Slide Rack, Glass	3
900304	20-40 Slide Rack, Glass	3

Staining Dish, 50-Slide Unit



- This slotted rack holds 50 microscope slides, sizes 3" x 1" (75mm x 25mm), 3" x 1-1/2" (75mm x 38mm), and 3" x 2" (75mm x 51mm)
- The rack is made of non-tarnishable stainless steel that is resistant to staining solutions
- The handle is permanently attached, but hinged to permit closure of the dish and easy insertion and removal of the microscope slides
- Manufactured from soda-lime glass
- Approximate inside bottom dimensions (mm): 185 L x 88 W x 78 D

Cat. No.	Description Qty / Ca	ase
900400	Complete (Dish, Cover, and Rack)	6
900401	Dish	3
900402	Cover	3
900403	Dish and Cover	3
900404	50-Slide Stainless Steel Rack, with Handle Attached	3

Staining Dish, 8-16 Slide Unit

- It holds 8 individual 3" x 1" (75mm x 25mm) slides or, if necessary, 16 slides back-to-back
- Includes glass lid
- This Hellendahl-type dish can be used for
- staining or as a TLC developing chamber
 Manufactured from soda-lime glass
- Manufactured from soda-lime glass
- Approximate inside bottom dimensions (mm): 76 L x 25 W x 75 D

Cat. No.	Description	Qty / Case
900630	Staining Dish	6

Columbia Jar for Cover Slips

- These staining jars hold up to 4 cover slips 17-23mm wide, and up to 30mm long
- Longer cover slips can be accommodated if the cap is removed
- The jar includes a 43-400 white polypropylene screw cap with a PTFE coated polyethylene liner
- Manufactured from soda-lime glass
- In addition to staining applications, Columbia Jars can be used for cleaning cover slips, as well as coating them with materials such as poly-lysine or silane

Cat. No.	Description	Qty / Case
W900180	Columbia Jar & Cap	1
W900180-6	Columbia Jar & Cap	6



62

Coplin Staining Jar, 5-10 Slide Unit

- This unit holds ten 3" x 1" (75mm x 25mm) slides, back-to-back that extend above the opening so you can manipulate them without using forceps
- Polypropylene screw cap
- The screw cap is made of linerless white polypropylene to reduce solvent evaporation and spills during storage
- Cap is not intended for use with slides in jar
- The unit has a rectangular base and holds approximately 55mL
- Manufactured from soda-lime glass
- Approximate inside bottom dimensions (mm): 26 L x 26 W x 70 D

Cat. No.	Description	Qty / Case
900520	Coplin Jar with PP Screw Cap	6
900522	Replacement Cap, 58-400	6

Coplin Staining Jar, 5-10 Slide Unit, with Screw Cap

- It holds five single 3" x 1" (75mm x 25mm) slides vertically, or 10 slides back-to-back
- This unit is used for staining slides, or as a developing chamber for thin-layer chromatography



- The screw cap is made of linerless white polypropylene to reduce solvent evaporation
- The unit has a rectangular base and holds approximately 60mL
- Manufactured from soda-lime glass
- Approximate inside bottom dimensions (mm): 26 L x 26 W x 90 D

Cat. No.	Description	Qty / Case
900570	Complete	6
900522	Replacement Cap, 58-400	6

Coplin Staining Jar, 5-10 Slide Unit

It holds five single 3" x 1" (75mm x 25mm) slides vertically, or 10 slides back to back, and holds approximately 65mL
 This popular staining jar has heavy glass walls



- and a broad base for increased stabilityManufactured from soda-lime glass
- Approximate inside bottom dimensions (mm): 28 L x 26 W x 92 D

Cat. No.	Description	Qty / Case
900470	Coplin Jar with Glass Cover	6

Coplin Staining Jar, 5-10 Slide Unit

- The chamber is designed with an extra tall lid to accept 5 single 25mm x 75mm and 25mm x 100mm slides or 10 slides back-to-back
- Extra tall lid accommodates 100mm slides
- Manufactured from soda-lime glass
- Approximate inside bottom dimensions (mm): 28 L x 26 W x 92 D

Cat. No.	Description	Qty / Case
276840	Staining Jar with Lid	6

Staining Jar, 8-10 Slide Unit

- The jar holds 8 single 3" x 1" (75mm x 25mm) slides vertically or 16 slides back-to-back
- This jar's wide top is designed for convenience in transferring slides, making it especially suitable for staining slides that are inscribed on one end
- Manufactured from soda-lime glass
- Approximate inside bottom dimensions (mm): 47 L x 26 W x 85 D

Cat. No.	Description	Qty / Case
900620	Staining Jar with Cover	6

Slide Grip

- Polypropylene grip allows for easy and safe transfer of five slides to other containers for staining
- containers for staining
 Fits into WHEATON Coplin staining jars (900570, 900470, 276840)

17	
BHA A	111
-	

Cat. No.	Description	Qty / Case
900575	Slide Grip	2

Boerner Micro Test Slide

- Ideal for Boerner-Jones-Lukens microflocculation test
- This slide is used for procedures involving 0.01 to 0.15mL of fluid
- The slide has 10 cells in two rows of five each
- Each cell is 2.5mm deep and is designed to produce flattened drops of uniform depth
- Manufactured from soda-lime glass

Cat. No.	Description	Dimensions L x W (mm)	Qty / Case
798550	Boerner Micro Test Slide	e 109 x 58	12

Mounting Media / Balsam Bottle

- This bottle, manufactured from soda-lime glass, is ideal for applying mounting media
- It comes with a glass applicator rod and a glass cap, which is ground to the shoulder of the bottle to form a seal

Cat. No.	Size (mL)	Dia. x H (mm)	Qty / Case
208890	100	75 x 100	6

Alcohol Burner

- Glass cap is used to reduce evaporation of alcohol when not in use
- This burner, manufactured from soda-lime glass, is designed for use with isopropyl or denatured ethyl alcohol
- Its low-heat flame is well suited for microscopy purposes
- The unit is supplied with a ground glass cap
- The reservoir holds 100mL of alcohol

Cat. No.	Description	Dia. x H (mm)	Qty / Case
237070	Alcohol Burner	75 x 100	6
Replacemen	t Parts		
237071	Wick, 0.25" Dia x 6" L	—	25
237072	Cork Stopper Assembly	y —	10



Dounce Tissue Grinder

- Retains high percentage of cell nuclei and mitochondria in soft tissues or from cell cultures
- Made from WHEATON 33 low extractable borosilicate glass
- Mortar has large reservoir and pouring lip making decanting easy
- Pestle ball encircled in liquid avoids heat build-up by reducing friction
- Contains both loose and tight pestles
- Loose pestle clearance range: 0.089-0.14mm
- Tight pestle clearance range: 0.025-0.076mm
- Unit can be autoclaved / sterilized to prevent cross contamination between samples

Cat. No.	Size (mL)	Mortar, OD x Length*	Overall Length*	Qty / Case
357538	1	11 x 48	125	2
357542	7	13 x 82	175	2
357544	15	22 x 94	210	2
357546	40	32 x 140	285	2

* measurement in mm

Tenbroeck Tissue Grinder

- Ideal for grinding liver, intestine and heart tissue
- Hollow pestle can be packed with ice and mortar contains expanded reservoir and pouring lip for easy decanting



- Made from WHEATON 33 low extractable borosilicate glass
- Components are interchangeably ground eliminating need to keep parts matched during cleaning
- Unit can be autoclaved / sterilized to prevent cross contamination between samples
- Pestle clearance range: 0.09 0.16mm

Cat. No.	Size (mL)	Mortar, OD x Length*	Overall Length*	Qty / Case
357421	1	11 x 48	140	2
357422	2	11 x 50	140	2
357424	7	16 x 82	190	2
357426	15	22 x 94	250	2
357428	40	32 x 140	320	2

* measurement in mm

Dounce Dura-Grind[™] Tissue Grinder

- Precision machined from number 316 stainless steel provides a rugged alternative to glass Dounce tissue grinders
- Single pestle and mortar are supplied as a matched set to exacting tolerance of 0.013mm
- Smooth pestle action requires less effort than glass tissue grinders
- Mortar has a flat bottom allowing it to stand upright
- Unit cannot be autoclaved / sterilized

Cat. No.	Size (mL)	Mortar, OD x Length*	Overall Length*	Qty / Case
357572	7	35 x 114	171	1
357574	15	35 x 114	171	1
357576	40	44 x 114	171	1

* measurement in mm

Potter-Elvehjem Tissue Grinder

- PTFE pestle tip with 6.3mm diameter stainless steel rod can be used with power homogenization for soft tissue such as brain or liver
- Mortar made from WHEATON 33 low extractable borosilicate glass
- Components are interchangeable eliminating need to keep parts matched during cleaning
- Unit can be autoclaved / sterilized to prevent cross contamination between samples
- For added safety during power homogenization use safety coated tissue grinders
- Pestle clearance range: 0.1 0.15mm

Cat. No.	Size (mL)	Mortar, OD x Length*	Overall Length*	Qty / Case
358029	2	11 x 45	203	2
358034	5	13 x 66	219	2
358039	10	16 x 74	219	2
358044	15	19 x 84	219	2
358049	30	24 x 118	266	2
358054	55	30 x 130	266	2

Replacement Parts

Replacement	Fails	
358028	2mL Mortar	2
358033	5mL Mortar	2
358038	10mL Mortar	2
358043	15mL Mortar	2
358048	30mL Mortar	2
358053	55mL Mortar	2
358026	2mL Pestle	2
358031	5mL Pestle	2
358036	10mL Pestle	2
358041	15mL Pestle	2
358046	30mL Pestle	2
358051	55mL Pestle	2

* measurement in mm

Potter-Elvehjem Safe-Grind® Tissue Grinder


- Exterior plastic coated glass mortar provides greater safety during power homogenization
- PTFE pestle tip with 6.3mm diameter stainless steel rod can be used with power homogenization for soft tissue such as brain or liver
- Mortar made from WHEATON 33 low extractable borosilicate glass
- Components are interchangeable eliminating need to keep parts matched during cleaning
- Unit can be autoclaved / sterilized to prevent cross contamination between samples
- Pestle clearance range: 0.1 0.15mm

Cat. No.	Size (mL)	Mortar, OD x Length*	Overall Length*	Qty / Case
358003	2	11 x 45	203	2
358005	5	13 x 66	219	2
358007	10	16 x 74	219	2
358009	15	19 x 84	219	2
358011	30	24 x 118	266	2
358013	55	30 x 130	266	2
Developer	and Danta			

Replacement Parts3580042mL Mortar

358004	2mL Mortar	2
358006	5mL Mortar	2
358008	10mL Mortar	2
358010	15mL Mortar	2
358012	30mL Mortar	2
358014	55mL Mortar	2

* measurement in mm





Potter-Elvehjem Tissue Grinder with Radial Serrations

- Serrated PTFE pestle tip design to disperse homogenate into the mortar cylinder more efficiently
- 6.3mm diameter stainless steel rod with PTFE pestle can be used with power homogenization for soft tissue such as brain or liver



- Mortar made from WHEATON 33 low extractable borosilicate glass
- Components are interchangeable eliminating need to keep parts matched during cleaning
- Unit can be autoclaved / sterilized to prevent cross contamination between samples
- Pestle clearance range: 0.1 0.15mm

Cat. No.	Size (mL)	Mortar, OD x Length*	Overall Length*	Qty / Case
357969	2	11 x 45	203	2
357974	5	13 x 66	219	2
357979	10	16 x 74	219	2
357984	15	19 x 84	219	2
357989	30	24 x 118	266	2
357994	55	30 x 130	266	2
Replacem	nent Parts			
358028	2mL	Mortar		2
358033	5mL	5mL Mortar		2 2 2
358038	10ml	10mL Mortar		2
358043	15ml	15mL Mortar		
358048	30ml	30mL Mortar		2
358053	55ml	55mL Mortar		2
357966	2mL	Serrated Pestle		2
357971	5mL	Serrated Pestle		2
357976	10ml	10mL Serrated Pestle		2
357981	15ml	15mL Serrated Pestle		2
357986	30ml	30mL Serrated Pestle		2
357991	55ml	_ Serrated Pestle		2
* measuremen	it in mm			

measurement in mm

Potter-Elvehjem Micro Tissue Grinder

- Micro size for extremely precise work when delicate hand operation is required
- Made from WHEATON 33 low extractable borosilicate glass
- Reservoir and pouring lip provide easy decanting of micro sample
- Unit can be autoclaved / sterilized to prevent cross contamination between samples
- Pestle clearance range: 0.1 0.15mm

Cat. No.	Size (mL)	Mortar, OD x Length*	Overall Length*	Qty / Case
357844	0.1	4 x 65	110	2
Replacem	ent Parts			
357841	0.1m	L Pestle		2
357843	0.1m	L Mortar		2

* measurement in mm

Tapered Tissue Grinder

- Tapered ground glass surface on mortar and pestle homogenizes connective tissue including heart, muscle, lung, skin and plant tissue
- Grinding efficiency is improved and less time is required as compared to the Tenbroeck and Potter-Elvehjem designs
- Made from WHEATON 33 low extractable borosilicate glass
- Components are interchangeably ground eliminating need to keep parts matched during cleaning
- Unit can be autoclaved / sterilized to prevent cross contamination between samples
- Pestle clearance range: 0.1 0.15mm

Cat. No.	Size (mL)	Mortar, OD x Length*	Overall Length*	Qty / Case
358103	1	11 x 49	130	1
358107	3	11 x 86	220	1
358111	5	13 x 93	220	1
358115	15	18 x 114	240	1
Replacem	ient Parts			
358102	1mL	Mortar		2
358106	3mL	Mortar		2
358110	5mL	Mortar		2
358114	15ml	_ Mortar		2
358101	1mL	Pestle		2
358105	3mL	Pestle		2
358109	5mL	Pestle		2
358113	15ml	_ Pestle		2
* measuremen	t in mm			

Tapered Tissue Grinder with Steel Rod

- Tapered PTFE pestle tip with 6.3mm diameter stainless steel rod can be used with power homogenization for soft tissue such as brain or liver
- Mortar made from WHEATON 33 low extractable borosilicate glass
- Components are interchangeable eliminating need to keep parts matched during cleaning
- Unit can be autoclaved / sterilized to prevent cross contamination between samples

Cat. No.	Size (mL)	Mortar, OD x Length*	Overall Length*	Qty / Case
358133	1	11 x 49	130	1
358137	3	11 x 86	220	1
358141	5	13 x 93	220	1
358145	15	18 x 114	240	1
Replacem	ent Parts			
358132	1mL	Mortar		2
358136	3mL	3mL Mortar		2
358140	5mL	5mL Mortar		2
358144	15ml	15mL Mortar		2
358131	1mL	Pestle		2
358135	3mL	Pestle		2
358139	5mL	Pestle		2
358143	15ml	_ Pestle		2

* measurement in mm



65

Micro Tissue Grinder Kit

- Made from WHEATON 33 low extractable borosilicate glass
- Complete kit includes 7 micro tissue grinders
- Packaged in polyethylene case with foam inserts.
- Replacement parts available separately
- Autoclavable Tissue Grinders

Cat. No.	Description (Qty / Kit	Qty / Case
358204	Complete Kit	1	1
Replacem	ent Parts		
357421	1mL Tenbroeck Tissue Grinder	1	2
357535	0.5mL Tissue Grinder, G.P.I. 13-425	cap 1	2
357538	1mL Dounce Tissue Grinder	1	2
357844	0.1mL Tissue Grinder	1	2
357848	0.2mL Tissue Grinder	1	2
358029	2mL Potter-Elvehjem Tissue Grinde	r 1	2
358133	1mL Tapered Tissue Grinder	1	1

Disposable Micro Tissue Grinder

- Disposable to eliminate cross contamination and useful for radioactive samples
- Small grinder area allows for high sample recovery
- Made from WHEATON 33 low extractable borosilicate glass

Cat. No.	Size (mL)	ID x Length*	Overall Length*	Qty / Case
357860	0.75	8 x 44	88	25
* measuremen	t in mm			

Micro Tissue Grinder with PTFE Spacer

- PTFE spacer aligns the pestle and reduces aerosoling of the product
- Includes a finely ground glass pestle and tube
- Made from WHEATON 33 low extractable borosilicate glass
- Autoclavable

Autoclavable

Cat. No.	Size (mL)	Mortar, OD x Length*	Overall Length*	Qty / Case
357848	0.2	7 x 33	115	2
* measuremen	t in mm			

Micro Tissue Grinder with Cap

- With PTFE Pestle and Screw Cap
- 13-425 open top screw cap and PTFE
- faced silicone rubber liner
 Made from WHEATON 33 low extractable borosilicate glass



 Pestle clearance range: 0.002-0.006" (0.05-0.15mm)

Cat. No.	Size (mL)	Mortar, OD x Length*	Overall Length*	Qty / Case
357535	0.5	13 x 37	115	2
Replacem	nent Parts			
357537		Pestle		2
* measuremen	t in mm			

Culture Tube with Screw Cap

- Culture tube for use with slant, shake and drum roller cultures
- Autoclavable and reusable
- Round-bottom design with screw on cap
 Manufactured from borosilicate glass that conforms to USP Type I and ASTM E 438 Type I, Class B requirements

Cat. No.	Capacity (mL)	Dia. x H (mm)	Cap Size	Qty / Case
With Whit	te 14B Rubber Lin	ed Cap		
358606	11	16 x 100	15-415	144
358607	14	16 x 125	15-415	144
358610	27	20 x 150	18-415	144
With PTF	E Faced 14B Rubb	er Lined Caps		
358646	11	16 x 100	15-415	144
358647	14	16 x 125	15-415	144
358650	27	20 x 150	18-415	144

Hybridization Bottle

- Nucleic acid and protein blotting procedures
- Designed to fit most hybridization ovens and membranes
- Bottles, seals and caps resistant to hybridization reagents
- Heavy 3.2mm sidewall construction for added safety
- Borosilicate glass conforms to USP Type I requirements

Cat. No.	Size ID x L (mm)	Cap Size (mm)	Qty
805000	35 x 75	45	1
805001	35 x 100	45	1
805003	35 x 150	45	1
805007	35 x 300	45	1
805011	70 x 300	70-400	1

Safety Coated Hybridization Bottle

- Slip resistant plastisol coating reduces breakage hazards
- Nucleic acid and protein blotting procedures
- Designed to fit most hybridization ovens and membranes
- Bottles, seals and caps resistant to hybridization reagents
- Borosilicate glass conforms to USP Type I requirements

Cat. No.	Size ID x L (mm)	Cap Size (mm)	Qty
805020	35 x 75	45	1
805021	35 x 100	45	1
805023	35 x 150	45	1
805027	35 x 300	45	1
805031	70 x 300	70-400	1

Hybridization Bottle Storage Rack

- Works with 35mm ID hybridization bottles
- Ideal for transporation and storage
- Acrylic construction holds up to 6 bottles



Cat. No.	Description	Qty
805015	Acrylic Storage Rack	1



Erlenmeyer Flask

- Ideal for media storage, water storage or buffer preparation
- Autoclavable with screw cap
- Constructed of borosilicate glass that conforms to USP Type I and ASTM E 438 Type I, Class A requirements
- Cap supplied with silicone rubber liner

Cat. No.	Capacity (mL)	Cap Size	Qty
635165	1000	38-430	1
635134	25	20-400	1



Nephelo Culture Flask

- For use with turbidity meter or nephelometer
- Scratch and striation free side tube
- Available with or without cleanout port
- Autoclavable borosilicate glass that conforms to USP Type I and ASTM E 438 Type I, Class A requirements
- 38-430 top cap and 20-415 sidearm cap have white styrene butadiene rubber liner

Cat. No.	Capacity (mL)	Vol. (mL)	Sidearm Size (mm)	Cleanout Port	Qty
351454	300	200	14 x 140	Yes	1
351456	300	200	19 x 140	Yes	1
351054	500	350	14 x 130	No	1
351486	500	250	19 x 140	Yes	1
351514	1000	600	14 x 140	Yes	1

Trypsinizing Flask

- For forming cell suspensions through trypsin digestion of connective proteins
- Fluted design improves homogenization
- Autoclavable with screw cap
- Constructed of borosilicate glass that conforms to USP Type I and ASTM E 438 Type I, Class A requirements
- Caps have white styrene butadiene rubber liner

Cat. No.	Capacity (mL)	Cap Size (mm)	Flask Size	Graduated	Qty
355392	35	24-430	50	No	1
355442	35	24-430	50	Yes	1
355394	150	38-430	250	No	1
355444	150	38-430	250	Yes	1
355395	300	38-430	500	No	1
355445	300	38-430	500	Yes	1
355397	700	51-400	1000	No	1

Trypsinizing Flask with Pourout

- For forming cell suspensions through trypsin digestion of connective proteins
- Fluted design improves homogenization
- Autoclavable with screw cap and pourout for easy decanting
- Constructed of borosilicate glass that conforms to USP Type I and ASTM E 438 Type I, Class A requirements
- 20-415 sidearm cap and top cap have white styrene butadiene rubber liner

Cat. No.	Capacity (mL)	Cap Size(mm)	Flask Size	Graduated	Qty
355752	35	24-430	50	No	1
355753	75	33-430	125	No	1
355803	75	33-430	125	Yes	1
355754	150	38-430	250	No	1
355804	150	38-430	250	Yes	1
355755	300	38-430	500	No	1
355757	700	51-400	1000	No	1
355807	700	51-400	1000	Yes	1

Shake Flask





- For use with orbital or reciprocating shakers
- Baffles improve aeration and mixing for microbial and bacterial cultures
- Break resistant lip for use with stopper, cotton plug or film cover
- Pinched neck design to reduce splashing on flasks with 4 baffles
- Autoclavable borosilicate glass that conforms to USP Type I and ASTM E 438 Type I, Class A requirements

Cat. No.	Capacity (mL)	Qty
With Three Baffles		
353255	50	1
353257	125	1
353259	250	1
353262	500	1
353264	1000	1
353266	2000	1
With Four Baffles		
354235	50	1
354237	125	1
354239	250	1
354242	500	1
354244	1000	1





Double Sidearm Celstir® Spinner Flask

- For suspension cell culture with a magnetic stirrer
- Adjustable paddle impeller and sterile design as stirrer shaft does not protrude through cap



 ideal gas exchange
 Bottom dimple to reduce cell aggregation (dimple on 125mL and larger flasks)

1:1 headspace ratio for

■ Autoclavable borosilicate glass that conforms to USP Type I and ASTM E 438 Type I, Class A requirements

Sidearm Size 15-415 15-415 33-430	Qty 1 1
15-415	1 1 1
	1
33-430	1
	1
33-430	1
45mm	1
	45mm 45mm 45mm 45mm

Jacketed Double Sidearm Celstir[®] Spinner Flask

- For suspension cell culture with a magnetic stirrer
- 360° water jacket for precise temperature control
- Inlet and outlet hose barb connections for 0.25" (6.35mm) ID tubing



 Autoclavable borosilicate glass that conforms to USP Type I and ASTM E 438 Type I, Class A requirements

Cal. NO.	volume (mL)	Dia. X FT (mm)	Cap Size, Top	Sidearin Size	GLY
356943	25	54 x 134	38-430	15-415	1
356945	50	54 x 147	38-430	15-415	1
356946	125	80 x 162	51-400	33-430	1
356949	250	100 x 182	51-400	33-430	1
356952	500	130 x 195	100-400	45mm	1
356954	1000	150 x 260	100-400	45mm	1

$Magna \; Flex^{{}^{\scriptscriptstyle M}} \; Microcarrier \; Spinner \; Flask$

- Designed for microcarrier cultures with a magnetic stirrer
- Gentle stirring action provided by a bulb-shaped glass impeller
- 1:1 headspace ratio for ideal gas exchange



 Autoclavable borosilicate glass that conforms to USP Type I and ASTM E 438 Type I, Class A requirements

Cat. No.	Volume (mL)	Dia. x H (mm)	Cap Size, Top	Sidearm Size	Qty
356830	125	65 x 155	51-400	33-430	1
356831	250	85 x 175	51-400	33-430	1
356832	500	110 x 190	100-400	45mm	1
356834	1000	130 x 250	100-400	45mm	1
356837	3000	178 x 341	100-400	45mm	1
356839	6000	258 x 404	100-400	45mm	1

Replacement Parts

Stainless Steel Shaft Assembly Kit

Cat. No.	For Flask Size (mL)	Qty
356874	25	1
356877	50	1
356878	125	1
356880	250	1
356883	500	1
356885	1000	1
356886	3000	1
356888	6000	1
356891	8000	1

Replacement Impellers

Cat. No.	For Flask Size (mL)	Qty
Celstir [®]		
356893	25	1
356895	50	1
356896	125	1
356899	250	1
356902	500	1
356904	1000	1
356907	3000	1
356909	6000	1
356910	8000	1
Magna-Flex™		
356841	125	1
356842	250	1
356843	500	1
356844	1000	1
356847	3000	1
356848	6000	1
356849	8000	1

Replacement Flasks


Cat. No.	For Flask Size (mL)	Qty
Celstir [®] Only		
356913	25 – Celstir [®] Flask Only	1
356915	50 – Celstir [®] Flask Only	1
356930	8000 – Celstir® Flask Only	1
Celstir® & Magna-Flex™		
356916	125 – Celstir® / Magna Flex™ Flask Only	1
356919	250 – Celstir® / Magna Flex™ Flask Only	1
356922	500 – Celstir® / Magna Flex™ Flask Only	1
356924	1000 – Celstir® / Magna Flex™ Flask Only	1
356927	3000 – Celstir® / Magna Flex™ Flask Only	1
356929	6000 – Celstir® / Magna Flex™ Flask Only	1
Jacketed Celstir [®] Flask		
356963	25 – Jacketed Celstir [®] Flask Only	1
356965	50 – Jacketed Celstir [®] Flask Only	1
356966	125 – Jacketed Celstir [®] Flask Only	1
356969	250 – Jacketed Celstir [®] Flask Only	1
356972	500 – Jacketed Celstir [®] Flask Only	1
356974	1000 – Jacketed Celstir [®] Flask Only	1

Replacement Sidearm Caps

Cat. No.	Cap Size	Cap Material	Liner	Qty / Case
W356870	15-415	Black Phenolic	PTFE / 14B Rubbe	er 2
W356871	33-430	Black Phenolic	PTFE / 14B Rubbe	er 2
W356872*	45mm	White PBT	PTFE / Silicone	2
*Autoclavable				

*Autoclavab





Proven Products for Organic Chemistry & Environmental Analysis

Chemistry Glassware


This section consists of analytical apparatus that are commonly used in organic chemistry and the examination of environmental samples. The majority of the glassware in this section is fabricated with either our exclusive Clear-Seal[™] joints or the WHEATON Connection[®] screw thread finish ends.

The smooth, unground Clear-Seal[™] joints seal without grease, reducing the possibility of seizing. Clear-Seal[™] joints are manufactured to American Standard Taper dimensions and can be used interchangeably with ground joints. However, when Clear-Seal[™] joints are used exclusively, there is little chance of freezing and no chance of contamination or mess associated with other sealing methods.

The WHEATON Connection^{*} basic design links two exteriorthreaded glass components. The connection eliminates grease and the contamination that is commonly associated with ground joints. Also eliminated are clamps, hooks and springs. Durable polypropylene caps, high temperature phenolic caps, and PTFE faced silicone rings ensure a tight, inert seal. Lab safety is increased by completely preventing frozen joints.

Chemistry Glassware

>	Adapters & Connectors71
>	Arsine Generator72
>	Chemistry Kit75
>	Cyanide Distillation72
>	Desiccators
>	Diazomethane Generator73
>	Filtration Apparatus 77-80



Clamps, Standard Taper

71

- Color-coded clamps hold standard taper joints securely under moderate pressure
- Molded from polyoxymethylene (POM), an acetal resin



- Will not scratch glass and can withstand temperatures up to 150°C
- Resistant to bases and weak acids
- Not resistant to halogen gases and concentrated acids

Cat. No	Standard Taper Joint Size	Color	Qty / Case
297746	14	Yellow	12
297749	19	Blue	12
297752	24	Green	12
297755	29	Red	12
297757	Assorted	Assorted	24

The WHEATON Connection[®] Screw Thread Connector

- Safely joins two exterior threaded glass components without hooks, springs or clamps
- Screw cap configuration creates a greasefree, vacuum-tight seal
- Inert contact surface
- Easy to assemble
- Connection can be used under moderate pressure to generate a gas or deliver a reagent under an inert atmosphere
- Available with white polypropylene or black phenolic caps
- Phenolic connectors have a working temperature of up to 180°C

Autoclavable

Cat. No. Screw Thread Size

with white Potyp	ropytene Cap	
125478	13-425 and 13-425	6
125480	13-425 and 20-400	6
125482	13-425 and 24-400	6
125486	20-400 and 20-400	6
125488	20-400 and 24-400	6
125504	24-400 and 24-400	6

With Black Phenolic Cap

125492	13-425 and 13-425	6
125494	13-425 and 20-400	6
W125495	13-425 and 22-400	6
125496	13-425 and 24-400	6
125497	20-400 and 20-400	6
125499	20-400 and 24-400	6
125500	24-400 and 24-400	6

Clear-Seal[™] Connecting Adapter

- Enable interfacing between standard semi-micro glassware and micro systems
- Feature a Clear-Seal[™] inner joint on one end and a screw thread for the WHEATON Connection[®] on the other end
- 13-425 thread size comes with a screw cap and an "O" ring to seal thermometers, gas inlet tubes, etc
- Manufactured from WHEATON 33 low extractable borosilicate glass that conforms to ASTM E 438
- borosilicate glass that conforms to A Type I, Class A requirements

Cat. No.	Screw Thread Size	Standard Taper Joint	Qty / Case
139479	13-425	19/22	1

Clear-Seal[™] Grease-Free Inner Joints

- Joints are formed from a unique wall tubing that is heavier than standard wall tubing for extra strength
- Manufactured from WHEATON 33 low extractable borosilicate glass that conforms to ASTM E 438 Type I, Class A requirements

Cat. No.	Standard Taper Joint	OD (mm)	Qty / Case
757769	19/22	17	6
757773	24/40	21	6

Clear-Seal[™] Grease-Free Outer Joints

- Joints are formed from a unique wall tubing that is heavier than standard wall tubing for extra strength
- Manufactured from WHEATON 33 low extractable borosilicate glass that conforms to ASTM E 438 Type I, Class A requirements

Cat. No.	Standard Taper Joint	OD (mm)	Qty / Case
758966	14/20	18	6
758969	19/22	22	6
758973	24/40	28	6

Thermometer Adapter

- Adapter has an "O" ring that holds a thermometer or gas inlet tube securely
- A grease-free WHEATON Connection* on one end provides an inert connection with external-threaded glass components
- Adapter can also be used with gas inlet tubing and will accommodate any tube with an OD of 5 to 7mm

Cat. No.	Screw Thread Size	Qty
165996	20-400	1



Qty / Case

Arsine Generator

- Used for arsenic analysis using silver diethyldithiocarbamate (SDDC) colorimetric method described in the 21st Edition (2005) of Standard Methods for the Examination of Water and Wastewater, Method 3500-As B
- Design eliminates the ball and socket joint connecting the scrubber and absorber components
- Assembled apparatus is freestanding and easy to use
- Manufactured from WHEATON 33 low extractable borosilicate glass that conforms to ASTM E 438 Type I, Class A requirements

Cat. No.	Description	Qty / Case
180030	Arsine Generator, Complete	1
Component Parts		
180034	Scrubber Absorber Tube	1
635965	Reaction Flask, 200mL, 24/40 Joint	1
W357331	Short Disposable Pasteur Pipettes (150mm lor	ng) 1000
297746	Clamp, Acetal Resin, Size 14, Yellow	12
297752	Clamp, Acetal Resin, Size 24, Green	12
970440	Drying Tube, 14/20 Joint	1

Arsine Generator, Clear-Seal[™] Joint

With Standard Taper 24/40 Clear-Seal[™] Joint

- Engineered for arsine analysis using the silver diethyldithiocarbamate (SDDC) colorimetric method
- Meets ASTM / USP and EPA specifications
- Arsine absorber (Cat. No. 180021) has a socket joint
- Scrubber tube (Cat. No. 180022) has a standard taper 24/40 Clear-Seal[™] joint and a spherical 12/2 ball joint held together by a size 12 stainless steel ball joint clamp
- Manufactured from WHEATON 33 low extractable borosilicate glass that conforms to ASTM E 438 Type I, Class A requirements
- Reference: "Standard Test Method for Arsenic in Water," ASTM D2972

Cat. No.	Description	Qty / Case
180020	Arsine Generator, Complete	1
Component Parts		
180021	Arsine Absorber Joint	1
180022	Arsine Scrubber Tube 24/40, 12/2 Joint	1
635926	Erlenmeyer Flask, 125mL, 24/40	1
297784-12	Clamp, Size 12/2, Stainless Steel	1

Arsine Generator, Modified

With One-Piece Scrubber / Absorber Unit

- Modified version of catalog number 180020 for arsine analysis
- Eliminates the cumbersome ball and socket joint connecting the scrubber and absorber tubes which conforms to ASTM / USP and EPA specifications
- The freestanding system has a standard taper 24/40 Clear-Seal[™] joint
- Manufactured from WHEATON 33 low extractable borosilicate glass that conforms to ASTM E 438 Type I, Class A requirements
- Reference: "Standard Test Method for Arsenic in Water," ASTM D2972

Cat. No.	Description	Qty / Case
180023	Arsine Generator, Modified, Complete	1
Component Pa	rts	
180024	Scrubber Absorber Tube	1
635926	Erlenmeyer Flask, 125mL, 24/40	1

Cyanide Distillation Kit

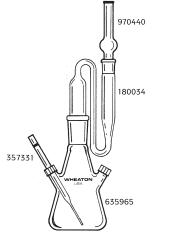
With Clear-Seal[™] Joints

- Ideal for removing interfering substances in quantitative analysis for cyanide
- $\blacksquare~$ The sample is reacted with $\rm H_2SO_4$ and $\rm MgCl_2,$ which converts any cyanide to HCN
- HCN distills over and is absorbed in a NaOH solution, which is then analyzed for CN
- Manufactured from WHEATON 33 low extractable borosilicate glass that conforms to ASTM E 438 Type I, Class A requirements
- Utilizes standard taper Clear-Seal[™] joints

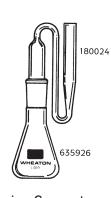
180021

Reference: "Standard Test Method for Cyanides in Water," ASTM D2036

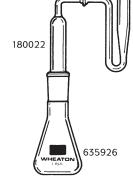
Cat. No.	Description	Qty / Case
377160	Cyanide Distillation Kit, Complete	1
Component Parts		
377161	Absorber Tube, 19/38	1
377162	Absorber Top, 19/38	1
377163	Cold Finger, 29/42	1
377164	Cold Finger Jacket, 29/42	1
377165	Flask, 1000mL, 19/38	1
377166	Inlet Tube, 19/38	1



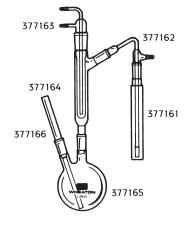
Arsine Generator



Arsine Generator, Modified



Arsine Generator, Clear Seal™ Joint



Cyanide Distillation Kit

Diazomethane Generator

73

With Standard Taper Clear-Seal[™] Grease-Free Joints

- Used to generate diazomethane and other gases for gas chromatography, mass spectroscopy and NMR studies using one millimole of Methylnitronitrosoguanidine (MNNG)
- Features Clear-Seal[™] grease-free joints that have never been ground and does not require an "0" ring
- Includes a plastic standard taper joint clamp, a 13-425 screw cap with cut-out top and a PTFE faced rubber liner
- Manufactured from WHEATON 33 low extractable borosilicate glass that conforms to ASTM E 438 Type I, Class A requirements
- Note: Please use a safety shield and efficient fume hood when generating diazomethane or similar gases

Cat. No.	Description	Approx Height (mm)	Qty / Case
281135	Diazomethane Generator, Complete	e 190	1
W240593	13mm PTFE Faced Butadiene Sept	a —	100

Diazomethane Generator

- Used to generate diazomethane and other gases for gas chromatography, mass spectroscopy and NMR studies using one millimole of Methylnitronitrosoguanidine (MNNG)
- Includes an "0" ring clamp, a 13-425 screw cap with a cut-out top and a PTFE faced rubber liner
- Manufactured from WHEATON 33 low extractable borosilicate glass that conforms to ASTM E 438 Type I, Class A requirements



 Note: Please use a safety shield and efficient fume hood when generating diazomethane or similar gases

Cat. No.	Description Ap	prox Height (mm) Qty / Case
281155	Diazomethane Generator, Comple	te 200	1
281158	"O" ring for Cat. No. 281155		12
W240593	13mm PTFE Faced Butadiene Sep	ota	100

Evaporative Concentrator, Kuderna-Danish

With Clear-Seal[™] Joints

- Designed for the concentration of trace amounts of analyte in an organic solvent prior to analysis
- Smooth Clear-Seal[™] joints eliminate the need for grease, reducing the possibility of contaminating the sample
- Complete unit consists of 270mm three-ball Snyder column, 500mL flask and 10mL receiving vessel
- Manufactured from WHEATON 33 low extractable borosilicate glass that conforms to ASTM E 438 Type I, Class A requirements

Cat. No.	Description	Qty / Case
297883	Kuderna-Danish Concentrator, Complete	1
Compone	nt Parts	
384353	Snyder Column, 270mm, Three-Ball, with 24/40 Clear-S	eal™ Joints 1
297825	500mL Flask, with 24/40 Top and 19/22 Bottom Clear-S	eal [™] Joints 1
297800	10mL Receiving Vessel, with 19/22 Clear-Seal Joint	
	(Graduated 0-1 x 0.1mL; 2-10 x 0.5mL)	1

Micro Soxhlet Extraction Apparatus

With the WHEATON Connection®

- Used for continuous extraction of analytes from a solid into an organic solvent
- WHEATON Connection* eliminates the need for hooks, springs and clamps common to standard ground joint designs
- As the flask containing the solvent is heated, vapors rise in the larger outside tube, enter the water-cooled condenser, and liquate
- When the liquid level in the extractor reaches the top of the bent tube, siphoning action returns the extractenriched solvent to the flask
- Wetted parts are manufactured from either WHEATON 33 low extractable borosilicate glass that conforms to ASTM E 438 Type I, Class A requirements or PTFE

Cat. No.	Description	Qty / Case
415500	Micro Soxhlet Extractor, Complete	1
Component P	Parts	
415501	85mm Condenser, 24-400 Screw Thread on Botto	m
	and 13-425 Screw Thread on Side	1
415502	Extractor, 24-400 Screw Thread on Top	
	and 20-400 Screw Thread on Bottom	1
125486	WHEATON Connection [®] 20-400 to 20-400	6
125504	WHEATON Connection [®] 24-400 to 24-400	6
635134	25mL Erlenmeyer Flask, 20-400 Screw Thread	1
962515	Hose Connector, 13-425	6
W416788	Extraction Thimble, Glass	
	15 x 60mm, 170-220µm Porosity	1

Soxhlet Extraction Apparatus

With Standard Taper Ground Joints

- Used for continuous extraction of analytes from a solid into an organic solvent
- As the flask containing the solvent is heated, vapors rise in the larger outside tube, enter the water-cooled condenser and liquate
- When the liquid level in the extractor reaches the top of the bent tube, siphoning action returns the extractenriched solvent to the flask
- Wetted parts are manufactured from WHEATON 33 low extractable borosilicate glass that conforms to ASTM E 438 Type I, Class A requirements

Cat. No.	Description	Qty / Case
416000	125mL Soxhlet Extractor, Complete	1
416005	250mL Soxhlet Extractor, Complete	1
416010	500mL Soxhlet Extractor, Complete	1
Componen	t Parts	
415000	190mm Extractor with 24/40 bottom inner joint	
	and 34/45 top outer joint	1
415005	205mm Extractor with 24/40 bottom inner joint	
	and 45/50 top outer joint	1
415010	250mm Extractor with 24/40 bottom inner joint	
	and 55/50 top outer joint	1
334003	Allihn Reflux Condenser, 34/45	1
334014	Allihn Reflux Condenser, 45/50	1
334025	Allihn Reflux Condenser, 55/50	1
428126	Flat-Bottom Flask, 125mL, 24/40	1
428146	Flat-Bottom Flask, 250mL, 24/40	1
428164	Flat-Bottom Flask, 500mL, 24/40	1

Im





74

Desiccators

- Vacuum desiccators come with desiccator jar, cover and stopcock with PTFE spindle; aluminum plate sold separately
- Place your sample inside the desiccator and apply vacuum to the side arm of the stopcock
- Simply turn the blue knob on top of the stopcock clockwise to close the desiccator
- Once equilibrated, the cover will easily slide off

Vacuum Desiccators

- Manufactured from rugged, heavy 33 extraction borosilicate glass
- Remove stopcock and cover during storage
- Silicone-based vacuum grease required for sealing
- Designed for use under full vacuum
- Do not expose desiccators to abrupt pressure changes
- Check desiccators for scratches, cracks, and nicks before use; do not use if damage is found

Cat. No.	Opening Size (mm)	Plate Size (mm)	Qty / Case
24 782 5703	150	140	1
24 782 6605	250	235	1

Cat. No.	Description	Qty / Case
Component Parts for	150mm Vacuum Desiccator	
24 770 5703	Base	1
24 420 5704	Cover	1
24 799 0401	Stopcock with PTFE spindle	1
29 080 5705	Aluminum Plate	1
Component Parts for	250mm Vacuum Desiccator	
24 770 6605	Base	1
24 420 6606	Cover	1
24 799 0401	Stopcock with PTFE spindle	1
29 080 6607	Aluminum Plate	1

- Due to the heavy wall thickness and the reduced thermal shock resistance under pressure, the desiccators must never be heated on only one side and never exposed to an open flame.
- Lubricate the ground glass flange with silicone-based vacuum grease before sealing
- A 6mm (1/4") vacuum hose (not included) is used to connect the desiccator to vacuum or gas



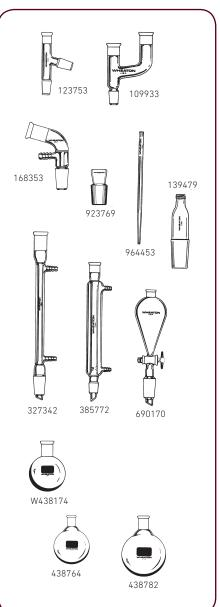
WHEATON Micro Kit[®] for Organic and Environmental Chemistry

With Standard Taper 19/22 Clear-Seal[™] Joints

- Apparatus for a wide range of organic chemistry experiments at a lower price than purchasing the components separately
- WHEATON standard taper Clear-Seal[™] grease-free joints provide smooth, unground surfaces, which seal without grease and reduce seizing and contamination from grease
- Clear-Seal[™] joints can replace ground units in any application and provide other important advantages over ground joints:
 - Superior in vacuum and radioactive applications
 - Smooth surfaces resist contamination
 - Cleaning is simple and thorough
 - Interchangeable with ground joints
 - All chemical changes and thermometer scales remain visible through the joints
 - Clear-Seal[™] joints have never been weakened by grinding and are formed from special wall tubing that is heavier than standard wall for extra strength
 - Manufactured from WHEATON 33 low extractable borosilicate glass that conforms to ASTM E 438 Type I, Class A requirements
 - Clear-Seal[™] joints are produced to American Standard Taper dimensions and can be used interchangeably with any standard taper ground joints
- Enjoy Clear-Seal[™] joints exclusively or couple them with ground joints and get maximum results
- WHEATON Micro Kit* catalog number 773900 is packed in a high-density polyethylene case with a foam insert to protect components against breakage

Description	Qty / Case
Complete Kit	
and Replacement Parts	
Claisen Adapter	1
Connecting Adapter	1
Thermometer Adapter with "0" ring, 13-425 Cap	1
Vacuum Distilling Adapter	1
West Condenser, 200mm	1
Distilling Column, 200mm	1
Round-Bottom Flask, 100mL	1
Round-Bottom Flask, 250mL	1
Round-Bottom Flask, 500mL	1
Separatory Funnel with PTFE Stopcock, 125mL	1
PTFE Stopper	1
Bleed Tube	12
	and Replacement Parts Claisen Adapter Connecting Adapter Thermometer Adapter with "0" ring, 13-425 Cap Vacuum Distilling Adapter West Condenser, 200mm Distilling Column, 200mm Round-Bottom Flask, 100mL Round-Bottom Flask, 250mL Round-Bottom Flask, 500mL Separatory Funnel with PTFE Stopcock, 125mL PTFE Stopper





76

WHEATON USA \$ 40/35 1000 ml

25mm Filtration Assemblies with No. 5 Stopper Connections

77

- Designed to handle small volumes of liquids for analysis of particulate or microbiological contamination
- Glass components are manufactured from WHEATON 33 low extractable borosilicate glass that conforms to ASTM E 438 Type I, Class A requirements
- Flasks have a #2 hose connection for 1/4" (6mm) I.D. tubing

With Fritted Glass Support

- Recommended for general filtration
- Includes a coarse porosity (40-60µm) fritted glass support base, 15mL graduated funnel, anodized aluminum clamp, and a No. 5 silicone stopper

Cat. No.	Description Qty /	Case
419325	Complete Unit	1
Component Parts		
419330	Glass Funnel, 25mm, 15mL	1
419334	Aluminum Clamp, 25mm	1
419332	Fritted Glass Support Base, 25mm	1
419336	Silicone Stopper, No. 5	6
Accessories		
419331	Glass Funnel, 25mm, 50mL	1
635229	Filter Flask, 125mL, Graduated, No. 5 Stopper Joint	: 1

With Stainless Steel Support

- Designed for filtering viscous or proteinaceous solutions or to produce ultraclean filtrate
- Includes a 316 stainless steel support with 120 mesh screen, PTFE support screen gasket, glass support base, 15mL graduated funnel, anodized aluminum clamp and a No. 5 silicone stopper

Cat. No.	Description Qty	//Case
419327	Complete Unit	1
Component Parts		
419330	Glass Funnel, 25mm, 15mL	1
419334	Aluminum Clamp, 25mm	1
419337	Stainless Steel Support Screen, 25mm	1
419338	Support Screen Gasket, 25mm, PTFE	6
419333	Glass Base, 25mm, for S.S. Support	1
419336	Silicone Stopper, No. 5	6
Accessories		
419331	Glass Funnel, 25mm, 50mL	1
635229	Filter Flask, 125mL, Graduated, No. 5 Stopper Jo	int 1

47mm Filtration Assemblies with No. 8 Stopper Connections

- Designed to handle up to 1000mL of liquid for analysis of particulate or microbiological contamination
- Glass components manufactured from WHEATON 33 low extractable borosilicate glass that conforms to ASTM E 438 Type I, Class A requirements
- Flasks have a #2 hose connection for 1/4" (6mm) I.D. tubing

With Fritted Glass Support

- Recommended for general filtration
- Includes a coarse porosity (40-60µm) fritted glass support base, 300mL graduated funnel, anodized aluminum clamp, and a No. 8 silicone stopper





9

Cat. No.	Description (Qty / Case
419347	Complete Unit	1
Component Parts		
419350	Glass Funnel, 47mm, 300mL	1
419354	Aluminum Clamp, 47mm	1
419352	Fritted Support Base, 47mm	1
419356	Silicone Stopper, No. 8	6
Accessories		
419410	Glass Funnel, 47mm, 100mL	1
419415	Glass Funnel, 47mm, 500mL	1
419420	Glass Funnel, 47mm, 1000mL	1
635232	Filter Flask, 1L, Graduated, No. 8 Stopper Joint	1
635233	Filter Flask, 2L, Graduated, No. 8 Stopper Joint	1
635245	Filter Flask, 1L, Safety Coated, No. 8 Stopper Jo	int 1

With PTFE Faced Support Base & Funnel

- Recommended for autoclaving with the filter in place
 PTFE coating prevents the filter from adhering to the
- ground glass surfaces
- Includes a PTFE faced, coarse porosity (40-60µm) fritted glass support base, a PTFE faced 300mL graduated funnel, an anodized aluminum clamp, and a No. 8 silicone stopper

Cat. No.	Description	Qty / Case
419370	Complete Unit	1
Component Parts		
419374	Glass Funnel, PTFE Faced, 47mm, 300mL	1
419354	Aluminum Clamp, 47mm	1
419372	Fritted Glass Support Base, PTFE faced, 47mm	1
419356	Silicone Stopper, No. 8	6
Accessories		
635232	Filter Flask, 1L, Graduated, No. 8 Stopper Joint	1
635233	Filter Flask, 2L, Graduated, No. 8 Stopper Joint	1
635245	Filter Flask, 1L, Safety Coated, No. 8 Stopper Jo	int 1

With Stainless Steel Support

- Designed for filtering viscous or proteinaceous solutions or to produce ultraclean filtrate
- Includes a 316 stainless steel support with 120 mesh screen, PTFE support screen gasket, support base, 300mL graduated funnel, anodized clamp and a No. 8 silicone stopper

Cat. No.	Description	Qty / Case
419360	Complete Unit	1
Component Parts		
419350	Glass Funnel, 47mm, 300mL	1
419354	Aluminum Clamp, 47mm	1
419364	Stainless Steel Support Screen, 47mm	1
419366	Support Screen Gasket, 47mm	6
419362	Glass Base, 47mm, for Stainless Steel Support	1
419356	Silicone Stopper, No. 8	6
Accessories		
419410	Glass Funnel, 47mm, 100mL	1
419415	Glass Funnel, 47mm, 500mL	1
419420	Glass Funnel, 47mm, 1000mL	1
635232	Filter Flask, 1L, Graduated, No. 8 Stopper Joint	1
635233	Filter Flask, 2L, Graduated, No. 8 Stopper Joint	1
635245	Filter Flask, 1L, Safety Coated, No. 8 Stopper Joi	int 1

47mm Filtration Assembly with Standard Taper 40/35 Joint Connection

- Recommended for routine filtration of organic solvents, corrosive liquids and the removal of particulates from HPLC solvents
- Ground glass connection eliminates phthalate contamination that can occur from silicone or neoprene stoppers
- Drip tip on the support bases extends below the hose connection preventing filtrate from entering the vacuum line
- Units have a #2 hose connection for 1/4" (6mm) I.D. flexible tubing
- Glass components manufactured from WHEATON 33 low extractable borosilicate glass that conforms to USP Type I and ASTM E 438 Type I, Class A requirements

With Fritted Glass Support

- Recommended for general filtration
- Includes a coarse porosity (40-60µm) fritted glass support base, graduated funnel, anodized aluminum clamp and 1L filter flask

	\bigcirc	
Cat. No.	Description Qty / C	ase
419380	Complete Assembly with 300mL Funnel, 1L Flask	1
419385-47	Complete Assembly with 500mL Funnel, 2L Flask	1
Component Parts		
419350	Glass Funnel, 47mm, 300mL	1
419415	Glass Funnel, 47mm, 500mL	1
419354	Aluminum Clamp, 47mm	1
419382	Fritted Glass Support Base,	
	47mm, with 40/35 Outer Joint	1
635525	Filter Flask, 1L, with 40/35 Inner Joint	1
635526	Filter Flask, 2L, with 40/35 Inner Joint	1
Accessories		
419410	Glass Funnel, 47mm, 100mL	1
419420	Glass Funnel, 47mm, 1000mL	1
635527	Filter Flask, 1L, with 40/35 Inner Joint, Safety Coated	1

With Stainless Steel Support

 Designed to filter viscous or proteinaceous solutions or produce an ultra clean filtrate

Chemistry Glassware

 Includes a 316 stainless steel support with 120 mesh screen, PTFE support screen gasket, glass support base, 300mL graduated funnel, anodized aluminum clamp and 1L filter flask

Cat. No.	Description	Qty / Case
419390	Complete Unit	1
Component F	Parts	
419350	Glass Funnel, 47mm, 300mL	1
419354	Aluminum Clamp, 47mm	1
419364	Stainless Steel Support Screen, 47mm	1
419366	Support Screen Gasket, 47mm	6
419392	Glass Base, 47mm,	
	with 40/35 Outer Joint, for Stainless Steel Support	1
635525	Filter Flask, 1L, with 40/35 Inner Joint	1
Accessories		
419410	Glass Funnel, 47mm, 100mL	1
419350	Glass Funnel, 47mm, 300mL	1
419415	Glass Funnel, 47mm, 500mL	1
419420	Glass Funnel, 47mm, 1000mL	1
635527	Filter Flask, 1L, with 40/35 Inner Joint, Safety Coated	d 1



ANO 00

Ò



47mm Filtration Assembly with GL45 Thread Connection

79

- Designed to collect the filtrate directly into a standard laboratory bottle
- Connection to the bottle is made with a polybutylene terephthalate (PBT) cap and a PTFE-faced silicone sealing ring
- Glass components are manufactured from WHEATON 33 low extractable borosilicate glass that conforms to ASTM E 438 Type I, Class A requirements

With Fritted Glass Support

- Recommended for general filtration
- Includes a coarse porosity (40-60 µm) fritted glass support base, 300mL graduated funnel, anodized aluminum clamp, and a 1L reservoir

Cat. No.	Description	Qty / Case
419520-47	Complete Unit	1
Component	Parts	
419350	Glass Funnel, 47mm, 300mL	1
419354	Aluminum Clamp, 47mm	1
419502	Filtration Base, 47mm with Vacuum Fitting	1
419501	Quick Disconnect Adapter	12
240755	PBT Cap, 45mm, with 39mm Opening	10
240780	PTEE / Silicone Sealing Ring, for 45mm cap, 26mm L	D. 10

With Stainless Steel Support

- Designed to filter viscous or proteinaceous solutions or produce an ultra clean filtrate
- The assembly comes complete with a 316 stainless steel support with 120 mesh screen, PTFE support screen gasket, glass support base, 300mL graduated funnel, anodized aluminum clamp and 1L reservoir

Cat. No.	Description	Qty / Case
419530-47	Complete Unit	1
Component	Parts	
419350	Glass Funnel, 47mm, 300mL	1
419354	Aluminum Clamp, 47mm	1
419364	Stainless Steel Support Screen, 47mm	1
419366	Support Screen Gasket, 47mm	6
419501	Quick Disconnect Adapter	12
240755	PBT Cap, 45mm, with 39mm Opening	10
240780	PTFE / Silicone Sealing Ring, for 45mm Cap, 26mm I.	D. 10
WF034590	Filtration Base for Stainless Steel Support	
	47mm with Vacuum Fitting	1

Filtration Adapter Assembly

- Filtration adapter assembly makes it easier to connect standard 47 and 90mm filtration assemblies with stopper connections to a standard laboratory bottle with a GL45 thread
- Replaces the stopper to make the connection to the bottle
- A GL32 PBT cap with a PTFE faced silicone sealing ring makes the connection to the filtration assembly



- A GL45 PBT cap with PTFE faced silicone sealing ring then makes the connection to the bottle
- Includes a PBT hose connection for use with 1/4" (6mm) I.D. flexible tubing

Cat. No.	Description	Qty / Case
419505	Complete Unit	1
Componen	t Parts	
240754	PBT Cap, GL32, with 19mm Opening	10
419506	Glass Adapter Only	1
419501	Quick Disconnect Adapter	12
240755	PBT Cap, GL45, with 39mm Opening	10
240780	PTFE / Silicone Sealing Ring, for 45mm Cap, 26mm I	.D. 10

90mm Filtration Assemblies

- Recommended for large sample volumes, liquids with a heavy particulate load and viscous liquids when a high flow rate is required
- Can provide filtration rates up to four times faster than 47mm assemblies due to its larger filter area
- Feature a unique screw collar design for connecting the funnel to the support base providing a more even seal of membrane filter compared to the traditional aluminum clamp
- Glass components are manufactured from WHEATON 33 low extractable borosilicate glass that conforms to ASTM E 438 Type I, Class A requirements
- Flasks have a #2 hose connection for 1/4" (6mm) I.D. tubing

With No. 8 Stopper Connections

- Recommended for routine filtration of aqueous solutions
- No. 8 silicone stopper makes the connection to a standard 1 liter Erlenmeyer-style filtration flask
- Includes a 1L funnel with screw collar, glass support base, filter support (either fritted glass, stainless steel or PTFE) and a No. 8 silicone stopper



	6
Description	Qty / Case
Complete Unit with Stainless Steel Support	1
Complete Unit with PTFE Support	1
Complete Unit with Removable Glass Frit	1
Parts	
Glass Funnel, 90mm, 1L, with Screw Collar	1
Glass Frit, 90mm	1
Stainless Steel Support, 90mm	1
PTFE Frit, 90mm	1
Support Base, 90mm	1
Silicone Stopper, No. 8	6
Filter Flask, 1L, Graduated, No. 8 Stopper Joint	1
Filter Flask, 1L, Safety Coated, No. 8 Stopper Joint	1
	Complete Unit with Stainless Steel Support Complete Unit with PTFE Support Complete Unit with Removable Glass Frit Parts Glass Funnel, 90mm, 1L, with Screw Collar Glass Frit, 90mm Stainless Steel Support, 90mm PTFE Frit, 90mm Support Base, 90mm Silicone Stopper, No. 8 Filter Flask, 1L, Graduated, No. 8 Stopper Joint



With Standard Taper 40/35 Joint Connection

- Recommended for routine filtration of organic solvents, corrosive liquids and the removal of particulates from HPLC solvents
- Ground glass connection eliminates phthalate contamination that can occur from silicone or neoprene stoppers
- Drip tip on the support bases extends below the hose
- connection preventing filtrate from entering the vacuum line A filtration flask with a standard taper 40/35 inner joint is
- required (listed below).

Cat. No.	Description	uty / Lase
419460	90mm Filter Assembly with Stainless Steel Supp	ort 1
419461	90mm Filter Assembly with PTFE Support	1
419462	90mm Filter Assembly with Removable Glass Frit	: 1
Component Parts		
419470	Glass Funnel, 90mm, 1L, with Screw Collar	1
WF030089	Glass Frit, 90mm	1
419471	Stainless Steel Support, 90mm	1
265422	PTFE Frit, 90mm	1
419465	Support Base, 90mm	1
Accessories		
635525	Filter Flask, 1L, with 40/35 Inner Joint	1

000020	The The second sec	
635526	Filter Flask, 2L, with 40/35 Inner Joint	1
635527	Filter Flask, 1L, Safety Coated, with 40/35 Inner Joint	1

Filter Flasks

Erlenmeyer-style flasks feature heavy-wall glass to provide the mechanical strength needed for vacuum filtration



- Side arms are #2 hose connections that accept standard 1/4" (6mm) I.D. flexible tubing for connection to a vacuum source
- Manufactured from WHEATON 33 low extractable borosilicate glass that conforms to ASTM E 438 Type I, Class A requirements
- Connect a second flask between the filtering flask and the vacuum source to prevent entry of the filtrate into the vacuum source

Cat. No.	Description Q	ty / Case
635229	Filter Flask, 125mL, Graduated, No. 5 Stopper Joint	1
635232	Filter Flask, 1L, Graduated, No. 8 Stopper Joint	1
635233	Filter Flask, 2L, Graduated, No. 8 Stopper Joint	1

Filter Flask, Safety Coated

- Filter flask is coated on the outside with WHEATON's plastisol safety coating
- Autoclavable (121°C, 15 psi, 15 minutes)
- Flask has a #2 hose connection that accepts 1/4" (6mm) I.D. flexible tubing for connection to a vacuum source

Cat. No.	Description	Qty / Case
635245	Filter Flask, 1L, Safety Coated, No. 8 Stopper Join	t 1





Quality, Value and Reliability for Your Autosampler

Chromatography

WHEATON[®] Chromatography Vials and accessories are designed for trouble-free operation in most autosamplers. Products include 12 x 32 autosampler vials, headspace vials and shell vials.

12 x 32 autosampler vials are offered in crimp, snap / crimp and screw cap finishes for use in both GC and HPLC applications. Closures are available in variety of colors and septa materials to ensure chemical compatibility with your sample. For micro sampling, DWK Life Sciences has a selection of limited volume inserts.

Headspace vials feature rounded shoulders and bottoms, allowing for even heating and safer operation at high temperatures. Pressure release seals protect the user and equipment by incorporating bridges and scorelines in the aluminum seal. This design allows the internal pressure to be released when 3.0 ± 0.5 bar has been exceeded.

WHEATON[®] Shell Vials are offered in clear glass, amber glass or polypropylene. Shell vials and snap plug caps can be purchased separately or together as Convenience Packs.

Chromatography

>	Autosampler Vial Sizer	
>	Crimp Top Vials	
>	Crimp Top / Snap Ring Vials	91-92
>	Crimpers & Decappers	
>	Headspace Vials	94
>	Instrument Compatibility Guide	97-98
>	LVI™ Vials	
>	Plastic Vials	
>	Screw Cap Vials	
>	Shell Vials	93
>	Vial Racks	



ABC Vial[™] 12 x 32mm (Available in Convenience Packs)

W225151 W225153 W225150 W225152

- 40% larger opening improves sample accessibility while reducing autosampler needle damage
- Manufactured from clear and amber Type I borosilicate glass
- Available with or without writing patch

Cat. No.	Size (mL)	Description	Qty / Case
W225150	1.8	Clear	1000
W225151	1.8	Clear with Writing Patch	1000
W225152	1.8	Amber	1000
W225153	1.8	Amber with Writing Patch	1000

ABC Screw Caps



W225330-0103 W225330-0105 W225330-0104 W225330-0107

- Manufactured from polypropylene
- 100/pack with 10 packs/case
- Screw caps are available in natural, black, red, blue, yellow or green polypropylene.

Cat. No.	Description	Shelf Pack	Qty / Case			
With White PTFE / Red Silicone Liners						
W225330-01	Natural PP ABC Cap	100	1000			
W225330-0101	Black PP ABC Cap	100	1000			
W225330-0103	Red PP ABC Cap	100	1000			
W225330-0104	Blue PP ABC Cap	100	1000			
W225330-0105	Yellow PP ABC Cap	100	1000			
W225330-0107	Green PP ABC Cap	100	1000			
With Red PTFE / White Silicone Liners						

W225332-02 Natural PP ABC Cap

W225332-02	Natural PP ABC Cap	100	1000
W225332-0201	Black PP ABC Cap	100	1000
W225332-0203	Red PP ABC Cap	100	1000
W225332-0204	Blue PP ABC Cap	100	1000
W225332-0205	Yellow PP ABC Cap	100	1000
W225332-0207	Green PP ABC Cap	100	1000



- Limited volume inserts available separately
- Vials are packaged 100 per shelf pack and 10 packs per case
- 9mm screw thread
- Use with WHEATON ABC Screw Caps

Cat. No.	Size (mL)	Description Qty /	Case
Limited Volur	ne Inserts (Pictur	red with vial)	
225255	0.10	Glass Insert with Top Spring	200
225265	0.25	Glass Insert with Bottom Spring	100
225257	0.25	Polypropylene Insert w/ Bottom Spring	100
225350-631	0.35	Glass Flat Bottom Insert	1000



W225334A-04

Cat. No.	Description	Shelf Pack	Qty / Case					
With Red PTFE / W	With Red PTFE / White Silicone Liners with Slit							
W225338-08	Natural PP ABC Cap	100	1000					
W225338-0801	Black PP ABC Cap	100	1000					
W225338-0804	Blue PP ABC Cap	100	1000					
With Red PTFE / W	hite Silicone / Red PTFE	Liners						
W225333-03	Natural PP ABC Cap	100	1000					
W225333-0301	Black PP ABC Cap	100	1000					
With Blue PTFE / W	/hite Silicone Liners							
W225334A-04	Natural PP ABC Cap	100	1000					
W225334A-0401	Black PP ABC Cap	100	1000					
With Red PTFE Liners								
W225336-06	Natural PP ABC Cap	100	1000					
W225336-0601	Black PP ABC Cap	100	1000					

ABC Vial[™] Convenience Packs (12 x 32mm Screw top with 9mm ABC Screw Cap)

Cat. No.	Vial	Cap Color	Liner	Qty / Case	Vial Cat. No.	Cap Cat. No.
W225154-01	Clear	Natural	White PTFE / Red Silicone	100	W225150	W225330-01
W225154-0101	Clear	Black	White PTFE / Red Silicone	100	W225150	W225330-0101
W225154-0103	Clear	Red	White PTFE / Red Silicone	100	W225150	W225330-0103
W225154-0104	Clear	Blue	White PTFE / Red Silicone	100	W225150	W225330-0104
W225154-0105	Clear	Yellow	White PTFE / Red Silicone	100	W225150	W225330-0105
W225154-0107	Clear	Green	White PTFE / Red Silicone	100	W225150	W225330-0107
W225150-02	Clear	Natural	Red PTFE / White Silicone	100	W225150	W225332-02
W225150-0201	Clear	Black	Red PTFE / White Silicone	100	W225150	W225332-0201
W225150-0204	Clear	Blue	Red PTFE / White Silicone	100	W225150	W225332-0204
W225150-0205	Clear	Yellow	Red PTFE / White Silicone	100	W225150	W225332-0205
W225150-0207	Clear	Green	Red PTFE / White Silicone	100	W225150	W225332-0207
W225150-03	Clear	Natural	Red PTFE / White Silicone / Red PTFE	100	W225150	W225333-03

ABC Vial[™] Convenience Packs (12 x 32mm Screw top with 9mm ABC Screw Cap)

Cat. No.	Vial	Cap Color		Qty / Case	Vial Cat. No.	Cap Cat. No.
W225150-0301	Clear	Black	Red PTFE / White Silicone / Red PTFE	100	W225150	W225333-030
N225154-04	Clear	Natural	Blue PTFE / White Silicone	100	W225150	W225334A-04
N225154-0401	Clear	Black	Blue PTFE / White Silicone	100	W225150	W225334A-040
V225150-08	Clear	Natural	Red PTFE / White Silicone with Slit	100	W225150	W225338-08
N225150-0801	Clear	Black	Red PTFE / White Silicone with Slit	100	W225150	W225338-080
W225150-06	Clear	Natural	Red PTFE	100	W225150	W225336-00
N225150-0601	Clear	Black	Red PTFE	100	W225150	W225336-060
W225150-0804	Clear	Blue	Red PTFE / White Silicone with Slit	100	W225150	W225338-0804
N005155 01		Matural	White DTEE / Ded Cilianes	100	W/00E1E1	W225220.0
W225155-01	Clear with Patch	Natural	White PTFE / Red Silicone	100	W225151	W225330-01
W225155-0101	Clear with Patch	Black	White PTFE / Red Silicone	100	W225151	W225330-010
W225155-0103	Clear with Patch	Red	White PTFE / Red Silicone	100	W225151	W225330-0103
W225155-0104	Clear with Patch	Blue	White PTFE / Red Silicone	100	W225151	W225330-010
N225155-0105	Clear with Patch	Yellow	White PTFE / Red Silicone	100	W225151	W225330-010
N225155-0107	Clear with Patch	Green	White PTFE / Red Silicone	100	W225151	W225330-010
N225151-02	Clear with Patch	Natural	Red PTFE / White Silicone	100	W225151	W225332-03
V225151-0201	Clear with Patch	Black	Red PTFE / White Silicone	100	W225151	W225332-020
W225151-0204	Clear with Patch	Blue	Red PTFE / White Silicone	100	W225151	W225332-020
W225151-0205	Clear with Patch	Yellow	Red PTFE / White Silicone	100	W225151	W225332-020
W225151-0207	Clear with Patch	Green	Red PTFE / White Silicone	100	W225151	W225332-020
W225151-03	Clear with Patch	Natural	Red PTFE / White Silicone / Red PTFE	100	W225151	W225333-03
W225151-0301	Clear with Patch	Black	Red PTFE / White Silicone / Red PTFE	100	W225151	W225333-030
W225151-04	Clear with Patch	Natural	Blue PTFE / White Silicone	100	W225151	W225334A-04
W225151-0401	Clear with Patch	Black	Blue PTFE / White Silicone	100	W225151	W225334A-040
W225151-08	Clear with Patch	Natural	Red PTFE / White Silicone with Slit	100	W225151	W225338-08
W225151-0801	Clear with Patch	Black	Red PTFE / White Silicone with Slit	100	W225151	W225338-080
W225151-06	Clear with Patch	Natural	Red PTFE	100	W225151	W225336-06
W225151-0601	Clear with Patch	Black	Red PTFE	100	W225151	W225336-060
W225151-0804	Clear with Patch	Blue	Red PTFE / White Silicone with Slit	100	W225151	W225338-0804
W225156-01	Amber	Natural	White PTFE / Red Silicone	100	W225152	W225330-01
W225156-0101	Amber	Black	White PTFE / Red Silicone	100	W225152	W225330-010
W225156-0103	Amber	Red	White PTFE / Red Silicone	100	W225152	W225330-0103
W225156-0104	Amber	Blue	White PTFE / Red Silicone	100	W225152	W225330-0104
W225156-0105	Amber	Yellow	White PTFE / Red Silicone	100	W225152	W225330-010
W225156-0107	Amber	Green	White PTFE / Red Silicone	100	W225152	W225330-010
W225152-02	Amber	Natural	Red PTFE / White Silicone	100	W225152	W225332-02
W225152-0201	Amber	Black	Red PTFE / White Silicone	100	W225152	W225332-020
W225152-0204	Amber	Blue	Red PTFE / White Silicone	100	W225152	W225332-020
W225152-0205	Amber	Yellow	Red PTFE / White Silicone	100	W225152	W225332-020
W225152-0207	Amber	Green	Red PTFE / White Silicone	100	W225152	W225332-020
W225152-03	Amber	Natural	Red PTFE / White Silicone / Red PTFE	100	W225152	W225333-03
W225152-0301	Amber	Black	Red PTFE / White Silicone / Red PTFE	100	W225152	W225333-030
W225152-0804	Amber	Blue	Red PTFE / White Silicone with Slit	100	W225152	W225338-0804
W225152-0004	Amber	Natural	Blue PTFE / White Silicone	100	W225152	W225334A-04
W225156-0401	Amber	Black	Blue PTFE / White Silicone	100	W225152	W225334A-0401
W225152-08			Red PTFE / White Silicone with Slit	100	W225152	W225334A-040
W225152-08	Amber Amber	Natural Black	Red PTFE / White Silicone with Sili	100	W225152 W225152	W225338-080
W225152-06	Amber	Natural	Red PTFE	100	W225152	W225336-000
W225152-0601			Red PTFE	100		W225336-060
WZZ515Z=0001	Amber	Black	RedFIFE	100	W225152	WZZ5550-000
W225157-01	Amber with Patch	Natural	White PTFE / Red Silicone	100	W225153	W225330-01
W225157-0101	Amber with Patch	Black	White PTFE / Red Silicone	100	W225153	W225330-010
W225157-0103	Amber with Patch	Red	White PTFE / Red Silicone	100	W225153	W225330-0103
W225157-0104	Amber with Patch	Blue	White PTFE / Red Silicone	100	W225153	W225330-010
W225157-0105	Amber with Patch	Yellow	White PTFE / Red Silicone	100	W225153	W225330-010
W225157-0107	Amber with Patch	Green	White PTFE / Red Silicone	100	W225153	W225330-010
W225153-02	Amber with Patch	Natural	Red PTFE / White Silicone	100	W225153	W225332-02
W225153-0201	Amber with Patch	Black	Red PTFE / White Silicone	100	W225153	W225332-020
W225153-0204	Amber with Patch	Blue	Red PTFE / White Silicone	100	W225153	W225332-0204
W225153-0205	Amber with Patch	Yellow	Red PTFE / White Silicone	100	W225153	W225332-020
W225153-0207	Amber with Patch	Green	Red PTFE / White Silicone	100	W225153	W225332-020
W225153-03	Amber with Patch	Natural	Red PTFE / White Silicone / Red PTFE	100	W225153	W225333-03
W225153-0301	Amber with Patch	Black	Red PTFE / White Silicone / Red PTFE	100	W225153	W225333-030
W225153-0804	Amber with Patch	Blue	Red PTFE / White Silicone with Slit	100	W225153	W225338-080
W225157-04	Amber with Patch	Natural	Blue PTFE / White Silicone	100	W225153	W225334A-04
W225157-0401	Amber with Patch	Black	Blue PTFE / White Silicone	100	W225153	W225334A-040
W225153-08	Amber with Patch	Natural	Red PTFE / White Silicone with Slit	100	W225153	W225338-08
W225153-0801	Amber with Patch	Black	Red PTFE / White Silicone with Slit	100	W225153	W225338-080
W225153-06	Amber with Patch	Natural	Red PTFE	100	W225153	W225336-06

LVI[™] Vial 12 x 32mm

(Available in Convenience Packs)



- Borosilicate glass vial with 300µL glass limited volume insert
- Insert is fused to vial to prevent needle damage
- Writing patch on all vials
- Purchase vials and caps separately or together in convenience packs
- Use with WHEATON ABC Screw Caps

Cat. No	Size (mL)	Description	Qty / Case
9mm ABC S	Screw Cap Vial		
225326	0.3	Clear with Writing Patch	100
225328	0.3	Amber with Writing Patch	100



ABC Screw Caps (See page 81)

WHEATON LVI[™] Vial Convenience Packs (12x32mm Screw Top with 9mm ABC Screw Cap)

		Cap Color	Liner	Qty / Case	Vial Cat. No.	Cap Cat. No.
W225327-01	Clear with Patch	Natural	White PTFE / Red Silicone	100	225326	W225330-01
W225327-0101	Clear with Patch	Black	White PTFE / Red Silicone	100	225326	W225330-0101
W225327-0103	Clear with Patch	Red	White PTFE / Red Silicone	100	225326	W225330-0103
W225327-0104	Clear with Patch	Blue	White PTFE / Red Silicone	100	225326	W225330-0104
W225327-0105	Clear with Patch	Yellow	White PTFE / Red Silicone	100	225326	W225330-0105
W225327-0107	Clear with Patch	Green	White PTFE / Red Silicone	100	225326	W225330-0107
W225326-02	Clear with Patch	Natural	Red PTFE / White Silicone	100	225326	W225332-02
W225326-0201	Clear with Patch	Black	Red PTFE / White Silicone	100	225326	W225332-0201
W225326-0204	Clear with Patch	Blue	Red PTFE / White Silicone	100	225326	W225332-0204
W225326-0205	Clear with Patch	Yellow	Red PTFE / White Silicone	100	225326	W225332-0205
W225326-0207	Clear with Patch	Green	Red PTFE / White Silicone	100	225326	W225332-0207
W225326-03	Clear with Patch	Natural	Red PTFE / White Silicone / Red PTFE	100	225326	W225333-03
W225326-0301	Clear with Patch	Black	Red PTFE / White Silicone / Red PTFE	100	225326	W225333-0301
W225326-04	Clear with Patch	Natural	Blue PTFE / White Silicone	100	225326	W225334A-04
W225326-0401	Clear with Patch	Black	Blue PTFE / White Silicone	100	225326	W225334A-0401
W225326-08	Clear with Patch	Natural	Red PTFE / White Silicone with Slit	100	225326	W225338-08
W225326-0801	Clear with Patch	Black	Red PTFE / White Silicone with Slit	100	225326	W225338-0801
W225326-06	Clear with Patch	Natural	Red PTFE	100	225326	W225336-06
W225326-0601	Clear with Patch	Black	Red PTFE	100	225326	W225336-0601
W225329-01	Amber with Patch	Natural	White PTFE / Red Silicone	100	225328	W225330-01
W225329-0101	Amber with Patch	Black	White PTFE / Red Silicone	100	225328	W225330-0101
W225329-0103	Amber with Patch	Red	White PTFE / Red Silicone	100	225328	W225330-0103
W225329-0104	Amber with Patch	Blue	White PTFE / Red Silicone	100	225328	W225330-0104
W225329-0105	Amber with Patch	Yellow	White PTFE / Red Silicone	100	225328	W225330-0105
W225329-0107	Amber with Patch	Green	White PTFE / Red Silicone	100	225328	W225330-0107
W225328-02	Amber with Patch	Natural	Red PTFE / White Silicone	100	225328	W225332-02
W225328-0201	Amber with Patch	Black	Red PTFE / White Silicone	100	225328	W225332-0201
W225328-0204	Amber with Patch	Blue	Red PTFE / White Silicone	100	225328	W225332-0204
W225328-0205	Amber with Patch	Yellow	Red PTFE / White Silicone	100	225328	W225332-0205
W225328-0207	Amber with Patch	Green	Red PTFE / White Silicone	100	225328	W225332-0207
W225328-03	Amber with Patch	Natural	Red PTFE / White Silicone / Red PTFE	100	225328	W225333-03
W225328-0301	Amber with Patch	Black	Red PTFE / White Silicone / Red PTFE	100	225328	W225333-0301
W225328-04	Amber with Patch	Natural	Blue PTFE / White Silicone	100	225328	W225334A-04
W225328-0401	Amber with Patch	Black	Blue PTFE / White Silicone	100	225328	W225334A-0401
W225328-08	Amber with Patch	Natural	Red PTFE / White Silicone with Slit	100	225328	W225338-08
W225328-0801	Amber with Patch	Black	Red PTFE / White Silicone with Slit	100	225328	W225338-0801
W225328-06	Amber with Patch	Natural	Red PTFE	100	225328	W225336-06
W225328-0601	Amber with Patch	Black	Red PTFE	100	225328	W225336-0601

Standard Opening Vial 12 x 32mm



- Manufactured from clear and amber Type I borosilicate glass
- Limited volume inserts available separately
- Screw cap and septa available separately
- Purchase vials and caps separately or together in convenience packs

Cat. No.	Size (mL)	Description	Cap Size	Qty / Case
Standard O				
W225900	1.8	Clear Vial	8-425	1000
W225910	1.8	Amber Vial 8-425		1000
Limited Volu	ume Inserts	s (Pictured with Vial)		
225260	0.10	Glass Insert with Bottom Sp	oring	100
225350-531	0.25	Glass Flat Bottom Insert		1000

Cat. No.	Size	Description (Qty / Case
Preassemb	led Open [.]	Top Caps and Septa	
240602	8-425	Black Polypropylene Cap	
		with PTFE / Silicone Liner	100
242245	8-425	Natural Polypropylene cap with 10 mil Sept	a 1000
Open Top Ca	aps		
W240506	8-425	Black Phenolic Cap	200
Septa for Op	oen Top C	aps	
W240580	8mm	Red PTFE Faced Silicone	100
W240581A	8mm	PTFE Faced Silicone	100
Convenienc	e Packs		
225170	1.8mL	Clear Vial with Unassembled Cap and	
		PTFE / Silicone Septa	240
224950	1.8mL	Clear Vial in Vial File® with Pre-assembled C	Сар
		and PTFE / Silicone Septa	60

12 x 32mm Polypropylene Vial with Insert



- Economical alternative to glass
- Manufactured from chemical resistant polypropylene
- Vials are packaged 100 per shelf pack and 10 packs per case
- Conical interior ensures maximum retrieval of contents without the hassle of using removable inserts

Cat. No	Insert Size	Closure Style	Closure Size	Qty / Case
W225181	300µL	ABC Screw Thread Fi	nish 9mm	1000
225185	300µL	Screw Thread Finish	8-425	1000
W225186	500µL	Screw Thread Finish	10-425	1000
W225237	750µL	Screw Thread Finish	10-425	1000

12 x 32mm Glass / Plastic Vial with 0.1mL Insert



- Thermoplastic polymer outer shell provides safety from breakage
- Type I borosilicate glass insert for contact with sample
- 100µL glass insert volume
- Conical interior ensures maximum retrival of contents without the hassle of using removable inserts

Cat. No	Closure Style	Closure Size	Qty / Case
Clear Vial			
225195	Screw Top Finish	8-425	100
Amber Vial			
225205	Screw Top Finish	8-425	100

E-Z Vial® with Step 12 x 32mm



 Innovative design of the vial and limited volume insert enables the insert to be precisely centered inside the vial

- Manufactured from clear and amber Type I borosilicate glass
- Limited volume inserts with step available separately
- Purchase vials and caps separately

Cat. No.	Size (mL)	Description	Cap Size	Qty / Case
E-Z Vials v	vith Step			
224626	1.8	Clear	10-425	1000
224627	1.8	Clear with Writing Patch	10-425	1000
224628	1.8	Amber	10-425	1000
224629	1.8	Amber with Writing Patch	10-425	1000
Limited Vo	lume Inser	ts (Pictured with Vial)		
225258	0.25	Glass Insert for Vial with Ste	ep	100
225259	0.25	Polypropylene Insert for Via	l with Step	100

Screw Top Vial 15 x 45mm



- Manufactured from clear and amber Type I borosilicate glass
- Limited volume inserts available separately
- Purchase vials and caps separately

Cat. No.	Size (mL)	Description	Cap Size	Qty / Case
15 x 45mm	n Screw To	op Vials		
224794-01	4	Clear with Writing Patch	13-425	1000
224795	4	Amber	13-425	1000
224795-01	4	Amber with Writing Patch	13-425	1000
Limited Vo	lume Inse	rts (Pictured with Vial)		
225268	0.30	Glass Insert with Bottom Sp	ring	100

Caps for Screw Thread Vials




Pre-assembled black polypropylene (PP) screw cap with septa

Cat. No.	Size (mm)	Description	Qty / Case
Preassem	bled Open Top	Caps and Septa	
242760	10-425	Black PP Cap with ETFE Red Rubber	100
242761	10-425	Black PP Cap with PTFE / Silicone / PTFE	100
242762	10-425	Black PP Cap with PTFE / Silicone	100
242766	10-425	Natural PP cap with 10 mil Septa	1000
242768	13-425	Black PP Cap with PTFE / Silicone Liner	100
242247	13-425	Natural PP cap with 10 mil Septa	1000
Solid Top	Caps		
242765	10-425	Black PP Unlined Cap	1000

WHEATON® VIAL RACKS

WHEATON Vial Racks are offered in a variety of sizes. These racks are manufactured from polypropylene for durability and can be easily cleaned in an automatic washer or autoclaved. WHEATON racks are sturdy and can be stacked, even when the vials are in place.

- > Manufactured from polypropylene
- > Easy to clean and autoclavable
- > Size of the rack depends on vial OD
- > Alpha numeric indexing



88

E-Z Vial[®] 12 x 32mm Crimp Top

(Available in Convenience Packs)



- 40% larger opening improves sample accessibility while reducing autosampler needle damage
- Manufactured from Type I borosilicate glass
- Purchase vials and caps separately or together in convenience packs
- Available with or without writing patch

Cat. No.	Size (mL)	Description	Qty / Case
E-Z Vial			
225175	1.8	Clear	1000
225174	1.8	Clear w/ Writing patch	1000
225172	1.8	Amber	1000
225173	1.8	Amber w/ Writing patch	1000

Standard Opening Crimp Vial 12 x 32mm



- Original design used in most autosamplers
- Manufactured from Type I borosilicate glass
- Available with or without writing patch
- Limited volume inserts available separately

Cat. No.	Size (mL)	Description	Qty / Case
Standard Crim	np Vial		
223682	1.5	Clear	1000
223682-01	1.5	Clear, with Writing Patch	1000
223692	1.5	Amber	1000
223692-01	1.5	Amber, with Writing Patch	1000

Limited Volume Inserts

(For E-Z Vials $^{\circ}$ with Wide Opening)



Cat. No.	Size (mL)	Description Q	ty / Case		
Limited Volume Inserts (Pictured with Vial)					
225255	0.10	Glass Insert with Top Spring	200		
225265	0.25	Glass Insert with Bottom Spring	100		
225257	0.25	Polypropylene Insert w/ Bottom Sprin	g 100		
225350-631	0.35	Glass Flat Bottom Insert	1000		

Limited Volume Inserts

(For Standard Opening Vials)



Cat. No.	Size (mL)	Description	Qty / Case
Limited Volume	e Insert (Picture	d with Vial)	
225260	0.10	Glass Insert with Bottom Spring	100
225350-531	0.25	Glass Flat Bottom Insert	1000

E-Z Seals[™] 11mm Aluminum



- For use with 12 x 32mm crimp top vials
- Large target diameter

Choice of liner

Seals available in 4 colors

Cat. No.	Description	Shelf Pack	Qty / Case
With Natural P	TFE / Red Silicone		
224211-01	Natural Aluminum	100	1000
224211-05	Blue Aluminum	100	1000
224211-06	Red Aluminum	100	1000
224211-07	Green Aluminum	100	1000
With Natural P	TFE / Natural Silicone Line	r	
224219-01	Natural Aluminum	100	1000
224219-05	Blue Aluminum	100	1000
224219-06	Red Aluminum	100	1000
224219-07	Green Aluminum	100	1000
With Red PTFE	/ Natural Silicone / Red PT	FE Liner	
224231-01	Natural Aluminum	100	1000
224231-05	Blue Aluminum	100	1000
224231-06	Red Aluminum	100	1000
224231-07	Green Aluminum	100	1000
With PTFE / G	ray Butyl Liner		
224235-01	Natural Aluminum	100	1000

E-Z Vial [®] 12 x 32mm Crimp Top Convenience Packs (12 x 32mm Crimp Top Vial with 11mm E-Z Sea	E-Z Via	.° 12 x 32mm Crim	p Top Convenience	Packs (12 x 32mm Crim	p Top Vial with 11mm E-Z Seal
---	---------	-------------------	-------------------	-----------------------	-------------------------------

Cat. No.	Vial	Seal Color	Septum	Qty / Case	Vial Cat. No.	Seal Cat. No.
W225175-01	Clear	Natural	PTFE / Red Rubber	100	225175	224211-01
W225175-0103	Clear	Red	PTFE / Red Rubber	100	225175	224211-05
W225175-0104	Clear	Blue	PTFE / Red Rubber	100	225175	224211-06
W225175-0107	Clear	Green	PTFE / Red Rubber	100	225175	224211-07
W225175-02	Clear	Natural	PTFE / Silicone	100	225175	224219-01
W225175-0203	Clear	Red	PTFE / Silicone	100	225175	224219-05
W225175-0204	Clear	Blue	PTFE / Silicone	100	225175	224219-06
W225175-0207	Clear	Green	PTFE / Silicone	100	225175	224219-07
W225175-0303	Clear	Red	PTFE / Silicone / PTFE	100	225175	224231-05
W225175-0304	Clear	Blue	PTFE / Silicone / PTFE	100	225175	224231-06
W225174-01	Clear with Patch	Natural	PTFE / Red Rubber	100	225174	224211-01
W225174-0103	Clear with Patch	Red	PTFE / Red Rubber	100	225174	224211-05
W225174-0104	Clear with Patch	Blue	PTFE / Red Rubber	100	225174	224211-06
W225174-0107	Clear with Patch	Green	PTFE / Red Rubber	100	225174	224211-07
W225174-02	Clear with Patch	Natural	PTFE / Silicone	100	225174	224219-01
W225174-0203	Clear with Patch	Red	PTFE / Silicone	100	225174	224219-05
W225174-0204	Clear with Patch	Blue	PTFE / Silicone	100	225174	224219-06
W225174-0207	Clear with Patch	Green	PTFE / Silicone	100	225174	224219-07
W225174-0303	Clear with Patch	Red	PTFE / Silicone / PTFE	100	225174	224231-05
W225174-0304	Clear with Patch	Blue	PTFE / Silicone / PTFE	100	225174	224231-06
W225172-01	Amber	Natural	PTFE / Red Rubber	100	225172	224211-01
W225172-0103	Amber	Red	PTFE / Red Rubber	100	225172	224211-05
W225172-0104	Amber	Blue	PTFE / Red Rubber	100	225172	224211-06
W225172-0107	Amber	Green	PTFE / Red Rubber	100	225172	224211-07
W225172-02	Amber	Natural	PTFE / Silicone	100	225172	224219-01
W225172-0203	Amber	Red	PTFE / Silicone	100	225172	224219-05
W225172-0204	Amber	Blue	PTFE / Silicone	100	225172	224219-06
W225172-0207	Amber	Green	PTFE / Silicone	100	225172	224219-07
W225172-0303	Amber	Red	PTFE / Silicone / PTFE	100	225172	224231-05
W225172-0304	Amber	Blue	PTFE / Silicone / PTFE	100	225172	224231-06
W225173-01	Amber with Patch	Natural	PTFE / Red Rubber	100	225173	224211-01
W225173-0103	Amber with Patch	Red	PTFE / Red Rubber	100	225173	224211-05
W225173-0104	Amber with Patch	Blue	PTFE / Red Rubber	100	225173	224211-06
W225173-0107	Amber with Patch	Green	PTFE / Red Rubber	100	225173	224211-07
W225173-02	Amber with Patch	Natural	PTFE / Silicone	100	225173	224219-01
W225173-0203	Amber with Patch	Red	PTFE / Silicone	100	225173	224219-05
W225173-0204	Amber with Patch	Blue	PTFE / Silicone	100	225173	224219-06
W225173-0207	Amber with Patch	Green	PTFE / Silicone	100	225173	224219-07
W225173-0303	Amber with Patch	Red	PTFE / Silicone / PTFE	100	225173	224231-05
W225173-0304	Amber with Patch	Blue	PTFE / Silicone / PTFE	100	225173	224231-06

LVI[™] Vials 12 x 32mm Crimp Top



- Borosilicate glass vial with 300µL glass limited volume insert
- Limited Volume Insert is fused to vial which prevents needle damage
- Writing patch on all vials
- Purchase vials and caps separately or together in convenience packs

Cat. No.	Size (mL)	Description	Qty / Case
LVI Vial			
225220-01	0.3	Clear with Writing Patch	100
225221-01	0.3	Amber with Writing Patch	100



E-Z Seals[™] 11mm Aluminum (See page 86)

LVI[™] Vials 12 x 32mm Crimp Top Convenience Packs

- 12 x 32mm LVI[™] Vial & 11mm Aluminum E-Z Seal[™]
- Choose clear or amber glass vial
- Writing patch on all vials

Cat. No.	Vial	Seal Color	Septum	Qty / Case	Vial Cat. No.	Seal Cat. No.
W225223-01	Clear with Patch	Natural	PTFE / Red Rubber	100	225220-01	224211-01
W225225-01	Amber with Patch	Natural	PTFE / Red Rubber	100	225221-01	224211-01



E-Z Vial $^{\circ}$ with Snap Ring 12 x 32mm

(Available in Convenience Packs)



- Snap ring vials eliminate the need for crimping and decapping tools
- Vials accept snap cap or 11mm aluminum seal
- 40% larger opening improves sample accessibility while reducing auto sampler needle damage
- Clear or amber Type I borosilicate glass

Cat. No.	Size (mL)	Description	Qty / Case
E-Z Vial with	Snap Ring		
225179	1.8	Clear	1000
225179-01	1.8	Clear with Writing Patch	1000
225179-02	1.8	Amber	1000
225179-03	1.8	Amber with Writing Patch	1000

11mm Snap Caps



- Eliminate the need for crimping and decapping tools
- Fits the WHEATON E-Z Vials[®] with Snap Ring top
- Manufactured from polyethylene
- Choose from 5 colored caps and a variety of septa

Cat. No.	Description	Shelf Pack	Qty / Case
With PTFE / Red	d Rubber Septa		
242786	Natural Cap	100	1000
With PTFE / Sili	cone Septa		
242775	Natural Cap with Cross Slit	100	1000
242776	Natural Cap	100	1000
242776-01	Blue Cap	100	1000
242776-02	Green Cap	100	1000
242776-04	Red Cap	100	1000
242776-05	Yellow Cap	100	1000
With Red PTFE	/ Silicone / Red PTFE Septa		
242772	Natural Cap	100	1000
242772-01	Blue Cap	100	1000
242772-02	Green Cap	100	1000
242772-04	Red Cap	100	1000
242772-05	Yellow Cap	100	1000
242772-06	Natural Cap with Star Slit	100	1000
With PTFE Sept	а		
242782	Natural Cap	100	1000

Limited Volume Inserts

(For Snap Ring Vials)



- Available with or without writing patch
- Glass and polypropylene limited volume inserts
- Purchase vials and snap caps separately or together in convenience packs
- Packaged in shrink-wrapped trays of 100 for convenience and cleanliness

Cat. No.	Size (mL)	Description	Qty / Case
Limited Volum	e Inserts (Pictured	d with Vial)	
225255	0.10	Glass Insert with Top Spring	200
225265	0.25	Glass Insert with Bottom Sprir	ng 100
225257	0.25	Polypropylene Insert w/ Bottom	Spring 100
225350-631	0.35	Glass Flat Bottom Insert	1000

12 x 32mm Polypropylene Vial with Insert



- Economical alternative to glass
- Manufactured from chemical resistant polypropylene
- Vials are packaged 100 per shelf pack and 10 packs per case
- Conical interior ensures maximum retrieval of contents without the hassle of removable inserts

Cat. No.	Insert Size	Closure Style	Closure Size	Qty / Case
225180	300µL	Snap / Crimp Fin	ish 11mm	1000
W225187	500µL	Snap / Crimp Fin	ish 11mm	1000
225235	750µL	Snap / Crimp Fin	ish 11mm	1000

12 x 32mm Glass / Plastic Vial with 0.1mL Insert



- Thermoplastic polymer outer shell provides safety from breakage
- Type I borosilicate glass insert for contact with sample
- 100µL glass insert volume
- Conical interior ensures maximum retrieval of contents without the hassle of removable inserts


Cat. No	Closure Style	Color	Closure Size	Qty / Case
225190	Snap / Crimp Finish	Clear	11mm	100
225200	Snap / Crimp Finish	Amber	11mm	100

E-Z Vial[®] with Snap Ring Convenience packs (12 x 32mm Snap Top with 11mm Snap Cap)

W224620-01 Clear Natural PTFE / Red Rubber 100 225179 W224620-0203 Clear Natural PTFE / Silicone 100 225179 W224620-0203 Clear Red PTFE / Silicone 100 225179 W224620-0204 Clear Blue PTFE / Silicone 100 225179 W224620-0207 Clear Green PTFE / Silicone 100 225179 W224620-0207 Clear Natural PTFE / Silicone / PTFE 100 225179 W224620-0303 Clear Natural PTFE / Silicone / PTFE 100 225179 W224620-0304 Clear Blue PTFE / Silicone / PTFE 100 225179 W224620-0307 Clear Green PTFE / Silicone / PTFE 100 225179 W224621-02 Clear with Patch Natural PTFE / Silicone 100 225179-01 W224621-0203 Clear with Patch Red PTFE / Silicone 100 225179-01 W224621-0203 Clear with Patch <t< th=""><th>Cap Cat. No.</th></t<>	Cap Cat. No.
W224620-0203 Clear Red PTFE / Silicone 100 225179 W224620-0204 Clear Blue PTFE / Silicone 100 225179 W224620-0205 Clear Yellow PTFE / Silicone 100 225179 W224620-0207 Clear Green PTFE / Silicone / PTFE 100 225179 W224620-030 Clear Red PTFE / Silicone / PTFE 100 225179 W224620-0303 Clear Red PTFE / Silicone / PTFE 100 225179 W224620-0304 Clear Blue PTFE / Silicone / PTFE 100 225179 W224620-0307 Clear Yellow PTFE / Silicone / PTFE 100 225179 W224621-01 Clear with Patch Natural PTFE / Silicone 100 225179-01 W224621-0203 Clear with Patch Red PTFE / Silicone 100 225179-01 W224621-0203 Clear with Patch Red PTFE / Silicone 100 225179-01 W224621-0203 Clear with Patch	242786
W224620-0204 Clear Blue PTEF / Silicone 100 225179 W224620-0207 Clear Yellow PTEF / Silicone 100 225179 W224620-0207 Clear Green PTEF / Silicone 100 225179 W224620-030 Clear Red PTEF / Silicone / PTEE 100 225179 W224620-0304 Clear Red PTEF / Silicone / PTEE 100 225179 W224620-0305 Clear Yellow PTEF / Silicone / PTEE 100 225179 W224620-0307 Clear Green PTEF / Silicone / PTEE 100 225179 W224621-01 Clear with Patch Natural PTEF / Silicone 100 225179-01 W224621-0203 Clear with Patch Natural PTEF / Silicone 100 225179-01 W224621-0203 Clear with Patch Red PTEF / Silicone 100 225179-01 W224621-0203 Clear with Patch Red PTE / Silicone 100 225179-01 W224621-0203 Clear with Pa	242776
W224620-0205 Clear Yellow PTFE / Silicone 100 225179 W224620-0207 Clear Green PTFE / Silicone 100 225179 W224620-03 Clear Natural PTFE / Silicone / PTFE 100 225179 W224620-0304 Clear Red PTFE / Silicone / PTFE 100 225179 W224620-0305 Clear Blue PTE / Silicone / PTFE 100 225179 W224620-0307 Clear Green PTFE / Silicone / PTFE 100 225179-01 W224621-01 Clear with Patch Natural PTFE / Silicone 100 225179-01 W224621-020 Clear with Patch Red PTFE / Silicone 100 225179-01 W224621-0203 Clear with Patch Red PTFE / Silicone 100 225179-01 W224621-0204 Clear with Patch Red PTFE / Silicone 100 225179-01 W224621-0207 Clear with Patch Green PTFE / Silicone 100 225179-01 W224621-0303 <td< td=""><td>242776-04</td></td<>	242776-04
W224620-0207 Clear Green PTFE / Silicone 100 225179 W224620-030 Clear Natural PTEF / Silicone / PTFE 100 225179 W224620-0303 Clear Red PTFE / Silicone / PTFE 100 225179 W224620-0304 Clear Blue PTEF / Silicone / PTFE 100 225179 W224620-0305 Clear Yellow PTFE / Silicone / PTFE 100 225179 W224620-0307 Clear Green PTFE / Silicone / PTFE 100 225179-01 W224621-01 Clear with Patch Natural PTFE / Silicone 100 225179-01 W224621-020 Clear with Patch Red PTFE / Silicone 100 225179-01 W224621-0204 Clear with Patch Blue PTFE / Silicone 100 225179-01 W224621-0204 Clear with Patch Yellow PTFE / Silicone 100 225179-01 W224621-0205 Clear with Patch Green PTFE / Silicone 100 225179-01 W224621-0303 <td>242776-01</td>	242776-01
W224620-03 Clear Natural PTFE / Silicone / PTFE 100 225179 W224620-0303 Clear Red PTFE / Silicone / PTFE 100 225179 W224620-0305 Clear Blue PTFE / Silicone / PTFE 100 225179 W224620-0305 Clear Yellow PTFE / Silicone / PTFE 100 225179 W224620-0307 Clear Green PTFE / Silicone / PTFE 100 225179 W224621-01 Clear with Patch Natural PTFE / Silicone 100 225179-01 W224621-020 Clear with Patch Natural PTFE / Silicone 100 225179-01 W224621-0203 Clear with Patch Red PTFE / Silicone 100 225179-01 W224621-0204 Clear with Patch Red PTFE / Silicone 100 225179-01 W224621-0205 Clear with Patch Green PTFE / Silicone 100 225179-01 W224621-0303 Clear with Patch Red PTFE / Silicone / PTFE 100 225179-01 W	242776-05
W224620-0303 Clear Red PTFE / Silicone / PTFE 100 225179 W224620-0304 Clear Blue PTFE / Silicone / PTFE 100 225179 W224620-0305 Clear Yellow PTFE / Silicone / PTFE 100 225179 W224620-0307 Clear Green PTFE / Silicone / PTFE 100 225179 W224621-01 Clear with Patch Natural PTFE / Red Rubber 100 225179-01 W224621-020 Clear with Patch Natural PTFE / Silicone 100 225179-01 W224621-0203 Clear with Patch Red PTFE / Silicone 100 225179-01 W224621-0204 Clear with Patch Blue PTFE / Silicone 100 225179-01 W224621-0207 Clear with Patch Green PTFE / Silicone 100 225179-01 W224621-030 Clear with Patch Natural PTFE / Silicone / PTFE 100 225179-01 W224621-0303 Clear with Patch Red PTFE / Silicone / PTFE 100 225179-01	242776-02
W224620-0304 Clear Blue PTFE / Silicone / PTFE 100 225179 W224620-0305 Clear Yellow PTFE / Silicone / PTFE 100 225179 W224620-0307 Clear with Patch Natural PTFE / Silicone / PTFE 100 225179-01 W224621-02 Clear with Patch Natural PTFE / Silicone 100 225179-01 W224621-0203 Clear with Patch Red PTFE / Silicone 100 225179-01 W224621-0204 Clear with Patch Red PTFE / Silicone 100 225179-01 W224621-0204 Clear with Patch Blue PTFE / Silicone 100 225179-01 W224621-0204 Clear with Patch Blue PTFE / Silicone 100 225179-01 W224621-0207 Clear with Patch Natural PTFE / Silicone / PTFE 100 225179-01 W224621-0303 Clear with Patch Natural PTFE / Silicone / PTFE 100 225179-01 W224621-0304 Clear with Patch Red PTFE / Silicone / PTFE 100	242772
W224620-0305 Clear Yellow PTFE / Silicone / PTFE 100 225179 W224620-0307 Clear Green PTFE / Silicone / PTFE 100 225179 W224621-01 Clear with Patch Natural PTFE / Red Rubber 100 225179-01 W224621-0203 Clear with Patch Red PTFE / Silicone 100 225179-01 W224621-0203 Clear with Patch Red PTFE / Silicone 100 225179-01 W224621-0204 Clear with Patch Blue PTFE / Silicone 100 225179-01 W224621-0205 Clear with Patch Yellow PTFE / Silicone 100 225179-01 W224621-0207 Clear with Patch Green PTFE / Silicone / PTFE 100 225179-01 W224621-0303 Clear with Patch Red PTFE / Silicone / PTFE 100 225179-01 W224621-0304 Clear with Patch Red PTFE / Silicone / PTFE 100 225179-01 W224621-0307 Clear with Patch Blue PTFE / Silicone / PTFE 100 2251	242772-04
W224620-0307 Clear Green PTFE / Silicone / PTFE 100 225179 W224621-01 Clear with Patch Natural PTFE / Red Rubber 100 225179-01 W224621-02 Clear with Patch Natural PTFE / Silicone 100 225179-01 W224621-0203 Clear with Patch Red PTFE / Silicone 100 225179-01 W224621-0204 Clear with Patch Blue PTFE / Silicone 100 225179-01 W224621-0205 Clear with Patch Yellow PTFE / Silicone 100 225179-01 W224621-030 Clear with Patch Green PTFE / Silicone 100 225179-01 W224621-030 Clear with Patch Natural PTFE / Silicone / PTFE 100 225179-01 W224621-030 Clear with Patch Red PTFE / Silicone / PTFE 100 225179-01 W224621-0304 Clear with Patch Red PTFE / Silicone / PTFE 100 225179-01 W224621-0307 Clear with Patch Green PTFE / Silicone 100 225	242772-01
W224621-01 Clear with Patch Natural PTFE / Red Rubber 100 225179-01 W224621-02 Clear with Patch Natural PTFE / Silicone 100 225179-01 W224621-0203 Clear with Patch Red PTFE / Silicone 100 225179-01 W224621-0204 Clear with Patch Blue PTFE / Silicone 100 225179-01 W224621-0205 Clear with Patch Yellow PTFE / Silicone 100 225179-01 W224621-0207 Clear with Patch Green PTFE / Silicone 100 225179-01 W224621-0303 Clear with Patch Red PTFE / Silicone / PTFE 100 225179-01 W224621-0303 Clear with Patch Red PTFE / Silicone / PTFE 100 225179-01 W224621-0304 Clear with Patch Blue PTFE / Silicone / PTFE 100 225179-01 W224621-0305 Clear with Patch Red PTFE / Silicone / PTFE 100 225179-01 W224621-0307 Clear with Patch Sereen PTFE / Silicone / PTFE 100<	242772-05
W224621-02 Clear with Patch Natural PTFE / Silicone 100 225179-01 W224621-0203 Clear with Patch Red PTFE / Silicone 100 225179-01 W224621-0204 Clear with Patch Blue PTFE / Silicone 100 225179-01 W224621-0205 Clear with Patch Yellow PTFE / Silicone 100 225179-01 W224621-030 Clear with Patch Green PTFE / Silicone / PTFE 100 225179-01 W224621-030 Clear with Patch Red PTFE / Silicone / PTFE 100 225179-01 W224621-0303 Clear with Patch Red PTFE / Silicone / PTFE 100 225179-01 W224621-0304 Clear with Patch Blue PTFE / Silicone / PTFE 100 225179-01 W224621-0305 Clear with Patch Blue PTFE / Silicone / PTFE 100 225179-01 W224622-010 Amber Natural PTFE / Silicone / PTFE 100 225179-02 W224622-020 Amber Natural PTFE / Silicone 100	242772-02
W224621-0203 Clear with Patch Red PTFE / Silicone 100 225179-01 W224621-0204 Clear with Patch Blue PTFE / Silicone 100 225179-01 W224621-0205 Clear with Patch Yellow PTFE / Silicone 100 225179-01 W224621-0207 Clear with Patch Green PTFE / Silicone / PTFE 100 225179-01 W224621-030 Clear with Patch Red PTFE / Silicone / PTFE 100 225179-01 W224621-0303 Clear with Patch Red PTFE / Silicone / PTFE 100 225179-01 W224621-0304 Clear with Patch Blue PTFE / Silicone / PTFE 100 225179-01 W224621-0305 Clear with Patch Blue PTFE / Silicone / PTFE 100 225179-01 W224622-0307 Clear with Patch Green PTFE / Silicone / PTFE 100 225179-02 W224622-02 Amber Natural PTFE / Silicone / PTFE 100 225179-02 W224622-0204 Amber Natural PTFE / Silicone 100	242786
W224621-0204 Clear with Patch Blue PTFE / Silicone 100 225179-01 W224621-0205 Clear with Patch Yellow PTFE / Silicone 100 225179-01 W224621-0207 Clear with Patch Green PTFE / Silicone 100 225179-01 W224621-030 Clear with Patch Natural PTFE / Silicone / PTFE 100 225179-01 W224621-0303 Clear with Patch Red PTFE / Silicone / PTFE 100 225179-01 W224621-0304 Clear with Patch Red PTFE / Silicone / PTFE 100 225179-01 W224621-0305 Clear with Patch Blue PTFE / Silicone / PTFE 100 225179-01 W224621-0307 Clear with Patch Yellow PTFE / Silicone / PTFE 100 225179-01 W224622-01 Amber Natural PTFE / Silicone 100 225179-02 W224622-020 Amber Natural PTFE / Silicone 100 225179-02 W224622-0203 Amber Red PTFE / Silicone 100 225179-02	242776
W224621-0205 Clear with Patch Yellow PTFE / Silicone 100 225179-01 W224621-0207 Clear with Patch Green PTFE / Silicone 100 225179-01 W224621-030 Clear with Patch Natural PTFE / Silicone / PTFE 100 225179-01 W224621-0303 Clear with Patch Red PTFE / Silicone / PTFE 100 225179-01 W224621-0304 Clear with Patch Blue PTFE / Silicone / PTFE 100 225179-01 W224621-0305 Clear with Patch Blue PTFE / Silicone / PTFE 100 225179-01 W224621-0307 Clear with Patch Green PTFE / Silicone / PTFE 100 225179-02 W224622-01 Amber Natural PTFE / Silicone 100 225179-02 W224622-020 Amber Natural PTFE / Silicone 100 225179-02 W224622-0203 Amber Red PTFE / Silicone 100 225179-02 W224622-0204 Amber Blue PTFE / Silicone 100 225179-02	242776-04
W224621-0207 Clear with Patch Green PTFE / Silicone 100 225179-01 W224621-03 Clear with Patch Natural PTFE / Silicone / PTFE 100 225179-01 W224621-0303 Clear with Patch Red PTFE / Silicone / PTFE 100 225179-01 W224621-0304 Clear with Patch Blue PTFE / Silicone / PTFE 100 225179-01 W224621-0305 Clear with Patch Blue PTFE / Silicone / PTFE 100 225179-01 W224621-0307 Clear with Patch Yellow PTFE / Silicone / PTFE 100 225179-01 W224622-01 Amber Natural PTFE / Silicone / PTFE 100 225179-02 W224622-02 Amber Natural PTFE / Silicone / PTFE 100 225179-02 W224622-0203 Amber Natural PTFE / Silicone 100 225179-02 W224622-0204 Amber Blue PTFE / Silicone 100 225179-02 W224622-0205 Amber Yellow PTFE / Silicone 100 225179-02	242776-01
W224621-03 Clear with Patch Natural PTFE / Silicone / PTFE 100 225179-01 W224621-0303 Clear with Patch Red PTFE / Silicone / PTFE 100 225179-01 W224621-0304 Clear with Patch Blue PTFE / Silicone / PTFE 100 225179-01 W224621-0305 Clear with Patch Yellow PTFE / Silicone / PTFE 100 225179-01 W224621-0307 Clear with Patch Yellow PTFE / Silicone / PTFE 100 225179-01 W224622-01 Amber Natural PTFE / Silicone / PTFE 100 225179-02 W224622-02 Amber Natural PTFE / Silicone 100 225179-02 W224622-0203 Amber Red PTFE / Silicone 100 225179-02 W224622-0204 Amber Blue PTFE / Silicone 100 225179-02 W224622-0205 Amber Ptellow PTFE / Silicone 100 225179-02 W224622-0207 Amber Green PTFE / Silicone 100 225179-02	242776-05
W224621-0303 Clear with Patch Red PTFE / Silicone / PTFE 100 225179-01 W224621-0304 Clear with Patch Blue PTFE / Silicone / PTFE 100 225179-01 W224621-0305 Clear with Patch Yellow PTFE / Silicone / PTFE 100 225179-01 W224621-0307 Clear with Patch Yellow PTFE / Silicone / PTFE 100 225179-01 W224622-010 Amber Natural PTFE / Red Rubber 100 225179-02 W224622-02 Amber Natural PTFE / Silicone 100 225179-02 W224622-0203 Amber Red PTFE / Silicone 100 225179-02 W224622-0204 Amber Blue PTFE / Silicone 100 225179-02 W224622-0205 Amber Blue PTFE / Silicone 100 225179-02 W224622-0207 Amber Green PTFE / Silicone 100 225179-02 W224622-0303 Amber Green PTFE / Silicone 100 225179-02 W224622-0303	242776-02
W224621-0304 Clear with Patch Blue PTFE / Silicone / PTFE 100 225179-01 W224621-0305 Clear with Patch Yellow PTFE / Silicone / PTFE 100 225179-01 W224621-0307 Clear with Patch Green PTFE / Silicone / PTFE 100 225179-01 W224622-01 Amber Natural PTFE / Red Rubber 100 225179-02 W224622-020 Amber Natural PTFE / Silicone 100 225179-02 W224622-0203 Amber Red PTFE / Silicone 100 225179-02 W224622-0204 Amber Red PTFE / Silicone 100 225179-02 W224622-0205 Amber Blue PTFE / Silicone 100 225179-02 W224622-0205 Amber Green PTFE / Silicone 100 225179-02 W224622-030 Amber Green PTFE / Silicone 100 225179-02 W224622-0303 Amber Natural PTFE / Silicone / PTFE 100 225179-02 W224622-0303 <	242772
W224621-0305 Clear with Patch Yellow PTFE / Silicone / PTFE 100 225179-01 W224621-0307 Clear with Patch Green PTFE / Silicone / PTFE 100 225179-01 W224622-01 Amber Natural PTFE / Red Rubber 100 225179-02 W224622-02 Amber Natural PTFE / Silicone 100 225179-02 W224622-0203 Amber Red PTFE / Silicone 100 225179-02 W224622-0204 Amber Blue PTFE / Silicone 100 225179-02 W224622-0205 Amber Green PTFE / Silicone 100 225179-02 W224622-0205 Amber Green PTFE / Silicone 100 225179-02 W224622-0207 Amber Green PTFE / Silicone 100 225179-02 W224622-030 Amber Natural PTFE / Silicone / PTFE 100 225179-02 W224622-0303 Amber Natural PTFE / Silicone / PTFE 100 225179-02 W224622-0304 Ambe	242772-04
W224621-0307 Clear with Patch Green PTFE / Silicone / PTFE 100 225179-01 W224622-01 Amber Natural PTFE / Red Rubber 100 225179-02 W224622-02 Amber Natural PTFE / Silicone 100 225179-02 W224622-0203 Amber Red PTFE / Silicone 100 225179-02 W224622-0204 Amber Blue PTFE / Silicone 100 225179-02 W224622-0205 Amber Green PTFE / Silicone 100 225179-02 W224622-0207 Amber Yellow PTFE / Silicone 100 225179-02 W224622-030 Amber Green PTFE / Silicone 100 225179-02 W224622-030 Amber Natural PTFE / Silicone / PTFE 100 225179-02 W224622-0303 Amber Red PTFE / Silicone / PTFE 100 225179-02 W224622-0304 Amber Blue PTFE / Silicone / PTFE 100 225179-02 W224622-0305 Amber <t< td=""><td>242772-01</td></t<>	242772-01
W224622-01 Amber Natural PTFE / Red Rubber 100 225179-02 W224622-02 Amber Natural PTFE / Silicone 100 225179-02 W224622-0203 Amber Red PTFE / Silicone 100 225179-02 W224622-0204 Amber Blue PTFE / Silicone 100 225179-02 W224622-0205 Amber Green PTFE / Silicone 100 225179-02 W224622-0207 Amber Green PTFE / Silicone 100 225179-02 W224622-030 Amber Green PTFE / Silicone 100 225179-02 W224622-0303 Amber Natural PTFE / Silicone / PTFE 100 225179-02 W224622-0303 Amber Red PTFE / Silicone / PTFE 100 225179-02 W224622-0304 Amber Blue PTFE / Silicone / PTFE 100 225179-02 W224622-0305 Amber Blue PTFE / Silicone / PTFE 100 225179-02	242772-05
W224622-02 Amber Natural PTFE / Silicone 100 225179-02 W224622-0203 Amber Red PTFE / Silicone 100 225179-02 W224622-0204 Amber Blue PTFE / Silicone 100 225179-02 W224622-0205 Amber Yellow PTFE / Silicone 100 225179-02 W224622-0207 Amber Green PTFE / Silicone 100 225179-02 W224622-030 Amber Natural PTFE / Silicone 100 225179-02 W224622-030 Amber Red PTFE / Silicone / PTFE 100 225179-02 W224622-0303 Amber Red PTFE / Silicone / PTFE 100 225179-02 W224622-0304 Amber Blue PTFE / Silicone / PTFE 100 225179-02 W224622-0305 Amber Yellow PTFE / Silicone / PTFE 100 225179-02	242772-02
W224622-0203 Amber Red PTFE / Silicone 100 225179-02 W224622-0204 Amber Blue PTFE / Silicone 100 225179-02 W224622-0205 Amber Yellow PTFE / Silicone 100 225179-02 W224622-0207 Amber Green PTFE / Silicone 100 225179-02 W224622-030 Amber Natural PTFE / Silicone / PTFE 100 225179-02 W224622-0303 Amber Red PTFE / Silicone / PTFE 100 225179-02 W224622-0304 Amber Red PTFE / Silicone / PTFE 100 225179-02 W224622-0305 Amber Blue PTFE / Silicone / PTFE 100 225179-02 W224622-0305 Amber Blue PTFE / Silicone / PTFE 100 225179-02	242786
W224622-0204 Amber Blue PTFE / Silicone 100 225179-02 W224622-0205 Amber Yellow PTFE / Silicone 100 225179-02 W224622-0207 Amber Green PTFE / Silicone 100 225179-02 W224622-030 Amber Natural PTFE / Silicone / PTFE 100 225179-02 W224622-0303 Amber Red PTFE / Silicone / PTFE 100 225179-02 W224622-0304 Amber Blue PTFE / Silicone / PTFE 100 225179-02 W224622-0305 Amber Blue PTFE / Silicone / PTFE 100 225179-02	242776
W224622-0205 Amber Yellow PTFE / Silicone 100 225179-02 W224622-0207 Amber Green PTFE / Silicone 100 225179-02 W224622-03 Amber Natural PTFE / Silicone / PTFE 100 225179-02 W224622-0303 Amber Red PTFE / Silicone / PTFE 100 225179-02 W224622-0304 Amber Blue PTFE / Silicone / PTFE 100 225179-02 W224622-0305 Amber Blue PTFE / Silicone / PTFE 100 225179-02	242776-04
W224622-0207 Amber Green PTFE / Silicone 100 225179-02 W224622-03 Amber Natural PTFE / Silicone / PTFE 100 225179-02 W224622-0303 Amber Red PTFE / Silicone / PTFE 100 225179-02 W224622-0303 Amber Blue PTFE / Silicone / PTFE 100 225179-02 W224622-0304 Amber Blue PTFE / Silicone / PTFE 100 225179-02 W224622-0305 Amber Yellow PTFE / Silicone / PTFE 100 225179-02	242776-01
W224622-03 Amber Natural PTFE / Silicone / PTFE 100 225179-02 W224622-0303 Amber Red PTFE / Silicone / PTFE 100 225179-02 W224622-0304 Amber Blue PTFE / Silicone / PTFE 100 225179-02 W224622-0305 Amber Blue PTFE / Silicone / PTFE 100 225179-02 W224622-0305 Amber Yellow PTFE / Silicone / PTFE 100 225179-02	242776-05
W224622-0303 Amber Red PTFE / Silicone / PTFE 100 225179-02 W224622-0304 Amber Blue PTFE / Silicone / PTFE 100 225179-02 W224622-0305 Amber Yellow PTFE / Silicone / PTFE 100 225179-02	242776-02
W224622-0304 Amber Blue PTFE / Silicone / PTFE 100 225179-02 W224622-0305 Amber Yellow PTFE / Silicone / PTFE 100 225179-02	242772
W224622-0305 Amber Yellow PTFE / Silicone / PTFE 100 225179-02	242772-04
	242772-01
W224622-0307 Amber Green PTFE / Silicone / PTFE 100 225179-02	242772-05
	242772-02
W224623-01 Amber with Patch Natural PTFE / Red Rubber 100 225179-03	242786
W224623-02 Amber with Patch Natural PTFE / Silicone 100 225179-03	242776
W224623-0203 Amber with Patch Red PTFE / Silicone 100 225179-03	242776-04
W224623-0204 Amber with Patch Blue PTFE / Silicone 100 225179-03	242776-01
W224623-0205 Amber with Patch Yellow PTFE / Silicone 100 225179-03	242776-05
W224623-0207 Amber with Patch Green PTFE / Silicone 100 225179-03	242776-02
W224623-03 Amber with Patch Natural PTFE / Silicone / PTFE 100 225179-03	242772
W224623-0303 Amber with Patch Red PTFE / Silicone / PTFE 100 225179-03	242772-04
W224623-0304 Amber with Patch Blue PTFE / Silicone / PTFE 100 225179-03	242772-01
W224623-0305 Amber with Patch Yellow PTFE / Silicone / PTFE 100 225179-03	242772-05
W224623-0307 Amber with Patch Green PTFE / Silicone / PTFE 100 225179-03	242772-02

Shell Vial 8 x 40mm

(Available in Convenience Packs)



- Can be used in Waters WISP[™] 96-position autosampler
- Choice of borosilicate glass or polypropylene
- 0.15 or 0.20mL limited volume insert
- Snap plug closures available in 5 colors
- Purchase vials and caps separately or together in convenience packs
- Polyethylene snap plug caps feature a starburst top for easier needle penetration

Cat. No.	Size (mL)	Description Qty	/ Case
8 x 40mm	n Shell Vial		
W225243	1	Glass Shell Vial, Clear	1000
225241	1	Polypropylene Shell Vial	1000
225242	0.7	Polypropylene Limited Volume Shell Vial	1000
Limited V	olume Inser	t (Pictured with Vial)	
W225251	0.15	Glass Insert with Bottom Spring	100
Convenier	nce Pack		
W225244	1	Glass Shell Vial with 8mm	
		Snap Plug Cap (Cat. No. 242800)	1000

Snap Plug Caps (For 8 x 40mm Shell Vials)



242806 242802

242808 242804

Cat. No.	Size (mm)	Description	Qty / Case
242800	8	Natural	1000
242802	8	Red	1000
242804	8	Blue	1000
242806	8	Green	1000
242808	8	Yellow	1000

Shell Vial 12 x 32mm

(Available in Convenience Packs)



- Choice of borosilicate glass or polypropylene
- Snap plug closure available in natural polyethylene
- Purchase vials and caps separately or together in convenience packs
- Polyethylene snap plug caps feature a starburst top for easier needle penetration

Cat. No.	Size (mL)	Description	Qty / Case
12 x 32 She	ell Vial		
225120	2	Glass Shell Vial, Clear	1000
225121	2	Glass Shell Vial, Amber	1000
225124	2	Polypropylene Shell Vial	1000
Snap Plug (Сар		
242810	12mm	Natural	1000
Convenienc	e Pack		
W225122	2	Glass Shell Vial, Clear w/ Plug Cap	1000
W225123	2	Glass Shell Vial, Amber w/ Plug Cap	1000
W225125	2	Polypropylene Shell Vial w/ Plug Cap	1000

Shell Vial 15 x 45mm



- Choice of borosilicate glass or polypropylene
- Snap plug closure available in low density polyethylene
- Purchase vials and snap plug caps separately
- Polyethylene snap plug caps feature a starburst top for easier needle penetration

Cat. No.	Size (mL)	Description (Qty / Case
15 x 45mn	n Shell Vial		
225126	4	Glass Shell Vial, Clear	1000
225127	4	Glass Shell Vial, Amber	1000
225129	4	Polypropylene Shell Vial	1000
225130	3	Polypropylene Limited Volume Shell Via	al 1000
15mm Sna	ap Plug Cap		
242815	—	Natural	1000

Headspace Vials, Crimp Top



Rounded Bollonn

- Manufactured from clear Type I borosilicate glass
- Accept 20mm aluminum seals
- Variety of aluminum seal styles and septa materials available
- Purchase vials separately or together with seals in convenience packs

Cat. No.	Size (mL)	Dia. x H (mm)	Qty / Case					
Rounded Bottom, Beveled Finish								
225277	6	22 x 38	100					
225278	10	23 x 46	100					
225280	20	23 x 75	100					
Rounded Botto	m, Standard Finish, Lo	ong Neck						
W225279	20	23 x 75.5	100					
Flat Bottom, Be	veled Finish							
W225281	6	22 x 38	100					
W225282	10	23 x 46	100					
W225283	20	23 x 75	100					

Headspace Crimp Seals



 Pressure release seals feature score lines that allow for internal pressure release when 3.0 ± 0.5 bar has been exceeded

Cat. No.	Size (mm)	Seal Color	Description Qty /	Case
Standard				
W224221	20	Natural	PTFE / Silicone Septa	100
W224224	20	Natural	PTFE / Butyl Septa	100
W224225	20	Natural	PTFE / Gray Butyl Molded Septa	100
Pressure I	Release			
W224215	20	Natural	PTFE / Silicone Septa	100
W224216	20	Natural	PTFE / Gray Butyl Molded Septa	100
W224217	20	Natural	Aluminum Faced Silicone Septa	100
Magnetic				
W224223	20	Gold	PTFE / Silicone Septa	100

Aluminum Seal and Septa Components



Cat. No.	Size (mm)	Description Qty /	' Case
224178-01	20	Open Top, Unlined Aluminum Seal	1000
224183-01	20	Center Disc Tear-Out, Unlined Aluminum Seal	1000
W224100-18	1 20	Gray Butyl Stopper	1000
W224173	20	PTFE / Silicone Septa	100
224168	20	PTFE / Gray Butyl Molded Septa	100

Headspace Vials, Screw Thread



- Manufactured from clear Type I borosilicate glass
- Screw thread finish eliminates the need for crimping tools
- Accepts 18mm screw thread closures with septa

Cat. No.	Size (mL)	Dia. x H. (mm)	Qty / Case
Clear			
W225284	10	23 x 46	100
W225286	20	23 x 75.5	100
Amber			
W225285	10	23 x 46	100
W225287	20	23 x 75.5	100

Screw Thread Headspace Closures





 Magnetic screw caps allow for use in magnetic transport autosamplers

Cat. No.	Size (mm)	Description	Qty / Case
W224218	18	White PTFE / Transparent Blue Silicone Sep	ta 100
W224219	18	PTFE / Butyl Septa	100
W224220	18	Red PTFE / White Silicone Septa	100

Convenience Packs

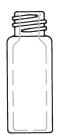
- Each convenience pack includes 100 rounded bottom, beveled finish vials and 100 20mm pressure release crimp seals
- Pressure release seals release pressure when 3.0±0.5 bar has been exceeded
 Seals are natural colored



Cat. No.	Vial Size (mL)	Description Qty /	Case
W225278-01	10	PTFE / Silicone Septa	100
W225278-02	10	PTFE / Gray Butyl Molded Septa	100
W225278-03	10	Aluminum Faced Silicone Septa	100
W225280-01	20	PTFE / Silicone Septa	100
W225280-02	20	PTFE / Gray Butyl Molded Septa	100
W225280-03	20	Aluminum Faced Silicone Septa	100

Screw Cap Vials

12 x 32mm



W225900 (Clear)

W225910 (Amber)



W225151 (Clear)

W225152 (Amber) W225153 (Amber)



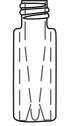
224628 (Amber)

224629 (Amber)

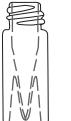
225220-01 (Clear)

225221-01 (Amber)

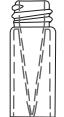
225326 (Clear) 224627 (Clear) 225328 (Amber)



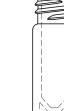
225185 (Clear)



W225186 (Clear)



W225181 (Clear)



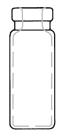
W225237 (Clear)



225195 (Clear) 225205 (Amber)

Crimp Top Vials

12 x 32mm

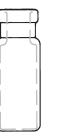


223682 (Clear)

223682-01 (Clear)

223692 (Amber)

223692-01 (Amber)




225172 (Amber)

225173 (Amber)

225174 (Clear)

225175 (Clear)

12 x 32mm



225179 (Clear) 225179-01 (Clear) 225179-02 (Amber) 225179-03


(Amber)

225180 (Clear)

225235 (Clear)

225200 (Amber)

Limited Volume Inserts



225350-631 Flat Bottom Wide Open-

ing



225350-531 Flat Bottom Standard Opening

225255 Top Spring Wide Open-

ing



225258 225259 With Step



225260 Bottom Spring Standard Opening



225265

Bottom

Spring

Wide Open-

ing



225257

Bottom

Spring

Wide Open-

ing

W225251 Bottom

Spring



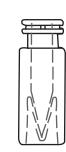
225268 Bottom Spring

W225187 (Clear)

225190 (Clear)

Snap Ring Vials










Chromatography

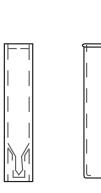
Screw Cap Vials


15 x 45mm



224794-01 (Clear) 224795 (Amber) 224795-01 (Amber)

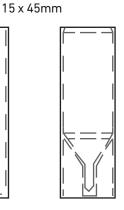
Shell Vials 8 x 40mm





12 x 32mm





225242 (Clear) W225243 (Clear) 225241 (Clear)

225120 (Clear) 225121 (Amber) 225124 (Clear)

225126 (Clear) 225127 (Amber) 225129 (Clear)

225130 (Clear)

Headspace Vials



WHEATON Chromatography Vials and inserts are shown at exact size. The catalog numbers are color coded by vial material.

97 Chromatography

	0 (0	40.00	10 00	10 00	40.00	10 00	10 00	45 45	45 /5
Vial Size (mm)	8 x 40	12 x 32 Shell Vial	12 x 32 Crime Finish	12 x 32	12 x 32	12 x 32	12 x 32	15 x 45	15 x 45
Vial Type Mfr. & Model	Shell Vial	Shell vial	Crimp Finish	Snap / Crimp	ABC 9mm Screw Thread	8-425 Screw Inread	10-425 Screw Inread	13-425 Screw Thread	Shell Vial
Agilent GC									
CTC Combi PAL / GC I 7890A	PAL— —		•	•	•				
7673 / 7683	_		•	•	•	_	_	_	_
7670A / 7671A	_	_	•	•	•	_	-	_	_
6820 / 6850 / 6890N		—	•	•	•	-	•	•	—
5975C	_		•	•	•		-	_	_
5890 / 7985A / 6890	-		•	•	•	—	-	-	-
Agilent LC									
1200 Series 1100 Series Prep	_		•	•	•		_		
1100 Series Standard		_	•	•	•	_	_	_	_
1050	_	—	•	•	•	•	—	—	_
1090	-	_	•	•	•	—	_	_	_
Alcott Chrom									
719D	_	_	•	•	•	•	•	—	—
718AL	—	_	•	•	•	•	•	-	—
728	-	—	-	-	-	-	—	—	-
Alltech Associates									
580 570	_		•	•	•	•	•	•	
						•	-	-	_
Amersham Pharma 2157-010	cia Biotec	h (Division of A	opplied Biosys	stems Group) •					
2457-020						-			
Beckman Coulter 501 / 502 / 507	_	_	_	_	_	•		_	_
504	_	_	_	_	_	_	_	•	
508	_	_	_	_	_	_	_	•	_
Bruker / Daltronics									
LC 51	_	_	_	_	_	_	_	•	•
CE Instruments (Div	ision of Th	hermo Fisher S	Scientific)						
42 Place Tray	_	_	•	•	_	_	_	•	•
60 Place Tray	—	—	—	—	—	_	—	—	_
AS105 Tray	_		•	•			_		
AS 200 Tray									
Dani									
ALS 86.80 ALS 39.80			•	•	•	•			
						-			
Dionex / Gynkotek Gina				•		•			
ALI-100	_	_	-	•	•	•	_	_	
AS 509	_	_	_	•	•	•	_	_	_
Dynatech / Precision	n								
WPS-3000	_	_					_	_	_
42 Place Tray	_	-	•	•	•	•	-	-	_
60 Place Tray	_	—	_	-	—	—	_	—	_
LC2000	_	_	-	-	•	-	-	-	_
231 XL, 232 XL	-	-	•	•	•	•	—	—	—
ESA / LC Packing									
Model 542 Midas	_	_	•	•	•	•	_		
		_	•	•	•	•	_	_	
Gilson									
233 Sample Changer 231 XL / 232XL / 233			•	•	•	•			
GX-271 / 281	_		•	•	•	•			
Aspec XL	_	_	•	•	•	•	_	_	_
Hitachi									
L2200	_	_	•	•	•	•	_	_	_
L7250	_	_	•	•	•	•	•	٠	_
L8800	—	_	—	•	٠	_	_	—	_
L7200	•		-	-	•	•	_	•	•
AS-2000 AS-4000	_	_	•	•	•	•	—	—	_
A3-4000	_	_	•	•	•	•	—	-	_

	a (a	40.00	40.00	40.00	40.00	40.00	40.00		
Vial Size (mm) Vial Type	8 x 40 Shell Vial	12 x 32 Shell Vial	12 x 32 Crimp Finish	12 x 32 Snap / Crimp	12 x 32 ABC 9mm Screw Thread	12 x 32 8-425 Screw Thread	12 x 32 10-425 Screw Thread	15 x 45 13-425 Screw Thread	15 x 45 Shell Vial
Mfr. & Model	Shell viat	Shelt Hut	or mp r mon	Shup / Shinp	Abe miniscrew micad	0 420 Sciew Inicad	10 420 Selew Hileda	10 420 50100 111000	Shett Mat
Jasco									
AS-2050 / 2055/2057	_	_	•	•	•	•	_	_	
AS-2059 AS-1555 / 1555-10	_	_	•	•	•	•	—	-	_
AS-155571555-10 AS-1559	_		•	•	•	•			
851-AS, AS-900	-	_	•	•	•	•	_	-	
LC 800 / 900 Series	_		_	_	-	•	-	-	
Leap Technologies									
CTC DI PAL CTC Combi PAL			•	•	•	•			
CTC A200E	_		•	•	•	•			
CTC HTS PAL	—	—	•	•	•	•	—	•	—
CTC HTS Twin PAL	_	—	•	•	•	•	_	-	
CTC HTC PAL CTC LC mini PAL	_		•	•	•	•	_		
CTC A2000S	-	_	•	•	•	•	_	_	_
A200LC	_	—	٠	•	—	—	—	—	—
Perkin Elmer									
Claris 500, 600	—	_	•	•	•	•	-	-	_
Autosystem Autosystem XL	_		•	•	•	•			
Series 200	_	_	•	•	•	•	—	_	_
Integral 4000	—	—	٠	_	—	—	—	—	-
ISS 100, ISS 200 LC 600 42 Place Tray	_		•	•	•				
Phillips / Pye UNICAM 4710	_	_			_		_	_	_
4700LC-GC / S4/S8	-	-	_	_	_	_	_	_	-
4247	—	—	•	•	—	•	—	—	—
C-XP	-	-	-	-	—	—	—	•	•
Shimadzu GC									
AOC-20i / AOC-20s AOC-8B	_	_	_	_	_	•	•	•	•
AOC-5000	•	-	_	_	_	•	_	_	_
AOC-14 / AOC-17	_	_	—	_	-	•	—	•	•
Shimadzu HPLC									
SIL-HTa / SIL-HTc	•	_	—	•	•	•	•	•	_
SIL-10ADVP SIL-10A / SIL-10Ai / SIL-10	• Ap •			•	•	•	•	•	
SIL-6B / SIL-9A / SIL-8A			_	_	_	•	—	-	_
SIL-10AD	-	_	—	•	•	•	•	—	—
Promis	•	_	•	•	•	•	-	-	—
Spark Holland Reliance						•			
Midas			•	•	•	•	_	_	
Marathon	•	—	•	•	•	٠	—	—	_
Triathon	•	-	•	•	_	•	_	_	_
Thermo Scientific (Divi									
AS1000 / AS3000 / AS3 TriPlus AS / HS / DU0	-000		•	•		•			_
Surveyer Plus / Plus Lit	te —	_	•	•	_	•	_	_	_
Accela	-	—	•	•	—	•	—	—	—
8875 / 8880	_	_	•	•	—	•	—	—	-
Varian GC									
CP-8400 / CP-8410 8200CX	_		•	•	•	•	_	_	
Ultra GC / MS	_	_	_	_	•		_		
8100 / 8200	_	_	•	•	•	•	•	-	—
Varian LC									
9100 / 9090 / 9095	—	—	•	•	—	•	—	-	-
ProStar 400 / 410 ProStar 420 / 430				•	•				
Marathon	•		•	•	•	•			
Waters LC									
Acquity	_	_	_	•	•	•	•	_	_
Alliance	•	_	-	•	•	•	-	٠	•
Breeze 717 Plus	•			•	•	•		•	•
2700 Sample Manager	-	_	_	•	•	- -		-	
710 / 712 / 715	_	-	٠	_	-	_	-	•	•



Quality Products for Environmental Sampling & Analysis

Environmental


Within the WHEATON^{*} range, DWK Life Sciences offers a complete line of products for environmental sample collection, preparation and analysis according to the Environmental Protection Agency (EPA) methods. Products include BOD bottles, samplers, coliwasas and analytical apparatus.

WHEATON[®] BOD Bottles are ideal for incubating diluted samples of sewage, sewage effluents, polluted waters and industrial wastes to determine the amount of oxygen required during the stabilization of the decomposable organic matter by aerobic biochemical action.

Sampling devices, including samplers and coliwasas, are available for use with liquids, solids, sludges, soil and water. These products are designed for industrial and QC applications, environmental compliance, hazardous / toxic materials evaluation and site evaluation / remediation work.

Environmental

>	BOD Bottles	
>	BOD Accessories	
>	Bomb Sampler	103
>	Chemistry Glassware	72
>	Coliwasas	
>	Drum Openers	
>	Drum Thieves	103
>	EPA Vials	105
>	E-Z Sampler [®]	104
>	Grab Sampler® I-III	
>	Imhoff Cone	106
>	Scoop, Stainless Steel	106
>	Weighing Dishes	



BOD Bottles

- Ideal for incubating diluted samples of sewage, sewage effluents, polluted waters and industrial wastes to determine the amount of oxygen required during the stabilization of the decomposable organic matter by aerobic biochemical action
- We recommend the 300mL capacity bottles for the five-day BOD test as referenced in Standard Methods for the Examination of Water and Wastewater, 21st Edition, 5210B, 2005
- Specially designed bottle shoulder radius that sweeps all air from inside the bottle during filling
- The interchangeable stoppers have a tapered bottom that prevents air entrapment

- The bottles have a flared mouth to form a water seal around the stopper that prevents air from being drawn into the bottle during incubation
- Stopper joint is compatible with the probes of the leading meters for BOD and dissolved oxygen
- Large, permanently screened-on writing patch on all bottles
- Manufactured from USP Type I borosilicate glass



Cat. No.	Cap (mL)	Number Sequence	Barcoding	Dia. x H (mm)	Stopper	Qty / Case
227494-00G	60mL	Un-numbered	No	43 x 115	Glass Pennyhead	36
227494-00	60mL	Un-numbered	No	43 x 115	Glass Robotic	36
227494-01G	60mL	01-36	No	43 x 115	Glass Pennyhead	36
227494-01	60mL	01-36	No	43 x 115	Glass Robotic	36
227494-02G	60mL	37-72	No	43 x 115	Glass Pennyhead	36
227494-02	60mL	37-72	No	43 x 115	Glass Robotic	36
227494-03G	60mL	73-108	No	43 x 115	Glass Pennyhead	36
227494-03	60mL	73-108	No	43 x 115	Glass Robotic	36
227494-99G*	60mL	Specials	No	43 x 115	Glass Pennyhead	36
227494-99*	60mL	Specials	No	43 x 115	Glass Robotic	36
227498	300mL	Un-numbered	No	69 x 143	Without Stopper	24
227497-00G	300mL	Un-numbered	No	69 x 165	Glass Pennyhead	24
227497-00	300mL	Un-numbered	No	69 x 165	Glass Robotic	24
227497-01G	300mL	01-24	Yes	69 x 165	Glass Pennyhead	24
227497-01	300mL	01-24	Yes	69 x 165	Glass Robotic	24
227497-02G	300mL	25-48	Yes	69 x 165	Glass Pennyhead	24
227497-02	300mL	25-48	Yes	69 x 165	Glass Robotic	24
227497-03G	300mL	49-72	Yes	69 x 165	Glass Pennyhead	24
227497-03	300mL	49-72	Yes	69 x 165	Glass Robotic	24
227497-04G	300mL	73-96	Yes	69 x 165	Glass Pennyhead	24
227497-04	300mL	73-96	Yes	69 x 165	Glass Robotic	24
227497-05G	300mL	97-120	Yes	69 x 165	Glass Pennyhead	24
227497-05	300mL	97-120	Yes	69 x 165	Glass Robotic	24
227497-06G	300mL	121-144	Yes	69 x 165	Glass Pennyhead	24
227497-06	300mL	121-144	Yes	69 x 165	Glass Robotic	24
227497-07G	300mL	145-168	Yes	69 x 165	Glass Pennyhead	24
227497-07	300mL	145-168	Yes	69 x 165	Glass Robotic	24
227497-08G	300mL	169-192	Yes	69 x 165	Glass Pennyhead	24
227497-08	300mL	169-192	Yes	69 x 165	Glass Robotic	24
227497-09G	300mL	193-216	Yes	69 x 165	Glass Pennyhead	24
227497-09	300mL	193-216	Yes	69 x 165	Glass Robotic	24
227497-10G	300mL	217-240	Yes	69 x 165	Glass Pennyhead	24
227497-10	300mL	217-240	Yes	69 x 165	Glass Robotic	24
227497-11G	300mL	241-264	Yes	69 x 165	Glass Pennyhead	24
227497-11	300mL	241-264	Yes	69 x 165	Glass Robotic	24
227497-12G	300mL	265-228	Yes	69 x 165	Glass Pennyhead	24
227497-12	300mL	265-228	Yes	69 x 165	Glass Robotic	24
227497-13G	300mL	289-312	Yes	69 x 165	Glass Pennyhead	24
227497-13	300mL	289-312	Yes	69 x 165	Glass Robotic	24
227497-14G	300mL	313-336	Yes	69 x 165	Glass Pennyhead	24
227497-14	300mL	313-336	Yes	69 x 165	Glass Robotic	24
227497-15G	300mL	337-360	Yes	69 x 165	Glass Pennyhead	24
227497-15	300mL	337-360	Yes	69 x 165	Glass Robotic	24
227497-16G	300mL	361-384	Yes	69 x 165	Glass Pennyhead	24
227497-16	300mL	361-384	Yes	69 x 165	Glass Robotic	24
227497-17G	300mL	385-408	Yes	69 x 165	Glass Pennyhead	24
227497-17	300mL	385-408	Yes	69 x 165	Glass Robotic	24
227497-18G	300mL	409-432	Yes	69 x 165	Glass Pennyhead	24
227497-18	300mL	409-432	Yes	69 x 165	Glass Robotic	24

* For specials contact DWK Life Sciences Customer Service

Replacement Stoppers

For 60mL and 300mL BOD Bottles



Cat. No.	Description	Qty / Case
227670	Robotic Stopper, Glass	12
227672	Pennyhead Stopper, Glass	12

BOD Bottle, Black, 300mL

- Ideal for light sensitive samples
- Coated with black PVC plastic to block all visible light up to 800nm to inhibit the production of oxygen by algae



- Recommended for use in marine photosynthesis projects when comparing oxygen in a light and a dark bottle
- Supplied with a glass robotic stopper and an opaque black cap
- Manufactured from USP Type I borosilicate glass

it. No.	Dia. x H (mm)	Qty / Case
27667	73 x 167	20

*For replacement stoppers use Cat. No. 227670

BOD Bottle, 2L

Cat

22

- Recommended for long-term BOD and ultimate BOD analysis
- Manufactured from WHEATON 33 low extractable borosilicate glass that conforms to USP Type I and also ASTM E 438 Type I Class A requirements and comes complete with a glass robotic stopper



Cat. No.	Dia. x H (mm)	Qty / Case
227580	128 x 272	1

*For replacement stoppers use Cat. No. 227670

BOD Bottle Aerator

- 40-60µm porosity glass frit
- For use with 300mL bottle
- EPA Method 245.1 Manual Cold Vapor Technique
- Used in determining inorganic forms of mercury and organic mercurials in drinking, surface and saline waters, as well as domestic and industrial waste
- Manufactured from WHEATON 200 low extractable borosilicate glass that conforms to USP Type I and also ASTM E 438 Type I, Class A requirements

Cat. No.	Description	Qty / Case
227700	BOD Aerator	1

BOD Bottle Cap

 Polyethylene cap prevents evaporation of the water seal during the five-day BOD incubation period



 Includes foam insert to exert pressure on the bottle stopper to hold it securely

Cat. No.	Description	Qty / Case
227723	BOD Bottle Cap	50

BOD Bottle Rack

- Conveniently and safely transports BOD bottles
- Racks are stackable
- Not autoclavable



Cat. No.	For Bottle Size	Holds	L x W x H (in)*	Max Bottle Dia. Qt	y / Case
W227729	60mL	20 Bottles	13 x 10 x 7 in	49mm	1
W227731	300mL	12 Bottles	13 x 10 x 7 in	76mm	1

*33.03 x 25.4 x 17.78cm

BOD Stopper Leash

- Rubber leash prevents loss of stoppers
- Leash has 10mm diameter holes at each end to expand to fit securely around both the stoppers and the bottle necks

Cat. No.	Description	Qty / Case
776580	Stopper Leash	25

Bomb Sampler

- Ideal for sub-surface liquid sampling
- 500mL capacity
- These units are constructed of corrosion resistant Type 304 stainless steel
- A weighted plunger with a FKM "O" ring seals the reservoir chamber at the bottom
- Use a cable to lower sampler to desired depth
- Pull second cable to operate the sampling valve and release to reseal the chamber
- Cables not included
- Recommended for use with a cable that can support 50 pounds or more and is made from stainless or PTFE coated stainless steel

Cat. No.	Capacity (mL)	Dia x Length	Qty / Case
885200	500	2.75 x 10" (7 x 25.4cm)	1

Drum Thieves

- Drum thieves are ideal for quick and easy sample retrieval
- To use, simply insert one end of the drum thief into a drum and hold a finger over the opening on the other end to trap liquid in the tube
- Carefully remove the drum thief and empty the contents into a testing container
- Disposable
- Open ended
- These soda-lime glass units are 43" long and can be easily broken for quick disposal

Cat. No.	Approx. Capacity (mL)	Dia (mm)	Qty / Case
885300	25	7.5	100
885302	75	12	24
885303	150	18	24


Coliwasa, Reusable



- Uniquely designed top spin bar and bottom valve plate mechanism provides a positive seal for sample retention along with greater control for releasing the sample
- Manufactured from clear PVC
- Sampling can be achieved up to 20'
- Modular design adds flexibility by enabling the connection of several sections to form a longer sampling unit up to 20' (610cm)
- Provided with a 48" long cleaning brush
- Dimensions (ID x OD): 1 3/8" x 1 5/8" (3.5 x 4.12cm)

Cat. No.	Description	Approx. Volume (mL)Qt	y / Case	
Coliwasa l	Jnit			
885250	4' (122cm) Coliwasa Unit	760	1	
885252	6' (183cm) Coliwasa Unit	1100	1	
Extension	and Connector			
885253	4' (122cm) Extension and Connecto	or 760	1	
Replacement Parts				
885258	Bottom Plate and SS Nut	_	1	

Coliwasa Sampler, Glass



- Used to collect composite liquid samples from top to bottom in drums, tanks and reservoirs
- Easy to use
- Disposable or reusable units available
- Liquid-tight PTFE seal eliminates sample leakage
- PTFE seal design permits sampling to within 1/2" of drum bottom
- After a sample has been collected, lower and press lightly on the inner tube, which positively seats the PTFE seal, locking the sample column into place
- Unit has a tapered bottom with an approximate diameter opening of 1/2", (1.3cm) and a sample capacity of 200mL
- Prescored samplers make disposal easier
- Dimensions: Diameter 7/8" x Length 42", (2.25cm x 106.5cm)

	-		
Cat. No.	Description	Material	Qty / Case
Disposable Unit			
885220	Pre-scored	Soda-Lime Glass	12
Reusable Unit			
885230	Unscored	Borosilicate Glass	12
885231	Pre-scored	Borosilicate Glass	12
Replacement Seals			
885232	Replacement Seals	PTEE	10

Coliwasa, Trumpet

Use for sampling sludge or semi-solid material Disposable soda-lime glass Rigidity of the glass makes it suitable for boring through semi-solid sludge-type materials Tight PTFE seal keeps in liquid and sludge material Outer tube is 40" (101.6cm) long

Cat. No.	Description	Qty / Case
885235	200mL Capacity	1



E-Z Sampler®

- Ideal for sampling unknowns from open-top drums and tanks
- Manufactured from chemically resistant polypropylene
- The E-Z Sampler^{*} has a 39" (100cm) head/shaft assembly and is supplied with a 125mL borosilicate glass bottle with a PTFE lined cap
- Filling ports are located above the bottle to ensure that it is completely filled to reduce the possibility of air entrapment
- Bottle has a 33-430 screw thread finish

Cat. No.	Description	Qty / Case
885020	Complete Unit with Bottle	1
885025	125mL Bottle, with Cap	12
240480	Replacement Cap	100

Sub Surface Grab Sampler[®] I

- Ideal for sampling from spillways, docks and other sub surfaces
- No need to physically enter the sample area
- Eliminates surface contamination
- Helps meet EPA requirements for water and wastewater sampling
- Lightweight construction
- Constructed of 72" x 3/4" (183 x 2cm) square aluminum tubing with a golden anodine finish



 Provided with a 1000mL narrow-mouth borosilicate glass sample bottle with a PTFE-lined cap and clamps for large and small bottles

Cat. No.	Description	Qty / Case
990250	Sub Surface Grab Sampler® I	1
990477	Replacement Sample Bottle, 1000mL, 38-430	1
240481	Black Phenolic Replacement Cap	100

Sub Surface Grab Sampler $^{\circ}$ II

- Excellent for accessing fluid flow in deep manholes and hard to reach sub-surface sampling areas
- Helps meet EPA requirements for water and waste water sampling
- Available in lengths up to 18' (5.5m)
- Each sampler consists of an inert polypropylene head with stainless steel fittings and an aluminum pole assembly with a golden alodine finish
- Provided with a 1000mL narrow-mouth borosilicate glass sample bottle with a PTFE-lined cap
- To use it, screw a sample bottle into the head and lower to the desired depth
- Pull the cable at the top of the handle which will lift a spring-loaded plunger from the bottle opening, allowing liquid to enter through four 5/8" diameter holes
- Release the cable when the bottle is full to reset the plunger

Cat. No.	Description	Qty / Case
990350	6' (183cm) Sub Surface Grab Sampler® II	1
990400	12' (366cm) Sub Surface Grab Sampler® II	1
990450	18' (549cm) Sub Surface Grab Sampler® II	1
990477	Replacement Sample Bottle	1
240481	Black Phenolic Replacement Cap	100

Sample Bottle, Narrow Mouth

- For use with Sub Surface Grab Sampler[®] I & II
- 1000mL narrow mouth borosilicate glass bottle
- 38-430 screw cap with PTFE liner
- Autoclavable
- The bottle has a hand grip for easy handling



Cat. No.	Description	Qty / Case
990477	1000mL Bottle with Cap	1

Sample Bottle, Wide Mouth

- For use with Sub Surface Grab Sampler[®] III
- 1000mL wide mouth borosilicate glass bottle
- 70-400 screw cap with PTFE liner
- Autoclavable
- These wide mouth sample bottles can be repeatedly autoclaved and come with PTFE-lined caps

Cat. No.	Description	Qty / Case
990476	1000mL Bottle with Cap	1



WHEATON[®] CHEMISTRY GLASSWARE

The WHEATON portfolio offers a vast selection of analytical apparatus used in the examination of environmental samples including Arsine Generators, Cyanide Distillation Kits, Kuderna-Danish Concentrators and Soxhlet Extraction Apparatus. WHEATON glassware is designed with convenience in mind with features such as Clear-Seal[™] joints and the WHEATON Connection[®] screw thread finish ends.

- Manufactured from WHEATON 33 low extractable borosilicate glass that conforms to USP Type I and ASTM E 438 Type I, Class A requirements
- > Meet ASTM / USP and EPA specifications
- > Clear-Seal[™] Joints seal without grease, reducing the possibility of seizing
- The WHEATON Connection[®] safely joins two exterior-threaded glass components without hooks, springs or clamps



See more information on Chemistry Glassware on page 72.

Weighing Dishes

- Made from aluminum
- Ideal for milligram weighing
- Use with liquids or solids
- Smooth surface ensures complete transfer
 - Use of balance-type forceps enables easy grasping



Cat. No.	Dia. x H (mm)	Qty / Case
370790	11 x 6	1000
370792	20 x 8	1000

EPA Vial, 40mL

 Ideal for use in water sampling according to EPA 40 CFR 136, "Guidelines for Establishing Test Procedures for the Analysis of Pollutants"



- Clear vials manufactured from WHEATON 33 low extractable borosilicate glass that conforms to USP Type I and ASTM E438 Type I, Class A requirements
- Amber vials manufactured from WHEATON 320 amber glass that conforms to USP Type I requirements for light transmission to protect light-sensitive products
- Caps attached to vials
- Vials packaged in convenient trays for ease of use

Cat. No.	Size (mL)	Size (dr)	*Dia. x H (mm)	Cap Size	Qty / Case
Clear Vial	with Open Top	o Black Pheno	lic PTFE Faced S	ilicone Line	ed Cap
225310	40	10	28 x 98	24-400	72
Amber Vi Cap	al with Open T	op White Poly	propylene PTFE I	Faced Silico	ne Lined
225315	40	10	28 x 98	24-400	5

*Measurement taken with cap attached.

Replacement 24-400 Screw Caps & Septa

Cat. No.	Description	Qty / Case
W240518	Black Phenolic Open Top Screw Cap w/o Septa	200
W224600	White Glass-Filled Open Top Polypropylene Cap with Bonded 5 mils PTFE / 120 mils Silicone Septa	200

Vials for Environmental Analysis



Cat. No.	Size (mL)	Size (dr)	Dia. x H (mm)*	Cap Size	Qty / Case	
Clear Vial with Open Top White Polypropylene PTFE Faced Silicone Lined Cap						
(Septa of 5 r	mils of PTFE faci	ing 120 mils of	silicone is bonded to	cap.)		
W224609	20	5	28 x 60	24-400	72	
W224610	25	6.25	28 x 73	2/1-//00	72	

Amber Vial with Open Top White Polypropylene PTFE Faced Silicone Lined Cap(Septa of 5 mils of PTFE facing 120 mils of silicone is bonded to cap.)W22461220528 x 6024-400

W224612	20	5	28 x 60	24-400	72
W224614	40	10	28 x 98	24-400	72
Capion					

Imhoff Cone, Plastic

- Designed for volumetric determination of settleable solids
- Cone is externally graduated from the plug up to 1000mL
- Imhoff Cone is manufactured from an acrylic copolymer and includes a rubber plug and polypropylene cap
- Remove the leak-resistant screw cap and plug to clean
- Reference: Standard Methods for the Examination of Water and Wastewater, 21st Edition (2005), Method 2540 F
- 3 and 4-place Imhoff Cone Racks are sold separately and are constructed of epoxy-coated, heavy-gauge steel to provide long life

Cat. No.	Description	Size (mL)	Top Dia x Length (mm)	Qty / Case
W990800	Imhoff Cone	1000	108 x 451	4
Imhoff Con	e Racks			
990760	3-Place Rack	_	_	1
990760-4	4-Place Rack	—	_	1

Drum Opener

- Can be used with hazardous materials
- Cast from lightweight, durable aluminum alloy and features a quarter-turn opening action
- Opens all 3/4" and 3" closures



Cat. No.	Qty / Case
885295	1

Scoop, Stainless Steel

- Manufactured from 18/8 stainless steel
- Ideal for sampling powders, slurries, soils, etc.
- Dimensions: Overall length is 9-1/2" (24cm); the bowl's dimensions are 5 1/2" x 3" x 1 1/8" (14 x 7.6 x 2.9cm) 4oz

Cat. No.	
885540	

Qty / Case 4

Oil Sample Bottle, Clear

- Clear, Type III soda-lime glass
- Bottles come with cork inserted



Cat. No.	Capacity (oz)	Capacity (mL)*	Dia. x H (mm)	Qty / Case
W216994	4	125	37 x 163	144

*Approximate capacity





A World of Pipetting Expertise with Socorex

Liquid Handling

Welcome to Socorex^{*} – a world of expertise in precision liquid handling. WHEATON is the exclusive agent in the U.S. for Socorex products used in the research or scientific laboratory for over 20 years. Socorex, founded in the late 1940s by two young watchmakers, manufactures a wide variety of high precision instruments used for reliably measuring, dosing, transferring, dispensing and injecting liquids in a large number of laboratory applications.

Millions of Acura^{*} and Calibra^{*} pipettes and other famous Socorex instruments are in use throughout the world. Socorex, which is based in Lausanne, Switzerland, is a well-known and trusted brand internationally. Its U.S. presence is growing every year as laboratory personnel demand the most precise, ergonomic and easy to use liquid handling instruments.

What new instruments are included in this offering? Socorex has recently expanded its state of the art micropipettes. The extra sharp Acura *manual* XS, mainly intended for research laboratories, represents a significant advance in metrology. Also a new generation of microprocessor controlled Acura electro pipettes is included. The new electro has more features to make pipetting easier than ever.

Each precision instrument bears its own serial number and passes strict performance control attested by an individual QC certificate. These instruments are designed to operate under national and international standards such as ISO8655, ISO 12025, GLP, GMP and NCCLS. The well-trained DWK Life Sciences Technical Service Team provides superior technical support on all of the Socorex products. DWK Life Sciences offers a U.S. based repair and calibration service. More information on this service can be found on page 127. Warranty coverage is three years on all manual pipettes, two years on electronic pipettes, dispensers and repeaters and one year on electro and manual pipette controllers and laboratory syringes.

The following pages will guide you through a wide selection of innovative, ergonomic and safe instruments, engineered and designed with excellence in mind for the most demanding scientists. If you would like to try one of these instruments, please contact DWK Life Sciences Customer Service to locate the nearest sales representative.

For more information on WHEATON Pipettes & Bottle Top Dispensers, contactyour DWK Life Sciences Sales Representative or Customer Service at 800-225-1437.

Pipettes

>	Digital Pipettes 109-112, 120-121
>	Dilution Pipettes
>	Electronic Pipettes109-112
>	Fixed Volume Pipettes 117
>	How to Use a Pipette131
>	Manual Micropipettes 113-114
>	Manual Macropipettes 115
>	Manual Multichannel Pipettes 116
>	Pasteur Pipettes132
>	Pipette Controllers123-126
>	Pipette Fillers127
>	Pipette Multi-Packs 118
>	Pipette Tips 129-130
>	Positive Displacement Pipettes122
>	Repair Center127
>	Repeater Pipettes128
>	Work Stations & Accessories122, 132, 136
Dis	spensers
>	All Glass Syringes142
>	Bottle Top Dispensers
>	Bottle Top Dispenser Accessories
>	Dispenser Chemical Resistance Chart
>	Laboratory Syringes141
>	Laboratory Syringe Accessories143-144
>	Low Profile Dispensers133
>	Self Refilling Microdispensers140

>	Peristaltic Pumps	145-146
>	Pump Accessories	.147-148



Your Electronic Choice

The Acura[®] *electro* pipettes are the latest upgrade of a successful line that makes electronic pipetting more versatile, simpler and safer than ever.

The Acura *electro* pipettes offer a unique cost-saving advantage. Once the pipette initial package is purchased, subsequent purchases consist of the appropriate volumetric module or pipette alone. The initial package contains the charging stand that holds up to three pipettes or battery packs.

The microprocessor controlled pipette features intuitive software, eliminating any complicated programming steps. There are six working modes that are easy to access and many volumes to select from. If you are looking for unsurpassed metrological performance and stability, choose the Acura *electro* pipettes.

Product Advantages:

- Optimal ergonomics, lightweight
- Easy, intuitive, self-teaching program
- Large display, reversible for right or left reading
- Swift-interchange battery pack
- Fast charge, long working autonomy
- Adjustable tip ejector* fitting most tips
- Pipetting cycle counter
- 27 interchangeable volumetric modules all fitting same control unit
- Two-year warranty

*Socorex patented





Acura[®] electro 926 XS / 936 / 956 Electrontic Pipettes



Micropipettes

- Reduced shaft length and conical end improve driveability
- Easy access to microtubes and microplates
- Optional longer volumetric modules
- Simple conversion by user at any time
- Unsurpassed metrological performance and stability

Macropipettes

- Interchangeable nozzle protection filter
- Adapters for Pasteur pipette and straw tips
- Outstanding accuracy and precision

Multichannel

- Large selection of 8 and 12-channel models
- Lightweight and perfect hand fitting
- Sequential tip ejection
- Also fits any single channel volumetric module

Ordering Information

Initial package includes pipette, charging stand and accessories. Additional pipettes (alone) supplied with individual QC certificate, pipette tips samples and operating instructions.

Cat. No.	Cat. No.				Inaccuracy (E%))	In	nprecision (CV%	6)	
Initial Package	e Pipette Alone	Volume	Division	Min. vol.	Mid. Vol.	Max. Vol.	Min. Vol.	Mid. Vol.	Max. Vol.	Tip Style
Micropipettes	s Acura° <i>electro</i>	926XS								
W870902-A	W870902	0.1 - 2µL	0.01µL	<± 2.5 % ¹⁾	<± 1.2 %	<± 0.9 %	< 2.5 % ¹⁾	< 1.5 %	< 0.8 %	10µL
W870904-A	W870904	0.5 - 10µL	0.05µL	<±1.2 % ²⁾	<± 0.8 %	<± 0.6 %	< 1.5 % ²⁾	< 0.7 %	< 0.35 %	10µL
W870906-A	W870906	0.5 - 10YµL*	0.05µL	<± 1.2 % ²⁾	<± 0.8 %	<± 0.6 %	< 1.7 % ²⁾	< 0.8 %	< 0.4 %	200µL
W870908-A	W870908	1 - 20µL	0.1µL	<± 1.2 % ²⁾	<± 0.6 %	<± 0.5 %	< 1.2 % ²⁾	< 0.4 %	< 0.3 %	200µL
W870910-A	W870910	2.5 - 50µL	0.25µL	<± 1.0 % ²⁾	<± 0.6 %	<± 0.5 %	< 0.7 % ²⁾	< 0.3 %	< 0.25 %	200µL
W870912-A	W870912	5 - 100µL	0.5µL	<± 1.0 % ²⁾	<± 0.6 %	<± 0.5 %	< 0.7 %2)	< 0.3 %	< 0.2 %	200µL
W870914-A	W870914	10 - 200µL	1.0µL	<± 1.0 % ²⁾	<± 0.6 %	<± 0.4 %	< 0.6 % ²⁾	< 0.2 %	< 0.15 %	200µL
W870916-A	W870916	50 - 1000µL	5.0µL	<± 0.8 % ²⁾	<± 0.5 %	<± 0.4 %	< 0.4 % ²⁾	< 0.15 %	< 0.1 %	1000µL
Macropipette	s Acura [®] electro	o 936								
W870918-A	W870918	0.1 - 2mL	0.01mL	<± 1.5 % ²⁾	<± 1.0 %	<± 0.5 %	< 0.6 % ²⁾	< 0.3 %	< 0.15 %	2mL
W870920-A	W870920	0.25 - 5mL	0.05mL	<± 1.2 % ²⁾	<± 0.8 %	<± 0.5 %	< 0.6 %2)	< 0.3 %	< 0.15 %	5mL
W870922-A	W870922	0.5 - 10mL	0.05mL	<± 1.0 % ²⁾	<± 0.7 %	<± 0.5 %	< 0.5 % ²⁾	< 0.2 %	< 0.15 %	10mL
8-Channel Pij	pettes Acura® <i>e</i>	<i>lectro</i> 956								
W870924-A	W870924	0.5 - 10µL	0.05µL	<± 3.5 % ²⁾	<± 1.5 %	<± 1.0 %	< 3.0 % ²⁾	< 0.9 %	< 0.7 %	10µL
W870926-A	W870926	2.5 - 50µL	0.25µL	<± 1.0 % ²⁾	<± 0.9 %	<± 0.8 %	< 1.0 % ²⁾	< 0.6 %	< 0.4 %	200µL
W870928-A	W870928	10 - 200µL	1.0µL	<± 0.9 % ²⁾	<± 0.7 %	<± 0.6 %	< 0.6 %2)	< 0.4 %	< 0.25 %	200µL
W870930-A	W870930	20 - 350µL	5.0µL	<± 1.0 % ²⁾	<± 0.8 %	<± 0.6 %	< 0.6 % ²⁾	< 0.4 %	< 0.25 %	350µL
12-Channel P	vipettes Acura®	electro 956								
W870932-A	W870932	0.5 - 10µL	0.05µL	<± 3.5 % ²⁾	<± 1.5 %	<± 1.0 %	< 3.0 % ²⁾	< 0.9 %	< 0.7 %	10µL
W870934-A	W870934	2.5 - 50µL	0.25µL	<± 1.0 % ²⁾	<± 0.9 %	<± 0.8 %	< 1.0 % ²⁾	< 0.6 %	< 0.4 %	200µL
W870936-A	W870936	10 - 200µL	1.0µL	<± 0.9 % ²⁾	<± 0.7 %	<± 0.6 %	< 0.6 %2)	< 0.4 %	< 0.25 %	200µL
W870938-A	W870938	20 - 350µL	5.0µL	<± 1.0 % ²⁾	<± 0.8 %	<± 0.6 %	< 0.6 % ²⁾	< 0.4 %	< 0.25 %	350µL

Performance values obtained in Forward mode with double-distilled water at constant temperature (± 0.5°C) comprised between 20 and 25°C in accordance with ISO 8655.

Performance measured at: $^{\scriptscriptstyle 1)}$ 0.5 $\mu L,$ $^{\scriptscriptstyle 2)}$ 10% of nominal volume

* This pipette must be used with a 200 μL pipette tip

Great Built-in Working Flexibility

Scroll through mode selection by pressing a single button.



Forward Mode

and foaming liquids.

Reverse Mode

Aspiration and pipetting of set volume. Suitable for all applications.



TAETIL

MIXING

Stepper Mode

Tip filling and step-by-step distribution. Best suited to aliquot samples.

Dilution Mode

Aspiration of 2 or 3 different volumes for restitution in one shot. An easy way to dilute samples.

Aspiration in excess, followed by dosing of set volume. Enhances reproducibility below 20µL. Especially recommended for viscous

J Tactile Mode

"Start and stop" liquid measurement, titration and gel loading by simple touch of activation button.

CURA

B

Mixing

"Up and down" liquid flow in the tip / vial.







The Acura^{*} *electro* offers shape, balance and working ergonomics resembling those of a manual instrument. But comfort is greatly improved, thus pipetting and result consistency are outstanding.

Unique "Right or Left" Display Reading 2

Display converts instantly to right or left side reading. All information is clearly presented and visible at a glance during programming, pipetting and calibration steps.

Variable Working Speed 3

Located on the front side, speed selector allows swift change even during the pipetting process. In addition, slow speed access at any time by gentle touch of start button.





Nozzle Protection Filter 1


Macro models accommodate a filter protecting instrument against liquid overflow and contamination. Located in the nozzle, it can be removed and changed easily.

Pasteur Pipette 2

Pasteur pipette adapter nozzle allows use with 2mL glass Pasteur pipettes instead of Polypropylene tips.

Optimal Working Position 3

360° rotation of multichannel volumetric modules allows selection of the best working position.



Pipetting Cycle Counter 4

A simple double click gives access to the number of pipetting cycles performed since last zeroing.

Tip Ejection - Easier Than Ever 5

Maximal efficiency obtained with a large surface, ergonomically located ejector button. The shaft height adjustment system called Justip[™] (4mm span) - controlled by efficient click-stops - allows a wide selection of tips to tightly fit the nozzle.

The multichannel bowed shape ejector head permits effortless, sequential tip ejection.





Time Efficient Maintenance 4

Pipette construction limits maintenance to a minimum - no tool required to remove volumetric module. The pipetting cycle counter facilitates maintenance monitoring. Whenever sterilization is needed, volumetric modules can be autoclaved at 121°C/250°F.

Initial Package 5

Recommended when purchasing an Acura[®] *electro* for the first time, each initial package contains one electronic pipette, QC certificate and operating instructions, charging stand, power supply, additional battery pack, pipette tips samples. Thereafter, additional pipettes can be purchased alone and charged on existing stand.



Calibration 1

Control software gives immediate access to calibration menu. Performance check possible over two or three independent volumes (Vmin, Vmid and Vmax). New settings entered directly from the keyboard. Error message warns of any inaccurate plunger movement.

Compact Charging Rack 2

Space saving stand holds up to three battery packs simultaneously. The ideal charging and storage accessory for spare batteries, available at any time.

Pipette Charging Stand 3

Stand allows charging and storing up to three electronic pipettes or battery packs simultaneously. Each position is fitted with a red / green charging LED. One stand supplied with every initial package.

Long Working Autonomy 4

NiMH battery pack exchangeable instantly. Fast battery charging (<1.5 hours) and extended working autonomy (>3000 consecutive pipetting cycles). Battery charge level clearly visible on display. Automatic energy saving stand-by when unused.

Interchangeable Volumetric Modules

One control unit fits a choice of 27 volumetric assemblies available sep-arately. This greatly extends working possibilities and makes electronic pipetting affordable to all budgets. Disassembling and re-assembling without any tool contributes towards maximal flexibility. Calibration specificities of extra modules, as set by factory QC or by pipette owner, are retained in instrument memory.



Volumetric Modules

Cat. No.	Volume Range	Tip Style
Single Channel Microvolumes	-	The Style
W870012	0.1 - 2µL	Ultra 10µL
W870014	0.5 - 10µL	Ultra 10µL
W870016	0.5 - 10µL	200µL
W870018	1 - 20µL	200µL
W870020	2.5 - 50µL	200µL
W870022	5 - 100µL	200µL
W870024	10 - 200µL	200µL
W870026	50 - 1000µL	1000µL
Regular Shaft Length		<u> </u>
W870112	0.1 - 2µL	Ultra 10µL
W870114	0.5 - 10µL	Ultra 10µL
W870116	0.5 - 10µL	200µL
W870118	1 - 20µL	200µL
W870120	2.5 - 50µL	200µL
W870122	5 - 100µL	200µL
W870124	10 - 200µL	200µL
W870126	50 - 1000µL	1000µL
Single Channel Macrovolume	S	
W870128	0.1 - 2mL	2mL
W870130	0.25 - 5mL	5mL
W870132	0.5 - 10mL	10mL
8-Channel Microvolumes		
W870134	0.5 - 10µL	Ultra 10µL
W870136	2.5 - 50µL	200µL
W870138	10 - 200µL	200µL
W870140	20 - 350µL	350µL
12-Channel Microvolumes		
W870142	0.5 - 10µL	Ultra 10µL
W870144	2.5 - 50µL	200µL
W870146	10 - 200µL	200µL
W870148	20 - 350µL	350µL

Accessories

Cat. No.	Description	Qty / Pack
W851342	Nozzle Protection Filters for 2 and 5mL Models, PP Fibers	250/pk
851346	Nozzle protection Filters for 10mL Model, PP Fibers	100/pk
W820023	Pasteur Pipette Adapter Nozzle for 5mL Model	1/pk

Charging Accessories

Cat. No.	Description	Qty / Pack
W820019	Pipette Charging Stand, 3 Charging Positions,	
	Holds Pipettes or Spare Batteries *	1/pk
W820020	Compact Charging Stand, 3 Charging Positions	i,
	Holds Spare Batteries Only *	1/pk
W870001	Spare Battery Pack (NiMH, 4.8V)	1/pk
W870002	Spare Battery Duo Pack (NiMH, 4.8V)	2/pk
W820022-A	Power Supply, 100-240V	1/pk

* Power Supply sold separately

The Next Generation in Pipetting

The Socorex[®] complete line of liquid handling products offers your lab a single source for superior quality pipettes, tips and accessories. Socorex pipettes which are manufactured in Switzerland are available exclusively by WHEATON in the United States. Socorex *manual* pipettes meet and exceed users' needs for precision, accuracy and affordability. The Acura 825 and 835 are classic manual pipettes for all applications; the Acura 826 XS is the newest, light weight pipette designed intentionally to be shorter in length to facilitate working in small microtubes. In addition, all Acura *manual* pipettes are designed with optimal ergonomics to help prevent repetitive stress injuries. Specifically, the Acura 826 XS features an ultra-soft plunger which greatly reduces thumb and hand fatigue from long hours of pipetting.

Acura[®] manual 825

Product Advantages

- Smart and reliable volume adjustment
- Single-handed volume setting
- Precision digital display visible at all times
- Justip[™] adjustable tip ejector* fitting most tips
- Swift-set user calibration system*
- Shock, UV-light and autoclaving resistance
- CE Certified IVD 98/79 EEC

* Socorex patented



Acura[®] manual 826 XS

Product Advantages

- Excellent ergonomic shape and size ratio
- New springs and tightness seal for extra-smooth activation
- Reduced weight lighter than leading brands
- Increased drivability with short, narrow shaft
- Easier to use when working in a fume hood
- Conical shaft end for easy reach in smaller microtubes







Extra Smooth Activation

- Unique tightness lip seal and new springs provide for ultra-soft pipetting, reducing hand fatigue while working.
- Forces measured on a 20 200μL model, are indicative of very limited finger efforts. Yet, the overshoot stop offers a clear tactile indicator.

Most Comfortable Pipetting 1

The Acura^{*} *manual* fits everybody's hand with or without glove. Ergonomic shape, light weight and soft plunger travel care for better comfort.

Ejector Button 2

Ergonomically positioned, the large surface, soft padded ejector provides for low-pressure activation.

Adjustable Tip Ejection 34

Ejector shaft height adjustment system called Justip[™] allows a wide selection of tips to tightly fit the nozzle.

Minimum Maintenance / Sterilization S

Easy disassembling for thorough cleaning. Sterilization achieved by auto-claving instrument fully assembled (121°C / 250°F).

Instant Calibration 67

Swift-set user calibration system - with integrated key and locking mechanism - makes tedious procedures a thing of the past. Easy and precise, it is in full compliance with international standards and recommendations.

Safety Seal 8

Though easily removed when needed, the switch protection seal is autoclaving resistant.

















Calibration Seal Stickers

Cat. No.	Description	Qty / Case
W810620	Replacement seals	25
W810622	Replacement seals	100

Performance and Ordering Information - Acura® manual 825 and 826 XS Micropipettes

				Inaccuracy (E%)			Imprecision (21/0/1		
Cat. No.	Volume	Division	Min. Vol.	Mid. Vol.	Max. Vol.	Min. Vol.		Max. Vol.	Weight (g)	Tip Style
Micropipettes Ac	ura® manual 825									
W810300	0.1 - 2µL	0.002µL	$< \pm 6.0 \%^{11}$	< ± 4.0 %	< ± 2.0 %	< 5.0 % 1) < 3.3 %	< 1.5 %	88	10µL
W810302	0.5 - 10µL	0.01µL	$< \pm 2.5 \%^{2}$	< ± 1.8 %	< ± 1.0 %	< 1.8 % 2) < 1.2 %	< 0.5 %	88	10µL
W810304	1 - 10YµL*	0.01µL	< ± 2.5 %	< ± 1.8 %	< ± 1.0 %	< 2.5 %	< 1.6 %	< 0.7 %	88	200µL
W810306	2 - 20µL	0.02µL	< ± 2.5 %	< ± 1.8 %	< ± 1.0 %	< 1.7 %	< 1.1 %	< 0.5 %	88	200µL
W810308	5 - 50µL	0.1µL	< ± 1.5 %	< ± 1.3 %	< ± 1.0 %	< 1.0 %	< 0.7 %	< 0.4 %	90	200µL
W810310	10 - 100µL	0.1µL	<± 1.5 %	< ± 1.2 %	< ± 0.8 %	< 1.0 %	< 0.6 %	< 0.2 %	92	200µL
W810312	20 - 200µL	0.2µL	< ± 1.5 %	< ± 1.1 %	< ± 0.6 %	< 0.6 %	< 0.4 %	< 0.2 %	90	200µL
W810314	100 - 1000µL	1µL	<± 1.5 %	< ± 1.0 %	< ± 0.5 %	< 0.5 %	< 0.4 %	< 0.2 %	95	1000µL
Micropipettes Ac	ura® manual 826	XS								
W810300-XS	0.1 - 2µL	0.002µL	$< \pm 6.0 \%^{1}$	< ± 4.0 %	< ± 2.0 %	< 5.0 % 1) < 3.3 %	< 1.5 %	84	10µL
W810302-XS	0.5 - 10µL	0.01µL	< ± 2.5 % ²⁾	< ± 1.8 %	< ± 1.0 %	< 1.8 % 2) < 1.2 %	< 0.5 %	84	10µL
W810304-XS	1 - 10YµL*	0.01µL	< ± 2.5 %	< ± 1.8 %	< ± 1.0 %	< 2.5 %	< 1.6 %	< 0.7 %	85	200µL
W810306-XS	2 - 20µL	0.02µL	< ± 2.5 %	< ± 1.8 %	< ± 1.0 %	< 1.7 %	< 1.1 %	< 0.5 %	85	200µL
W810308-XS	5 - 50µL	0.1µL	< ± 1.5 %	< ± 1.3 %	< ± 1.0 %	< 1.0 %	< 0.7 %	< 0.4 %	86	200µL
W810310-XS	10 - 100µL	0.1µL	< ± 1.5 %	< ± 1.2 %	< ± 0.8 %	< 1.0 %	< 0.6 %	< 0.2 %	87	200µL
W810312-XS	20 - 200µL	0.2µL	< ± 1.5 %	< ± 1.1 %	< ± 0.6 %	< 0.6 %	< 0.4 %	< 0.2 %	86	200µL
W810314-XS	100 - 1000µL	1µL	< ± 1.5 %	< ± 1.0 %	< ± 0.5 %	< 0.5 %	< 0.4 %	< 0.2 %	88	1000µL

Performance values obtained with double-distilled water at constant temperature ($\pm 0.5^{\circ}$ C) comprised between 20°C and 25°C in accordance with ISO 8655. ¹⁾ measured at 0.5µL ²⁾ measured at 1µL

 * This pipette must be used with a 200 μL pipette tip

Acura® manual 835 Macropipettes

Instruments combining high-tech materials with user-friendly ergonomics. Optimal for indoor and outdoor environmental analysis, clinical chemistry and cell culture applications, they offer superior performance and make pipetting safer than ever.

Product Advantages

- Smart and reliable volume adjustment
- Single-handed volume setting
- Interchangeable nozzle protection filter
- Justip[™] adjustable tip ejector* fitting most tips
- Swift-set user calibration system*
- Shock, UV-light and autoclaving resistance
- Pasteur pipette fitting 2 and 5mL models
- * Socorex patented













835

0.2 - 2mL 0.5 - 5mL

1 - 10mL

Display Always Visible 🕦

Located on the front of the instrument, the display window allows set volume to be visible at all times during pipetting. A comforting reassurance for the user.

Smart and Reliable Volume Adjustment 2

State-of-the-art micrometric volume setting is performed smoothly and precisely by turning push button. Finely machined click-stops and free rotating cap prevent any unwanted volume alteration.

Patented Tip Ejection System 34

Ergonomically positioned, the large surface, soft padded ejector provides for low-pressure activation. In addition, the shaft height adjustment system called Justip[™] allows optimal distance setting between ejector and tip.

Pasteur Pipette Adapter 5

Adapter nozzles allow fitting of Pasteur pipette on Acura^{\circ} manual 2 and 5mL models in addition to polypropylene tips. The adapters have two O-rings guaranteeing proper holding and tightness of standard 2mL Pasteur pipettes (Ø 7mm).

Nozzle Protection Filter 6

Protection against liquid overflow and contamination.

Performance and Ordering Information - Acura® manual 835 Macropipettes

				Inaccuracy (E	%)	Im	precision (C	V%)	
Cat. No.	Volume	Division	Min. Vol.	Mid. Vol.	Max. Vol.	Min. Vol.	Mid. Vol.	Max. Vol.	Tip Style
W810315	0.2 - 2mL	0.002mL	< ± 1.5 %	< ± 1.0 %	< ± 0.5 %	< 0.5 %	< 0.3 %	< 0.2 %	2mL
W810316	0.5 - 5mL	0.01mL	< ± 1.5 %	< ± 1.1 %	< ± 0.6 %	< 0.6 %	< 0.5 %	< 0.3 %	5mL
W810318	1 - 10mL	0.01mL	< ± 1.5 %	< ± 0.7 %	< ± 0.5 %	< 0.5 %	< 0.3 %	< 0.2 %	10mL

Performance values obtained with double-distilled water at constant temperature (± 0.5°C) comprised between 20°C and 25°C in accordance with ISO 8655.

Acura® manual 855 Multichannel Pipette

Built with the users in mind, these pipettes combine high-tech materials with exceptional, user-friendly ergonomics. They extend pipetting possibilities in 96-well microplates and guarantee outstanding performance and results.

Product Advantages

- 8 and 12-channel models up to 350µL
- Light weight and perfect hand fitting
- Precision digital display visible at all time
- Justip[™] adjustable tip ejector* fitting most tips
- Swift-set user calibration system*
- 360° rotation of volumetric module
- * Socorex patented









Optimal Working Position 1

Revolving over 360°, the volumetric module (lower assembly) helps reach the appropriate hand position.

Adjustable Tip Ejector 2

Position of tip ejector can be adjusted in no time within a 4mm span to perfectly match with tips used. Bowed shape of ejector head guarantees effortless, easy sequential tip removal.



Multichannel Reservoirs 🕄

Well adapted for multichannel pipettes, the reagent reservoirs offer various shapes and volumes.

(see page 118 for reservoirs)

Performance and Ordering Information - Acura® manual 855 Multichannel Pipettes

				naccuracy (E%)		Im	precision (C)	/%)		
Cat. No.	Volume	Division	Min. Vol.	Mid. Vol.	Max. Vol.	Min. Vol.	Mid. Vol.	Max. Vol.	Weight (g)	Tip Style
8-Channel										
W810600	0.5 - 10µL	0.01µL	$< \pm 3.5 \%$ ¹⁾	< ± 2.5 %	< ± 1.5 %	< 3.0 % ¹⁾	< 2.0 %	< 1.0 %	155	10µL
W810602	5 - 50µL	0.1µL	< ± 1.0 %	< ± 0.9 %	< ± 0.8 %	< 1.0 %	< 0.7 %	< 0.4 %	165	200µL
W810603	20 - 200µL	0.2µL	< ± 0.9 %	< ± 0.8 %	< ± 0.7 %	< 0.6 %	< 0.5 %	< 0.3 %	165	200µL
W810604	40 - 350µL	0.4µL	< ± 1.0 %	< ± 0.9 %	< ± 0.8 %	< 0.6 %	< 0.5 %	< 0.3 %	168	350µL
12-Channel										
W810606	0.5 - 10µL	0.01µL	$< \pm 3.5 \%$ ¹⁾	<± 2.5 %	< ± 1.5 %	< 3.0 %1)	< 2.0 %	< 1.0 %	184	10µL
W810608	5 - 50µL	0.1µL	< ± 1.0 %	< ± 0.9 %	< ± 0.8 %	< 1.0 %	< 0.7 %	< 0.4 %	199	200µL
W810609	20 - 200µL	0.2µL	< ± 0.9 %	< ± 0.8 %	< ± 0.7 %	< 0.6 %	< 0.5 %	< 0.3 %	201	200µL
W810610	40 - 350µL	0.4µL	< ± 1.0 %	< ± 0.9 %	< ± 0.8 %	< 0.6 %	< 0.5 %	< 0.3 %	203	350µL

Performance values obtained with double-distilled water at constant temperature (± 0.5°C) comprised between 20°C and 25°C in accordance with ISO 8655. ¹⁾ measured at 1µL

Acura[®] manual 815 / 835 Fixed Volume Pipettes

Fixed volume micro and macropipettes show the most stable performance. They provide consistent results for any analytical or routine diagnostic tests by eliminating the risk of erroneous volume setting.

Product Advantages

- Slim ergonomic design and lightweight
- Soft plunger activation
- Justip[™] adjustable tip ejector* fitting most tips
- User calibration with integrated key

- Color coded smartie cap
- Selection includes macropipette volumes
- Three-year warranty
- * Socorex patented





CE

Tip Ejection - Easier Than Ever 12

Most ergonomically positioned, the large surface, soft padded ejector button provides for low-pressure activation. In addition to ease of tip ejection, the shaft height adjustment system called Justip[™] - controlled by efficient click-stops - allows a wide selection of tips to tightly fit the nozzle.

Performance and Ordering Information

Cat. No.	Volume	Inaccuracy (E%)	Imprecision (CV%)	Tip Style
Acura [®] <i>manual</i>	815			
W810000	1µL	< ± 2.0 %	< 2.0 %	10µL
W810002	5µL	< ± 1.4 %	< 1.0 %	10µL
W810004	10µL	< ± 0.7 %	< 0.7 %	10µL
851206	10YµL*	< ± 0.7 %	< 0.8 %	200µL
W810006	15µL	< ± 0.7 %	< 0.5 %	200µL
W810008	20µL	< ± 0.75 %	< 0.5 %	200µL
W810010	25µL	< ± 0.7 %	< 0.6 %	200µL
W810012	30µL	< ± 0.7 %	< 0.6 %	200µL
W810013	32µL	< ± 0.7 %	< 0.6 %	200µL
W810014	40µL	< ± 0.7 %	< 0.5 %	200µL
W810016	50µL	< ± 0.7 %	< 0.5 %	200µL
W810018	60µL	< ± 0.7 %	< 0.6 %	200µL
W810020	70µL	< ± 0.7 %	< 0.6 %	200µL
W810022	75µL	< ± 0.7 %	< 0.5 %	200µL
W810024	80µL	< ± 0.7 %	< 0.4 %	200µL
W810026	90µL	< ± 0.7 %	< 0.3 %	200µL
W810028	100µL	< ± 0.7 %	< 0.3 %	200µL
W810030	120µL	< ± 0.7 %	< 0.4 %	200µL
W810032	150µL	< ± 0.7 %	< 0.3 %	200µL
W810034	200µL	< ± 0.7 %	< 0.4 %	200µL
W810036	250µL	< ± 0.7 %	< 0.4 %	1000µL
W810038	300µL	< ± 0.7 %	< 0.4 %	1000µL
W810040	400µL	< ± 0.7 %	< 0.3 %	1000µL
W810042	500µL	< ± 0.7 %	< 0.3 %	1000µL
W810044	600µL	< ± 0.7 %	< 0.3 %	1000µL
W810046	700µL	< ± 0.7 %	< 0.2 %	1000µL
W810048	750µL	< ± 0.7 %	< 0.2 %	1000µL
W810050	800µL	< ± 0.7 %	< 0.2 %	1000µL
W810052	900µL	< ± 0.7 %	< 0.2 %	1000µL
W810054	1000µL	< ± 0.6 %	< 0.2 %	1000µL
Acura® <i>manual</i>	835F			
W810056	2mL	< ± 0.8 %	< 0.5 %	2mL
W810058	2.5mL	< ± 0.8 %	< 0.5 %	5mL
W810060	5mL	< ± 0.7 %	< 0.3 %	5mL
W810062	10mL	< ± 0.5 %	< 0.2 %	10mL

Performance values obtained with double-distilled water at constant temperature (± $0.5\,^{\circ}\text{C})$ comprised between 20 and $25\,^{\circ}\text{C}$ in accordance with ISO 8655.

 * This pipette must be used with a 200 μL pipette tip

Acura[®] manual 825 / 835 Triopack

- Three adjustable micropipettes
- Large choice of volume combinations up to 10mL
- Nine different packs



Including: Sampling of pipette tips, silicone grease, Q.C. certificates and operating instructions

Cat. No.	Contents	(Micro / Macropipette	Models)
W810319	2µL	10µL	50µL
	(0.1 - 2)	(0.5 - 10)	(5 - 50)
W810320	2µL	20µL	200µL
	(0.1 - 2)	(2 - 20)	(20 - 200)
W810321	10YµL*	50µL	200µL
	(1 - 10)	(5 - 50)	(20 - 200)
W810322	10µL	100µL	1000µL
	(0.5 - 10)	(10 - 100)	(100 - 1000)
W810323	10YµL*	100µL	1000µL
	(1 - 10)	(10 - 100)	(100 - 1000)
W810324	20µL	200µL	1000µL
	(2 - 20)	(20 - 200)	(100 - 1000)
W810325	50µL	200µL	1000µL
	(5 - 50)	(20 - 200)	(100 - 1000)
W810326	100µL	1000µL	5mL
	(10 - 100)	(100 - 1000)	(0.1 - 5)
W810327	1000µL	5mL	10mL
	(100 - 1000)	(0.5 - 5)	(1 - 10)

* This pipette must be used with a 200µL pipette tip

Acura® 826 XS Starter Kit

- 1 Acura 826 XS manual pipette, W810302-XS (0.5-10µL)
- 1 Acura 826 XS manual pipette, W810310-XS (10-100µL)
- 1 Acura 826 XS manual pipette, W810312-XS (20-200µL)
- 1 Acura 826 XS manual pipette, W810314-XS (100-1000µL)
- 1 Twister Blue Pipette Stand
- 1 Rack with 10µL tips
- 2 Racks with 200µL tips
- 1 Rack with 1000µL tips



Cat. No.	G
W810200-XS	

- Two adjustable volume pipettes
- Free shelf pipette holder included
- Volume combinations up to 1000µL
- Six different packs available



Including: Shelf pipette holder, pipette tips samples, silicone grease, Q.C. certificates and operating instructions

Cat. No.	Contents (M	Micropipettes)
W810305-TXS	2µL	20µL
	(0.1 - 2)	(2 - 20)
W810307-TXS	10µL	100µL
	(0.5 - 10)	(10 - 100)
W810313-TXS	20µL	200µL
	(2 - 20)	(20 - 200)
W810309-TXS	50µL	200µL
	(5 - 50)	(20 - 200)
W810311-TXS	100µL	1000µL
	(10 - 100)	(100 - 1000)
W810315-TXS	200µL	1000µL
	(20 - 200)	(100 - 1000)

All Purpose Reagent Reservoirs



Particularly well suited for single and multichannel pipetting. Various shape, material and capacity provides ideal solutions for many applications.

Cat. No.	Style	/olume (mL)	Sterile	Qty / Pack
W851368	PS, 12-Channel Reservoirs	48	Yes	10
W845900	PS, 8-Channel Reservoir	48	No	30
W845901	PS, 8-Channel Reservoir	48	No	100
W845902	PS, 12-Channel Reservoir	48	No	30
W845903	PS, 12-Channel Reservoir	48	No	100
W851239	PS, Sterile 8-Channel Reserv	oirs 48	Yes	10
851249	PP, V-Shaped, No Lid	75	No	10
W851364	PP, V Shaped Reservoir	75	No	20
W851365	PP, Hinged Lid Reservoir	125	No	20

Materials are PP (Polypropylene) and PS (Polystyrene). PP Reservoirs are autoclavable.

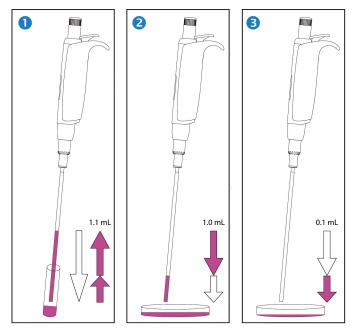
1

Acura[®] manual 810 Dilution Pipette

Air displacement pipette with two pre-calibrated steps allows subsequent pipetting of 1 and 0.1mL of the same liquid. Metal nozzle fits long straw tips to aspirate from narrow or deep reservoirs (i.e. Stomacher* bags). Ideal alternative to the graduated glass pipettes when performing serial 1:10 dilutions in bacteriology.

Product Advantages

- Two pre-calibrated fixed volumes no setting required
- Smooth activation, excellent ergonomics
- Interchangeable PE nozzle protection filter
- Justip[™] system for height adjustment of tip ejector
- Independent calibration for each volume
- Easy maintenance, cleaning and disinfection
- Fully autoclavable 121°C/250°F
- Three-year warranty



Simple Operation

- Depress plunger button in full, then release slowly to aspirate 1.1mL
- 2 Depress plunger button to first stop, thus dispensing 1mL in Petri dish
- Depress plunger button to second stop, thus dispensing residual 0.1mL in next Petri dish

Performance and Ordering Information - Instrument

Cat. No.	Volumes	Inaccuracy (E%)	Imprecision (CV%)
851343*	1mL	$< \pm 0.5 \%$	< 0.4 %
	0.1mL	< ± 2.0 %	< 2.5 %

Performance values obtained with double-distilled water at constant temperature (\pm 0.5°C) comprised between 20 and 25°C in accordance with ISO 8655.

 * Includes 10 Nozzle Protection Filters and one 1.1mL Straw Tip

Ordering Information - Accessories

Cat. No.	Description	Volume	Qty / Pack
851344	Straw Tips, Polypropylene, Sterile (L: 190mm, dia: 4mm)	1.1mL	4 x 25/pk
W851348	Nozzle Protection Filter, PE Materi	al	100







No Setting Required **1**

Two fixed volumes within one plunger travel.

Innovative Dual Calibration 🛛

Both volumes of 1mL and 0.1mL can be calibrated independently from each other. Calibration switch protected by seal sticker.

Justip[™] Ejector 3

Turn left or right to adjust ejector to straw tip position on the nozzle.

Straw Tips 4

Made of high quality polypropylene. Specially designed for narrow vials and Stomacher $^{\circ}$ bags. Large diameter (4mm) prevents blocking by particles in suspension.

Calibra[®] digital 822 Micro / 832 Macro Pipettes

The combination of instant volume adjustment, mechanical precision and ease of use makes the Calibra" digital a most reliable and robust micropipette line in the market.

Product Advantages

- Winding-free, instant, volume adjustment
- Long term performance and calibration stability
- Robust, long lasting construction
- Shock, UV light and autoclave resistant
- Reliable user calibration
- Minimal maintenance requirements
- CE certified IVD 98/79 EEC
- Interchangeable nozzle filter in all macro models
- Three-year warranty

Instant Volume Setting

without tedious winding.


Twin cam system fitted with pre-calibrated

steps providing for true digital volume

entry and numerical display. The dual

incrementation allows fast volume setting





Key Volume Adjustment

Thin shaft shape helps reach

contents from microtubes and/

or narrow containers. The Calibra* provides convenient access into

those hard to reach places.

Example: from 10 to 50µL in half a revolution of the setting wheel placed in its normal position.

Fine Tuning Adjustment Example: from 50 to 55.5µL in half a revolution of the setting wheel in its "pulled" position.

Performance and Ordering Information

					//			· v / u /	
Cat. No.	Volume	Division	Min. Vol.	Mid. Vol.	Max. Vol.	Min. Vol.	Mid. Vol.	Max. Vol.	Tip Style
Calibra® <i>digit</i>	al 822								
851160	0.2 - 2µL	0.1µL	$< \pm 6.0 \%^{11}$	< ± 4.0 %	< ± 2.0 %	< 5.0 % 1)	< 3.3 %	< 1.5 %	10µL
851162	1 - 10µL	0.05µL	< ± 2.5 %	< ± 1.5 %	< ± 1.0 %	< 2.0 %	< 1.3 %	< 0.5 %	10µL
851163	2 - 20µL	0.1µL	< ± 2.5 %	< ± 1.5 %	< ± 1.0 %	< 1.7 %	< 1.1 %	< 0.5 %	200µL
851164	10 - 100µL	0.5µL	< ± 1.5 %	< ± 0.9 %	< ± 0.8 %	< 1.0 %	< 0.6 %	< 0.2 %	200µL
851166	20 - 200µL	1.0µL	< ± 1.5 %	< ± 0.9 %	< ± 0.6 %	< 0.6 %	< 0.4 %	< 0.2 %	200µL
851168	100 - 1000µL	5.0µL	< ± 1.5 %	< ± 0.6 %	< ± 0.5 %	< 0.5 %	< 0.4 %	< 0.2 %	1000µL
Calibra® <i>digit</i>	al 832								
851340	0.2 - 2mL	0.01mL	< ± 1.5 %	< ± 1.0 %	< ± 0.5 %	< 0.5 %	< 0.3 %	< 0.2 %	2mL
851345	1 - 10mL	0.1mL	< ± 1.5 %	< ± 1.0 %	< ± 0.5 %	< 0.3 %	< 0.3 %	< 0.15 %	10mL

Performance values obtained with double-distilled water at constant temperature (± 0.5°C) comprised between 20 and 25°C in accordance with ISO 8655. ¹⁾ measured at 0.5µL



822 micro 0.2 - 2µL 1 - 10µL 2 - 20µL 10 - 100µL 20 - 200µL 100 - 1000µL



Calibra[®] digital 852 Multichannel Pipettes

8 and 12-channel micropipettes with winding-free, instant volume adjustment extend pipetting possibilities in microplates.

Product Advantages

- Winding-free, instant volume adjustment
- Long term performance and calibration stability
- Lower assembly rotates 360° for optimal working comfort
- Easy sequential tip ejection
- Calibration simple to perform by user
- Shock, UV-light and autoclaving resistance
- CE certified IVD 98/79 EEC
- Three-year warranty











Easy In-lab Calibration **1**2

The calibration screw is located under the rubber pad. Engraved graduations help calibrate instrument quickly and precisely. Calibration key supplied with the instrument.

360° Rotation 3

In addition to ergonomic hand fitting, the pipette lower assembly revolves for added user comfort.



Sequential Tip Ejection 4

Special shape of ejector head guarantees sequential, easy tip ejection.

Multichannel Reservoirs 5

Well adapted for multichannel pipettes, the reagent reservoirs offer various shapes and volumes.

Performance and Ordering Information

			Inaccuracy (E%)			precision (C		1
Volume	Division	Min. Vol.	Mid. Vol.	Max. Vol.	Min. Vol.	Mid. Vol.	Max. Vol.	Tip Style
1 - 10µL	0.05µL	< ± 3.5 %	< ± 2.5 %	< ± 1.5 %	< 3.0 %	< 2.0 %	< 1.0 %	10µL
10 - 100µL	0.5µL	< ± 1.0 %	< ± 0.9 %	< ± 0.7 %	< 1.0 %	< 0.7 %	< 0.4 %	200µL
20 - 200µL	1.0µL	< ± 0.9 %	< ± 0.9 %	< ± 0.7 %	< 0.6 %	< 0.4 %	< 0.3 %	200µL
10 - 100µL	0.5µL	< ± 1.0 %	< ± 0.9 %	< ± 0.7 %	< 1.0 %	< 0.7 %	< 0.4 %	200µL
20 - 200µL	1.0µL	< ± 0.9 %	< ± 0.9 %	< ± 0.7 %	< 0.6 %	< 0.4 %	< 0.3 %	200µL
	1 - 10µL 10 - 100µL 20 - 200µL 10 - 100µL	1 - 10µL 0.05µL 10 - 100µL 0.5µL 20 - 200µL 1.0µL 10 - 100µL 0.5µL	1 - 10μL 0.05μL < ± 3.5 % 10 - 100μL 0.5μL < ± 1.0 %	1 - 10μL 0.05μL < ± 3.5 % < ± 2.5 % 10 - 100μL 0.5μL < ± 1.0 %	$\begin{array}{c c c c c c c c c c c c c c c c c c c $	$ \begin{array}{c c c c c c c c c c c c c c c c c c c $	$\begin{array}{c c c c c c c c c c c c c c c c c c c $	$ \begin{array}{c c c c c c c c c c c c c c c c c c c $

Performance values obtained with double-distilled water at constant temperature (± 0.5 °C) comprised between 20 and 25 °C in accordance with ISO 8655.

846

1 - 5µL

Qty / Case

5 - 25µL

10 - 50μL 60 - 100μL

100 - 200µL

Acura® 846 Positive Displacement Micropipette

Pipettes with ETFE tipped plunger provide for positive displacement of sample in a precision capillary tube. Optimal accuracy and reproducibility when pipetting high density, viscous, foaming or volatile liquids. Five models cover a range from 1 to 200μ L. Model 846 is not autoclavable. Instruments covered with a three year factory warranty.

Product Advantages

- Step-wise volume adjustment
- Interchangeable plunger and glass capillary
- Matching color codes on pipette, plunger and capillary
- Stainless steel, ETFE tipped plunger (5µL model has an all stainless steel plunger)
- Three-year warranty







Enhanced Pipetting Comfort / Soft Activation 1

Instrument slim shape fits any hand. Comfortable hook enables pipette to rest naturally on finger. Well engineered spring system reduces plunger force requirement.

Reliable Volume Adjustment 2

Each pipette have five, easy to adjust pre-set volumes. Clear volume reading on pipette barrel.

Color Coding 3

Pipette, plunger tip and glass capillary bear color coding for easy volume identification.

ETFE Tipped Plunger 4

Chemically inert ETFE material offers excellent resistance when coming in direct contact with liquids.

Cat. No. Color W851369 Light Gray

Work Station (Holds 3 Positive Displacement Pipettes)

Performance and Ordering Information - Instrument	Performance	and Ordering	Information -	Instrument
---	-------------	--------------	---------------	------------

			Inaccuracy (E%)		Im	precision (CV	'%)
Cat. No.	Volumes	Min. Vol.	Mid. Vol.	Max. Vol.	Min. Vol.	Mid. Vol.	Max. Vol.
W851295	1 - 2 - 3 - 4 - 5µL	< ± 3.0 %	< ± 2.3 %	< ± 2.0 %	< 2.5 %	< 2.0 %	< 1.2 %
W851299	5 - 10 - 15 - 20 - 25µL	< ± 1.5 %	< ± 1.2 %	< ± 0.8 %	< 1.0 %	< 0.9 %	< 0.6 %
W851303	10 - 20 - 30 - 40 - 50µL	< ± 1.2 %	< ± 1.0 %	< ± 0.7 %	< 0.8 %	< 0.7 %	< 0.4 %
W851307	60 - 75 - 80 - 90 - 100µL	< ± 0.7 %	< ± 0.7 %	< ± 0.7 %	< 0.6 %	< 0.5 %	< 0.3 %
W851311	100 - 120 - 150 - 175 - 200µL	< ± 0.7 %	< ± 0.7 %	< ± 0.7 %	< 0.3 %	< 0.3 %	< 0.3 %

Performance values obtained with double-distilled water at constant temperature (± 0.5°C) comprised between 20 and 25°C in accordance with ISO 8655.

Ordering Information - Accessories

Cat. No.	Color Code	Volumes	Qty/Pack
Spare glass capillar	ies		
851321	White Line	1 - 5µL	200
851322	2 White Lines	5 - 25µL	200
851323	Green Line	10 - 50µL	200
851324	Blue Line	60 - 100µL	200
851325	Red Line	100 - 200µL	100

Cat. No.	Color Code	Volumes	Qty/Pack
Spare plungers			
851330	Steel	1 - 5µL	5
851331	White	5 - 25µL	5
851332	Green	10 - 50µL	5
851333	Blue	60 - 100µL	5
851334	Red	100 - 200µL	5

Each plunger supplied with one glass capillary.





PIPET-PAL[®] Controller

Wheaton has a long history of providing liquid handling solutions to laboratories from research to academia. The latest addition to our offering, the Wheaton Pipet-Pal Controller, is ergonomically designed to sit comfortably in your hand and allow your fingers to keep a natural position during long hours of pipetting and dosing activities.

In addition to ergonomics, this controller is lighter, faster and provides a longer operating time. This will help you cut your work time and offer you an improved ergonomic pipetting experience.

Product Advantages

- Lightweight (195g) and well-balanced, making even prolonged pipetting very comfortable
- Quiet, robust pump for high pipetting speed
- Precise finger-control of pipetting enables accurate dispensing, even drop-bydrop
- Versatile for both fine dosing and gravimetric dispensing
- Designed for use with all serological pipettes in the volume range 1-100mL
- Eliminate contamination with a replaceable, sterile filter
- Lithium-Polymer battery technology for long operating time
- Autoclavable pipette holder for cleanliness and safety
- Supplied with a universal power supply for worldwide use
- 1 year warranty

Material Selection

Parts in contact with liquid flow are chemically inert, providing for stability and long instrument life.

Parts	Material
Body	Polyamide
Nosepiece	Polyoxymethylene
Pipette mount	Silicone
Filter Rubber	Silicone

Performance and Ordering Information

Supplied with Quick Start Guide, warranty registration card, Lithium-Polymer battery (included in the instrument), wall mount, power adapters with 4 country plugs (US/JP, EU, UK, AU) and a spare 0.45 um sterile filter.

Cat. No.	Description	Qty/Case
W155091	PIPET-PAL Controller, Translucent Blue	1
W155521	PIPET-PAL Wall Mount	1
W153016	Replacement PTFE Filters, 0.45µm, non-sterile	10
W153015	Replacement PTFE Filters, 0.45µm, sterile	10
W156607	Replacement PTFE Filters, 0.20µm, non-sterile	10
W156608	Replacement PTFE Filters, 0.20µm, sterile	10

*For additional spare parts, please go to www.wheaton.com.

Choice of Pipetting Speeds

The PIPET-PAL Controller has a unique motor design that allows for a wide range of pipetting speeds. The innovative valve and dosing system provide precise control of the liquid, from drop by drop dispensing to fast liquid displacement.

The general pipetting speed is easily preset via the thumb wheel **1** on the back of the instrument. The speed is then easily regulated with the tips of your fingers, providing you with a precise control of the liquid level in the pipette.

When working with large volume pipettes, the Turbo Mode provides the unit with 20% extra pipetting speed. ² Simply connect the power supply to the instrument to make it one of the fastest pipette controllers on the market.


Longer Operating Times

The PIPET-PAL Controller is supplied with the latest Lithium-Polymer battery technology. This battery provides a cordless working time of over 6.5 hours of non-stop pipetting with a minimal charging time of only 3.5 hours without memory effect.

The LED battery indicator on the controller displays clearly the status of the instrument's charge. A green indicator light indicates the controller is fully charged. A flashing red light indicates the battery is low and need to be charged soon. Once the red light flashes, PIPET-PAL can be used for approximately 100 pipetting cycles before shutting down.







COLOR INDICATED BATTERY LEVEL

The LED provides clear information about the charging status by switching between red and green

EASY TO CLEAN

Autoclavable nose piece and easy to replace hydrophobic filter for reliable protection

PRECISION

Precise control of the liquid by applying various finger pressure on triggers, from fine to fast pipetting

VERSATILE

Ideal for use with all commercially available serological pipettes, from 1 to 100mL EASY SPEED CONTROL

Continuous preset of the pipetting speed via the thumb wheel

ERGONOMICALLY DESIGNED

Lightweight, well-balanced and designed to sit comfortably in your hand for effortless pipetting

POWERFUL

1 210 TOLEX 20°C

When working with large volume pipettes, connect the power cord to use Turbo Mode and increase the pipetting speed by 20%

PIPET-PAL[™] Controller

Feature	Details
Maximum pipetting speed	13.5mL/s (with a 50mL pipette)
Gravity dispense	Slight pressure on dispense button
Pipette compatibility	Glass and plastic pipettes with volume from 1 to 100mL
Filter protection	0.45µm (included) or 0.2µm (order separately)
Weight	195 grams
Operating conditions	5–40°C, max. 80% RH
Power requirements	Input: 100-240 VAC, 50/60 Hz Output: 17 VDC ±10 %/180 mA ±10 %
Rechargeable battery	Lithium Polymer, 7-10 V, min. 550 mAh
Dimensions (H x W x D)	125 x 130 x 35mm
Running time with fully charged battery	5500 cycles of aspiration and dispensing of 25mL
Typical charging time	3.5 hours



Profiller[™] manual 435 Pipette Controller

Robust and easy to use, this controller offers ergonomic shape and light weight. It provides smooth control in both aspirating and dispensing using glass or plastic pipettes of volume up to 100mL.

Product Advantages

- Large capacity bulb
- Soft action lever button
- Efficient blow-out system
- PTFE protection membrane filter
- Maintenance free
- One year warranty













Protection Filter **1**

Interchangeable hydrophobic membrane filter guarantees effective protection against airborne contamination during aspiration and dispensing.

Squeezable Bulb 2

Simply squeeze large capacity silicone bulb for efficient aspiration. If additional aspiration is needed, it can be squeezed even during pipetting.

Ordering Information - Instruments

Cat. No.	Description	Qty / Pack
W835000	Profiller™ <i>manual</i> 435, Egg Style Blue Bulb	1

Pipette Holder 3

Conical shape of silicone pipette holder tightly fits graduated glass or plastic pipettes. Autoclavable.

Precise Control 4

Thumb lever button for left and right-handed users to easily control both aspiration and dispensing speeds.

Liquid Blow-out 5

Press large button to expel residual liquid when using blow-out type pipettes

The Profillette[™] 406 Pipette Fillers

Low cost, easy to use pipette filler suitable for graduated glass and plastic pipettes. Rotate wheel to aspirate. Fast release by pressing air inlet valve button, or gradual release by gently turning wheel. Assorted package includes one of each size.

Product Advantages

- One-hand operation
- Easy filling and dispensing
- Ideal for students
- Air inlet valve for fast distribution
- Color coding per size
- Maintenance free
- Not autoclavable
- One year warranty



Ordering Information - Instruments

Cat. No.	Volumes	Colors	Qty / Pack
W835145	2mL	Blue	1
W835146	10mL	Green	1
W835147	25mL	Red	1
W835148	2 / 10 / 25mL	Assorted	3

Ordering Information - Accessories

Cat. No.	Description	Qty / Pack
W835024	Spare silicone pipette holder	1
W835149	Replacement nose screw	1

WHEATON[®] Liquid Handling Service Center

Services Available:

Repair

Maintenance Calibration

Why choose WHEATON?

DWK Life Sciences guarantees that only genuine Socorex spare parts are used for repairs. Socorex instruments are built to last. In order to guarantee trouble-free usage over time, a minimum maintenance and regular calibration are strongly recommended. From basic repair to GLP requirements, the WHEATON® Liquid Handling Service Center provides fast and reliable service and calibration.

Personalized Technical Support

Highly qualified personnel with significant product knowledge are available for all technical matters. The team also provides professional answers and solutions about handling, maintenance and control procedures.



DWK Life Sciences is the only Socorex authorized service center in the U.S.

Warranty Repair

In order to perform a warranty repair, the product's warranty registration must be on file at DWK Life Sciences or the user must provide a proof of purchase with date. Each new product contains a warranty registration card. This card must be completed and returned within (one) 1 month of purchase to DWK Life Sciences.

If repair or adjustment is necessary within the warranty period and has not been the result of mishandling or abuse, you may return the unit freight prepaid and DWK Life Sciences will correct the defect or adjust the unit at no charge. A return authorization number MUST be obtained before the unit can be returned. Please contact the Repair Department for this information.

Preparation for Repair

Items returned for repair or adjustment should be thoroughly cleaned and packed very carefully to prevent damage in transit and also should be insured for your protection. Should damage occur in transit, all claims should be made against the carrier. DWK Life Sciences will repair or adjust out-of-warranty products at a nominal charge.

Contact Us

Call: 800.225.1437 x2587 Email: servicerequest@wheaton.com

The Stepper[™] 411 Repeater Pipette

Highly comfortable pipette intended for reliable repeat dispensing within 10 to 5000µL. Unique trigger action mechanism eliminates thumb fatigue. Selected materials offer outstanding shock resistance. Compact shape greatly limits internal instrument contamination. Large selection among 53 different volumes; up to 73 doses per filling.

Product Advantages

- 4-finger activation
- Setting knobs are clearly marked with volumes and number of aliquots
- Three positive displacement syringes, color coded
- Self-locking mechanism
- Two-year warranty





Clear Setting Indication 12

After inserting disposable syringe, select appropriate volume. Markings on selector buttons allow direct reading of set volume and corresponding number of aliquots.

Fingertip Activation 3

User friendly 4-finger trigger action eliminates thumb fatigue during repeat dosing. Automatic safety lock prevents false delivery when dosing is completed.

Ordering Information

Cat. No.	Description Qt	y / Pack
851601	Stepper™ 411 (incl. 3 color coded selector buttons,	
	adapter, Ecostep™ syringe samples)	1
851625	Replacement white adapter for red Ecostep [™] syringe	5
W835010	Stand for one Stepper™ ④	1





Color Coding

STO

Ecostep[™] syringe and selector button bear color coding to eliminate any setting error.



Volume (µL)	Volume (µL)	Volume (µL)
10	50	500
15	75	750
20	100	1000
25	125	1250
30	150	1500
35	175	1750
40	200	2000
45	225	2250
50	250	2500
55	275	2750
60	300	3000
65	325	3250
70	350	3500
75	375	3750
80	400	4000
85	425	4250
90	450	4500
95	475	4750
100	500	5000
	10 15 20 25 30 35 40 45 50 55 60 65 70 75 80 85 90 95	10 50 15 75 20 100 25 125 30 150 35 175 40 200 45 225 50 250 55 275 60 300 65 325 70 350 75 375 80 400 85 425 90 450 95 475

Performances and Ordering Information – Ecostep[™] Syringes

Only three sizes cover full volume range from 10 to 5000µL. PE / PP materials. Supplied non-sterile in bulk, or sterilized, individually wrapped.

			2 I I						
			Syringe	Inaccur	acy (E%)	Imprecisi	ion (CV%)		
Cat. No.	Volume	Color	Capacity	At Min. Vol.	At Max. Vol.	At Min. Vol.	At Max.Vol.	Sterile	Qty / Pack
851604	10 - 100µL	Yellow	0.75mL	< ± 1.2 %	< ± 1.0 %	< 2.3 %	< 0.6 %	No	100
W851616	10 - 100µL	Yellow	0.75mL	< ± 1.2 %	< ± 1.0 %	< 2.3 %	< 0.6 %	Yes	50
851608	50 - 500µL	Blue	3.75mL	< ± 1.0 %	< ± 0.5 %	< 1.8 %	< 0.4 %	No	100
W851620	50 - 500µL	Blue	3.75mL	< ± 1.0 %	< ± 0.5 %	< 1.8 %	< 0.4 %	Yes	50
851612*	500 - 5000µL	Red	37.5mL	< ± 0.8 %	< ± 0.5 %	< 1.2 %	< 0.4 %	No	100
W851624*	500 - 5000µL	Red	37.5mL	< ± 0.8 %	< ± 0.5 %	< 1.2 %	< 0.4 %	Yes	50

Performance values obtained with double-distilled water at constant temperature (± 0.5°C) comprised between 20 and 25°C *Includes one adaptor for red Ecostep Syringes.

Liquid Handling

128

Pipette Tips Ordering Information

A 851172 45 Short Tip, 10 racks of 100, Natural 1000 ✓ B 851174 76 Long Tip, 4 racks of 200, Natural 800 ✓ E W851239-01 31 10 racks of 96 tips, Natural 960 ✓ E W851239-02 31 10 racks of 96 tips, Natural 960 ✓ E W851239-03 31 Buik pack of 1000 tips, Natural 960 ✓ Microtips, 100µL Reference Cat No. Length (mm) Description QY/Case H 851179-02 54 10 racks of 96 tips, Natural 960 ✓ Microtips, 200µL Reference Cat No. Length (mm) Description QY/Case I 851246 50 10 racks of 96 tips, Natural 960 ✓ I 851246 50 10 racks of 96 tips, Natural 960 ✓ Microtips, 300 / 350µL K 851270 49 1-200 uL Tip, 7 X52 mm, Ybw, Bvl, Bulk 1000 ✓ Microtips, 300 / 350µL Reference Cat No. Length (mm) Description Cby/Case ✓ Microtips, 1000µL Refer	Pyrogen Free	Filter	DNase, RNase Fre	// 250	n) Description Qty/C	ath (mr	Cat No. Ler	ation		Microtips, 10µL
B 851174 76 Long Tip, 4 racks of 200, Natural 800 ✓ E W851239-01 31 10 racks of 96 tips, Natural 960 ✓ G W851239-02 31 10 racks of 96 tips, Natural 960 ✓ Microtips, 100µL Reference Cat No. Length (rum) Description Gly/Case Microtips, 200µL Reference Cat No. Length (rum) Description Gly/Case Microtips, 200µL Reference Cat No. Length (rum) Description Gly/Case Microtips, 200µL Reference Cat No. Length (rum) Description Gly/Case Microtips, 200µL Reference Cat No. Length (rum) Description Gly/Case Microtips, 200µL Reference Cat No. Length (rum) Description Gly/Case M 851247 50 10 racks of 96 tips, Natural 960 ✓ M 851272 53 10 racks of 96 tips, Natural 960 ✓ ✓ Microtips,	ш.									
F W851239-02 31 10 racks of 96 tips, Natural 960 ✓ Image: Control of Control				800	Long Tip, 4 racks of 200, Natural	76	851174	В		
G W851239-03 31 Bulk pack of 1000 tips, Natural 1000 Microtips, 100µL Reference Cat No. Length (mm) Description Oty/Case Microtips, 200µL Reference Cat No. Length (mm) Description Oty/Case J 851247 50 10 racks of 96 tips, Natural 960 ✓ ✓ J 851248 50 10 racks of 96 tips, Natural 960 ✓ ✓ L W851270 49.6 1.0 racks of 96 tips, Natural 960 ✓ ✓ L W851270 50 10 racks of 96 tips, Natural 1000 ✓ ✓ M 851270 49.6 1-200 uL Tip, 7X 52 mm, Ytw, Bvt, Bulk 1000 ✓ ✓ M 851272 53 10 racks of 96 tips, Natural 1000 ✓ ✓ Microtips, 300 / 350µL N 851181-01 59 300µL - Bulk pack of 1000 tips, Natural 1000 ✓ ✓ Microtips, 1000µL N 851181-01 59 350µL - Bulk pack of 1000 tips, Natural 1000 ✓ ✓ Microtips, 1000µL			-	960	10 racks of 96 tips, Natural	31	W851239-01	E		
Microtips, 100µL Reference Cat No. Length (mm) Description Qty/Case H 851179-02 54 10 racks of 96 tips, Natural 960 ✓ ✓ Microtips, 200µL Reference Cat No. Length (mm) Description Qty/Case J 851246 50 10 racks of 96 tips, Natural 960 ✓ ✓ J 851247 50 10 racks of 96 tips, Natural 960 ✓ ✓ L 851248 50 Bulk pack of 1000 tips, Natural 1000 ✓ ✓ L W851270 49.6 1 - 200 uL Tip, 7 X 52 mm, Yiw, Bvi, Bulk 1000 ✓ ✓ Microtips, 300 / 350µL M 851181-01 59 300µL - Bulk pack of 1000 tips, Natural 1000 ✓ ✓ Microtips, 1000µL N 851181-01 59 300µL - Bulk pack of 1000 tips, Natural 000 ✓ ✓ Microtips, 1000µL R Reference Cat No. Length (mm) Description Qty/Case ✓ ✓ Microtips, 1000µL R W8511870 59 350µL - Bulk pack o	\checkmark		\checkmark	960	10 racks of 96 tips, Natural	31	W851239-02	F		
Reference Cat No. Length (mm) Description OtyCase V ✓ Microtips, 200µL Reference Cat No. Length (mm) Description OtyCase ✓ ✓ Microtips, 200µL Reference Cat No. Length (mm) Description OtyCase ✓ ✓ I 851246 50 10 racks of 96 tips, Natural 960 ✓ ✓ ✓ I 851247 50 10 racks of 96 tips, Natural 960 ✓ ✓ ✓ I 851248 50 Bulk pack of 1000 tips, Natural 000 ✓ ✓ ✓ I W851270 49.6 1-200 uL Tip, 7X 52 mm, Yiw, Bvil, Bulk 1000 ✓ ✓ ✓ Microtips, 300 / 350µL Reference Cat No. Length (mm) Description OV ✓ ✓ Microtips, 1000µL Reference Cat No. Length (mm) Description OV/Case ✓ ✓ ✓ Microtips, 300 / 350µL N 851181-01 59 300µL - Bulk pack of 1000 tips, Natural 00 ✓ ✓ ✓				1000	Bulk pack of 1000 tips, Natural	31	W851239-03	G		
Microtips, 200µL Reference Cat No. Length (mm) Description Cty/Case Microtips, 200µL All Solution (mm) Description Cty/Case Microtips, 200µL All Solution (mm) Description Cty/Case Microtips, 200µL All Solution (mm) Description Cty/Case All All Solution (mm) Solut										Microtips, 100µL
Microtips, 200µL Reference Cat No. Length (mm) Description Oty/Case I 851246 50 10 racks of 96 tips, Natural 960 ✓ Image: Case of the case of the case of 96 tips, Natural 960 ✓ Image: Case of 96 tips, Natural 960 ✓ ✓ ✓ ✓ Image: Case of 96 tips, Natural 960 ✓ ✓ ✓ ✓ ✓ ✓ ✓ ✓ ✓ ✓ ✓ ✓ ✓ ✓						-			F	
Reference Cat No. Length (mm) Description Rty/Case I 851246 50 10 racks of 96 tips, Natural 960 ✓ J 851247 50 10 racks of 96 tips, Natural 960 ✓ K 851248 50 Bulk pack of 1000 tips, Natural 1000 ✓ L W851270 49.6 1 - 200 uL Tip, 7 X 52 mm, Ylw, Bvl, Bulk 1000 ✓ ✓ Microtips, 300 / 350µL M 851270 53 10 racks of 96 tips, Yellow 960 ✓ Microtips, 300 / 350µL N 851181-01 59 300µL - Bulk pack of 1000 tips, Natural 1000 ✓ Microtips, 300 / 350µL N 851181-01 59 300µL - Bulk pack of 1000 tips, Natural 960 ✓ Microtips, 1000µL N 851181-04 59 300µL - 10 racks of 96 tips, Natural 960 ✓ ✓ Microtips, 1000µL P W851272 75.9 350µL - 10 racks of 96 tips, Natural 960 ✓ ✓ Microtips, 1000µL R W851276 75.9 1-1000 uL Tip, 10x70mm, Blu, Bvl, RP ✓ ✓	✓	✓	✓	960	IU racks of 96 tips, Natural	54	851179-02	Н		
I 851246 50 10 racks of 96 tips, Natural 960 ✓ J 851247 50 10 racks of 96 tips, Natural 960 ✓ K 851248 50 Bulk pack of 1000 tips, Natural 1000 ✓ L W851270 49.6 1-200 uL Tip, 7 X 52 mm, Ylw, Bvl, Bulk 1000 ✓ ✓ M 851272 53 10 racks of 96 tips, Natural 000 ✓ ✓ M 851272 53 10 racks of 96 tips, Natural 000 ✓ ✓ M 851272 53 10 racks of 96 tips, Natural 000 ✓ ✓ Microtips, 300 / 350µL M 851181-01 59 300µL - Bulk pack of 1000 tips, Natural 00 ✓ ✓ M 851181-02 59 300µL - Bulk pack of 1000 tips, Natural 960 ✓ ✓ Microtips, 1000µL P W851189 59 350µL - Bulk pack of 1000 tips, Natural 960 ✓ ✓ Microtips, 1000µL R W851276 75.9 1-1000 uL Tip, 10x70mm, Blu, Bvl, RPl 1000 ✓ ✓ Microtips, 1000µL				16250	m) Description Oty/C	ath (mm	Cat No. Lor	Poforonco		Microtips, 200µL
J 851247 50 10 racks of 96 tips, Natural 960 ✓ K 851248 50 Bulk pack of 1000 tips, Natural 1000 ✓ L W851270 49.6 1-200 uL Tip, 7 X 52 mm, Ytw, Bvl, Bulk 1000 ✓ ✓ Microtips, 300 / 350µL M 851272 53 10 racks of 96 tips, Yellow 960 ✓ ✓ Microtips, 300 / 350µL N 851181-01 59 300µL - Bulk pack of 1000 tips, Natural 1000 ✓ ✓ Microtips, 300 / 350µL N 851181-01 59 300µL - Bulk pack of 1000 tips, Natural 1000 ✓ ✓ Microtips, 1000µL Q 851181-05 59 350µL - Bulk pack of 1000 tips, Natural 960 ✓ ✓ Microtips, 1000µL Q W851189 59 350µL - Bulk pack of 1000 tips, Natural 960 ✓ ✓ Microtips, 1000µL R W851275 75.9 1-1000 uL Tip, 10 X70mm, Blu, Bvl, Bvl, Bvl ✓ ✓ Microtips, 1000µL R W851180-01 88 Individually wrapped, Natural 1000 ✓ ✓			\checkmark							
K 851248 50 Bulk pack of 1000 tips, Natural 1000 ✓ ✓ L W851270 49.6 1 - 200 uL Tip, 7 X 52 mm, YLw, Bvl, Bulk 1000 ✓ ✓ M 851272 53 10 racks of 96 tips, Yellow 960 ✓ ✓ Microtips, 300 / 350µL K Keference Cat No. Length (mm) Description Oty/Case ✓ Microtips, 300 / 350µL N 851181-01 59 300µL - Bulk pack of 1000 tips, Natural 1000 ✓ ✓ Microtips, 1000µL 0 851181-04 59 300µL - Dulk pack of 1000 tips, Natural 960 ✓ ✓ Microtips, 1000µL 0 851181-05 59 350µL - Bulk pack of 1000 tips, Natural 960 ✓ ✓ Microtips, 1000µL Q W851189 59 350µL - 10 racks of 96 tips, Natural 960 ✓ ✓ Microtips, 1000µL R W851276 75.9 1-1000 uL Tip, 10x70mm, Blu, Bvl, Bulk 1000 ✓ ✓ Microtips, 1000µL T 851180-01 88 Individually wrapped, Natural 1000 ✓ ✓	\checkmark									
L W851270 49.6 1 - 200 uL Tip, 7 X 52 mm, Ylw, Bvl, Bulk 1000 ✓ ✓ M 851272 53 10 racks of 96 tips, Yellow 960 ✓ ✓ Microtips, 300 / 350µL Keference Cat No. Length (mm) Description 0ty/Case ✓ ✓ M 851181-01 59 300µL - Bulk pack of 1000 tips, Natural 1000 ✓ ✓ ✓ M 851181-04 59 350µL - Bulk pack of 1000 tips, Natural 960 ✓ ✓ ✓ M 851181-04 59 350µL - Bulk pack of 1000 tips, Natural 960 ✓ ✓ ✓ Microtips, 1000µL P W851170 59 350µL - Bulk pack of 1000 tips, Natural 960 ✓ ✓ Microtips, 1000µL R W851274 75.9 1-1000 uL Tip, 10X70mm, Blu, Bvl, Bulk 1000 ✓ ✓ ✓ M W851270 75.9 1-1000 uL Tip, 10X70mm, Blu, Bvl, RP 1000 ✓ ✓ ✓ Microtips, 2, 5, 10mL U 851180-02 88 10 racks of 100 tips, Natural 1000 ✓ ✓ ✓ ✓	•		•							
M 851272 53 10 racks of 96 tips, Yellow 960 ✓ Image: Construction of the constructio	\checkmark									d
Microtips, 300 / 350µL Reference Cat No. Length (mm) Description Qty/Case Image: Control or control o	▼ ✓									
Microtips, 1000µL Reference Cat No. Length (mm) Description Qty/Case Performance Image: Imag	✓	✓ ✓	✓ ✓	l 1000 960 l 1000	300μL - Bulk pack of 1000 tips, Natural 300μL -10 racks of 96 tips, Natural 350μL - Bulk pack of 1000 tips, Natural	59 59 59	851181-01 851181-04 W851189	N O P		
T 851180-01 88 Individually wrapped, Natural 1000 ✓ ✓ U 851180-02 88 10 racks of 100 tips, Natural 1000 ✓ ✓ Macrotips, 2, 5, 10mL Reference Cat No. Length (mm) Description Qty/Case V	✓		✓	/Case	n) Description Qty/C	ngth (mm	Cat No. Ler	Reference		
Macrotips, 2, 5, 10mL Cat No. Length (mm) Description Qty/Case	\checkmark		\checkmark	P 1000	1-1000 uL Tip, 10 X 70mm, Blu, Bvl, RP	75.9	W851275	S		et.
Macrotips, 2, 5, 10mL Reference Cat No. Length (mm) Description Qty/Case	\checkmark	\checkmark	\checkmark	1000	Individually wrapped, Natural	88	851180-01	Т		
Reference Cat No. Length (mm) Description Qty/Case	\checkmark	\checkmark	✓	1000	10 racks of 100 tips, Natural	88	851180-02	U		
V 851355 115 2mL - Bulk pack of 250 tips, Natural 250 W 851358 150 10mL - Bulk pack of 100 tips, Natural 100 W835150 Autoclaving Box for 24 - 10mL tips 4				250 100	2mL - Bulk pack of 250 tips, Natural 10mL - Bulk pack of 100 tips, Natural	115	851355 851358	V		
X1 W851362 123 5mL - 2 packs of 250 tips, Natural* 500						123		X1		
Y1 W851363 123 5mL - 2 packs of 250 tips, Natural* 100					· ·					

ree

 $^{1)}$ 5mL tip used for 2mL unit up to serial number 17091050 - *Graduated

Cat. No.	Model	Volume	Tip Ref.	Cat. No.	Model	Volume	Tip Ref.
851160	822	0.2-2µL	A,B,E,F,G	W810310-XS	826	10-100µL	H,I,J,K,L,M,N,O
851162	822	1-10µL	A,B,E,F,G	W810312	825	20-200µL	I,J,K,L,M,N,O
851163	822	2-20µL	I,J,K,L,M,N,O	W810312-XS	826	20-200µL	I,J,K,L,M,N,O
851164	822	10-100µL	H,I,J,K,L,M,N,O	W810314	825	100- 1000µL	R,S,T,U
851166	822	20-200µL	I,J,K,L,M,N,O			100-	
851168	822	100- 1000µL	R,S,T,U	W810314-XS	826	1000- 1000µL	R,S,T,U
851183-2	852	10-100µL	H,I,J,K,L,M,N,O	W810315	835	0.2-2mL	V,X,Y
851184-2	852	10-100µL	H,I,J,K,L,M,N,O	W810316	835	0.5-5mL	X,Y
851187-2	852	20-200µL	I,J,K,L,M,N,O	W810318	835	1-10mL	W
851188-2	852	20-200µL	I,J,K,L,M,N,O	W810600	855	0.5-10µL	A,B,E,F,G
851206	815	10YµL	I,J,K,L,M,N,O	W810602	855	5-50µL	H,I,J,K,L,M,N,O
851340	832	0.2-2mL	V	W810603	855	20-200µL	I,J,K,L,M,N,O
851343	810	0.1 & 1mL	AA	W810604	855	40-350µL	N,O,P,Q
851345	832	1-10mL	W	W810606	855	0.5-10µL	A,B,E,F,G
851350	831	5mL	X, Y	W810608	855	5-50µL	H,I,J,K,L,M,N,O
W810000	815	1µL	A,B,E,F,G	W810609	855	20-200µL	I,J,K,L,M,N,O
W810002	815	5µL	A,B,E,F,G	W810610	855	40-350µL	N,O,P,Q
W810002	815	10µL	A,B,E,F,G	W851180-2	852	1-10µL	A,B,E,F,G
W810006	815	15µL	I,J,K,L,M,N,O	W810900	925	0.5-10µL	A,B,E,F,G
W810008	815	20µL	I,J,K,L,M,N,O	W810902	925	2.5-50µL	H,I,J,K,L,M,N,O
W810010	815	25µL	H,I,J,K,L,M,N,O	W810916	935	0.25-5mL	X,Y
W810012	815	30µL	H,I,J,K,L,M,N,O	W810916-A	935	0.25-5mL	X,Y
W810013	815	32µL	H,I,J,K,L,M,N,O	W810918	935	0.5-10mL	W
W810014	815	40µL	H,I,J,K,L,M,N,O	W810918-A	935	0.5-10mL	W
W810016	815	50µL	H,I,J,K,L,M,N,O	W810924	955	0.5-10µL	A,B,E,F,G
W810018	815	60µL	H,I,J,K,L,M,N,O	W810924-A	955	0.5-10µL	A,B,E,F,G
W810020	815	70µL	H,I,J,K,L,M,N,O	W810926	955	2.5-50µL	H,I,J,K,L,M,N,O
W810022	815	75µL	H,I,J,K,L,M,N,O	W810926-A	955	2.5-50µL	H,I,J,K,L,M,N,O
W810024	815	80µL	H,I,J,K,L,M,N,O	W810930	955	0.5-10µL	A,B,E,F,G
W810026	815	90µL	H,I,J,K,L,M,N,O	W810930-A	955	0.5-10µL	A,B,E,F,G
W810028	815	100µL	H,I,J,K,L,M,N,O	W810932	955	2.5-50µL	H,I,J,K,L,M,N,O
W810030	815	120µL	I,J,K,L,M,N,O	W810932-A	955	2.5-50µL	H,I,J,K,L,M,N,O
W810032	815	150µL	I,J,K,L,M,N,O	W810934	955	20-350µL	N,O,P,Q
W810034	815	200µL	I,J,K,L,M,N,O	W810934-A	955	20-350µL	N,O,P,Q
W810036	815	250µL	R,S,T,U	W820015	925	0.5-10µL	A,B,E,F,G
W810038	815	300µL	R,S,T,U	W820016	925	2.5-50µL	H,I,J,K,L,M,N,O
W810040	815	400µL	R,S,T,U	W820017	925	10-200µL	I,J,K,L,M,N,O
W810042	815	500µL	R,S,T,U	W820024	935	0.25-5mL	X,Y
W810044	815	600µL	R,S,T,U	W820025	935	0.5-10mL	W
W810046	815	700µL	R,S,T,U	W820026	955	0.5-10µL	A,B,E,F,G
W810048	815	750µL	R,S,T,U	W820027	955	2.5-50µL	H,I,J,K,L,M,N,O
W810050	815	800µL	R,S,T,U	W820028	955	20-350µL	N,O,P,Q
W810052	815	900µL	R,S,T,U	W820029	955	0.5-10µL	A,B,E,F,G
W810054	815	1000µL	R,S,T,U	W820030	955	2.5-50µL	H,I,J,K,L,M,N,O
W810056	835F	2mL	V,X,Y	W820031	955	20-350µL	N,O,P,Q
W810058	835F	2.5mL	X,Y	W870012	926	0.1-2µL	A,B,E,F,G
W810060	835F	5mL	X,Y	W870014	926	0.5-10µL	A,B,E,F,G
W810062	835F	10mL	W	W870016	926	0.5-10YµL	I,J,K,L,M,N,O
W810300	825	0.2-2µL	A,B,E,F,G	W870018	926	1-20µL	I,J,K,L,M,N,O
W810300-XS	826	0.2-2µL	A,B,E,F,G	W870020	926	2.5-50µL	H,I,J,K,L,M,N,O
W810302	825	0.5-10µL	A,B,E,F,G	W870022	926	5-100µL	H,I,J,K,L,M,N,O
W810302-XS	826	0.5-10µL	A,B,E,F,G	W870024	926	10-200µL	I,J,K,L,M,N,O
W810304	825	1-10YµL	I,J,K,L,M,N,O	W870026	926	50-1000µL	R,S,T,U
W810304-XS	826	1-10YµL	I,J,K,L,M,N,O	W870112	926	0.1-2µL	A,B,E,F,G
W810306	825	2-20µL	I,J,K,L,M,N,O	W870114	926	0.5-10µL	A,B,E,F,G
W810306-XS	826	2-20µL	I,J,K,L,M,N,O	W870116	926	0.5-10YµL	I,J,K,L,M,N,O
W810308	825	5-50µL	H,I,J,K,L,M,N,O	W870118	926	1-20µL	I,J,K,L,M,N,O
	826	5-50µL	H,I,J,K,L,M,N,O	W870120	926	2.5-50µL	H,I,J,K,L,M,N,O
W810308-XS	020		11,1,3,11,∟,14,14,0	W870122	926	5-100µL	H,I,J,K,L,M,N,O

	M		T' D (
Cat. No.	Model	Volume	Tip Ref.
W870126	926	50-1000µL	R,S,T,U
W870128	936	0.1-2mL	V,X,Y
W870130	936	0.25-5mL	X,Y
W870132	936	0.5-10mL	W
W870134	956	0.5-10µL	A,B,E,F,G
W870136	956	2.5-50µL	H,I,J,K,L,M,N,O
W870138	956	10-200µL	I,J,K,L,M,N,O
W870140	956	20-350µL	N,O,P,Q
W870142	956	0.5-10µL	A,B,E,F,G
W870144	956	2.5-50µL	H,I,J,K,L,M,N,O
W870146	956	10-200µL	I,J,K,L,M,N,O
W870148	956	20-350µL	N,O,P,Q
W870902	926	0.1-2µL	A,B,E,F,G
W870902-A	926	0.1-2µL	A,B,E,F,G
W870904	926	0.5-10µL	A,B,E,F,G
W870904-A	926	0.5-10µL	A,B,E,F,G
W870906	926	0.5-10YµL	I,J,K,L,M,N,O
W870906-A	926	0.5-10YµL	I,J,K,L,M,N,O
W870908	926	1-20µL	I,J,K,L,M,N,O
W870908-A	926	1-20µL	I,J,K,L,M,N,O
W870910	926	2.5-50µL	H,I,J,K,L,M,N,O
W870910-A	926	2.5-50µL	H,I,J,K,L,M,N,O
W870912	926	5-100µL	H,I,J,K,L,M,N,O
W870912-A	926	5-100µL	H,I,J,K,L,M,N,O
W870914	926	10-200µL	I,J,K,L,M,N,O
W870914-A	926	10-200µL	I,J,K,L,M,N,O
W870916	926	50-1000µL	R,S,T,U
W870916-A	926	50-1000µL	R,S,T,U
W870918	936	0.1-2mL	V,X,Y
W870918-A	936	0.1-2mL	V,X,Y
W870920	936	0.25-5mL	X,Y
W870920-A	936	0.25-5mL	X,Y
W870922	936	0.5-10mL	W
W870922-A	936	0.5-10mL	W
W870924	956	0.5-10µL	A,B,E,F,G
W870924-A	956	0.5-10µL	A,B,E,F,G
W870924 /	956	2.5-50µL	H,I,J,K,L,M,N,O
W870926-A	956	2.5-50µL	H,I,J,K,L,M,N,O
W870928	956	10-200µL	I,J,K,L,M,N,O
W870928-A	956	10-200µL	I,J,K,L,M,N,O
W870928-A	956	20-350µL	N,O,P,Q
W870930-A	956	20-350µL	N,O,P,Q
W870930-A	956	0.5-10µL	A,B,E,F,G
W870932-A	956	0.5-10µL	A,B,E,F,G
W870934			
	956	2.5-50µL	H,I,J,K,L,M,N,O
W870934-A	956	2.5-50µL	H,I,J,K,L,M,N,O
W870936	956	10-200µL	I,J,K,L,M,N,O
W870936-A	956	10-200µL	I,J,K,L,M,N,O
W870938	956	20-350µL	N,O,P,Q
W870938-A	956	20-350µL	N,O,P,Q



How To Use a Pipette

Abstract

Pipettors are precision tools that, when used properly, will provide years of trouble-free service. However, many users do not receive training to use this common laboratory utensil.

Procedure

Socorex[®] Pipettors are precision tools that will help you efficiently perform your research and testing tasks. Like any tools, your pipettor should be used and stored with care to provide the best possible results.

The information below applies to Socorex Pipettors as well as other manufacturers' pipettors. All air displacement pipettors work on the same principle. A plunger is used to displace air- when the plunger is returned to its initial position (upper stop), it creates a vacuum that is used to draw liquid into the disposable tip. The pipette is calibrated such that the vacuum draws a volume of water as indicated on the volume setting. Liquids lighter than water are pulled further into the tip, so these liquids will pipette to a larger volume. Similarly, liquids heavier than water pipette to a lesser volume. In the case of either lighter or heavier liquids, compared with water, the volume dispensed will be different than that indicated on the pipettor. Pushing the plunger pushes air, which then pushes on the liquid in the tip, which is dispensed.

It is important that you use approved tips with your pipettors to assure accuracy. Using unapproved tips may lead to inconsistent results.

Normal Pipetting

- 1. Fit the tip, set the volume (variable pipettors only) and press down the plunger to the first stop (metering stroke) with your thumb. Immerse the tip 2-3mm in the sample while holding the pipettor vertically.
- 2. Slowly retract the pipetting plunger while watching the liquid fill the tip. You should not observe bubbles or turbulence, which indicate gasses being pulled from the liquid. These gasses affect the vacuum that draws the liquid, reducing the amount of liquid aspirated into the pipet tip.
- 3. When the pipetting plunger has been retracted to its upper stop, remove your thumb as the absence of pressure increases the precision of the pipettor. Slowly withdraw the pipettor from the liquid. Wipe any drops on the outside of the tip on the wall of the vessel you are drawing liquid from.
- 4. To dispense the liquid, hold the tip against the side of the receiving container at a slight angle. Use your thumb to push down the pipetting plunger to the first stop, and hold it for one second. After one second, push the button to the second stop. Pushing to the second stop blows out any liquid left in the tip.

For work with volatile solvents, such as methanol, you may perform this procedure on a "dummy" sample to saturate the system with vapor. This may improve accuracy, as pre-saturating the air will reduce the tendency to "blow out" the liquid before you are ready to dispense the sample. You should saturate the tip in this fashion every time you change tips.

Reverse Pipetting

Reverse pipetting is used to aspirate an additional volume of liquid. This technique is useful when working with thick, viscous liquids. This is also useful for volatile solvents.

- 1. Press the pipetting plunger with your thumb to the second stop. This is different from the procedure listed for normal pipetting.
- 2. Holding the pipettor vertically, slowly retract the plunger to its upper stop. Wait for the liquid to properly fill the tip. With viscous liquids, this will take longer than when pipetting water. A larger amount of liquid will be aspirated than normal operation since the plunger was pushed to the second stop
- 3. When dispensing, push the plunger only as far as the first stop. Wipe any liquid hanging on the tip on the side of the receiving container. Any remaining liquid will be discarded with the tip.

Working Position

When aspirating the sample, the pipettor must be held vertically, or else too much liquid will be drawn in. Tilting the pipettor by 30 degrees causes nearly 1% more liquid to be drawn!

When dispensing the sample, the tip should be held at an angle against the container to draw out the liquid in the tip. Under normal pipetting operations, analytical chemists will recognize the pipettor as a "to contain" pipettor.

When aspirating the sample, the tip should generally be immersed to 2-3mm. Placing the tip deeper into the sample allows pressure from the liquid to help push the sample into the tip, reducing accuracy.

Working Conditions

Under ideal conditions, the sample should have the same temperature used to calibrate the pipettor. Cold liquids are denser than warm liquids. If the pipettor was calibrated at room temperature, but used in a cold-room, smaller samples than expected would be dispensed.

Storage

Pipettors should be stored in an appropriate rack or stand. This reduces the risk of scratching or damaging the nose cone. Damage to the nose cone could result in a poor seal to the pipet tip, which will reduce accuracy.

Testing & Calibration

You should periodically check the operation of your pipettor by checking its calibration. Socorex air-displacement pipettors are warranted for calibration for 2 years. Under modern quality management such as GLP / GMP, ISO-9000 or regulatory requirements, you should test your pipettors' calibration. If a pipettor is dropped, or you suspect any type of damage, you should check the calibration.

Testing is generally performed gravimetrically, using an analytical balance. Calibration is usually done at room temperature, away from drafts or direct sunlight. The actual calibration details vary between pipettors and are listed in the instructions.

Smartie Caps - Color Coding for Easy Identification



All Acura^{*} pipettes have color-coded button caps for individual, lab or department identifications. Pick among 14 colors or choose the smartie mix for other color combinations.

Cat. No.		Color	Cat. No.		Color			
Smarties B	utton Ca	ps (6/pack)						
W820000	0	White	W820007	\bigcirc	Rose			
W820001	0	Grey	W820008	•	Pink			
W820002	0	Vanilla	W820009		Purple			
W820003	0	Lemon	W820010	0	Ice Blue			
W820004	0	Yellow	W820011	•	Blue			
W820005	0	Orange	W820012	0	Mint			
W820006	•	Red	W820013		Green			
Smartin Assartment (1/ /nack)								

Smartie Assortment (14/pack) W820014 Assorted

4 Assorted colors (one of each above)

Nozzle Filters for Macropipettes



Add protection against liquid overfill or pipette contamination. Filters are interchangeable, non-sterile and non-autoclavable. Fits Socorex macro

interchang			Socorex macro
Cat. No.	Fits	Material	Qty / Bag
851341	Calibra® <i>manual</i> 832, 2mL	Cellulose	250
W851342	Acura® <i>manual</i> 835, 2 and 5mL	PP fibers	250
	Acura [®] <i>electro</i> 935, 5mL		
851346	Calibra [®] <i>digital</i> 832, 10mL	PP fibers	100
	Acura® <i>electro</i> 935, 10mL		
	Acura® <i>manual</i> 835, 10mL		

Pasteur Pipette Adapter



PVDF adapter fits pipette nozzle to accommodate standard glass Pasteur pipettes. The adapter has two FPM 0-rings guaranteeing proper holding and tightness of standard glass 2mL Pasteur Pipettes.

Cat. No.	Description	Qty / Pack
W820125	For model 832 and 835, 2mL	1
W820023	For model 835, 5mL	1

Disposable Glass Pasteur Pipettes

Cat. No. 0	verall Length (mm)	Tip Length (mm)	Body Length (mm)	Shelf Pack	Qty / Case
W357331	150	45	101	250	1000
W357335	5 230	108	120	250	1000

Twister[™] Pipette Stand, Model 336



Cat. No.	Color	Qty / Pack
W870152	Blue	1
W870154	Green	1
W870156	Orange	1
W870158	Grey	1
W870160	Red	1
W870162	White	1
W870164	Yellow	1

Work Stations, Models 337 & 340



ition, Model 337	
Ice blue	1
Mint green	1
Vanilla yellow	1
Pastel rose	1
Light grey	1
el 340	
Light grey	1
	Ice blue Mint green Vanilla yellow Pastel rose Light grey 1340

Shelf Pipette Holder, Model 332



Cat. No.	Color	Qty / Pack
Shelf Pipette Holder	r, Model 332	
W844131	Transparent blue	1
W844132	Transparent blue	4

Silicone Grease for manual Pipettes

Cat. No.	at. No. Description	
W810624	1 gram Tube	5
W810626	10 gram Tube	1

Acurex[™] compact 501 Low Profile Dispensers

Compact dispensers for safe reagent handling, adapted to refrigerator storage as well as water bath heating. Dosing mechanism entirely protected inside reservoir. Manufactured and tested to fully comply with the latest regulations on instrument safety and precision. Volumes range from 0.2 to 30mL.

Product Advantages

- Integrated dosing mechanism
- Simple, robust construction
- Retractable graduated column reduces instrument height
- Fluid path materials excluding any metal
- Choice of four reservoir sizes
- Fully autoclavable at 121°C/250 °F
- Two-year warranty



For Chemical Compatibility see page 137.





Space Saving Low Profile 12

The graduated column is retractable for height reduction, making the dispenser ideal for storage in refrigerators.

Glass Reservoir 3

Amber glass offers optimal light protection.

844060	0.2 - 2mL	0.1mL	< 0.5 %	< 0.35 %	< 0.1 %	250mL
W844055	0.2 - 2mL	0.1mL	< 0.5 %	< 0.35 %	< 0.1 %	1000mL
W844056	0.2 - 2mL	0.1mL	< 0.5 %	< 0.35 %	< 0.1 %	2000mL
844062	0.4 - 5mL	0.2mL	< 0.5 % 1)	< 0.35 %	< 0.1 %	500mL
W844057	0.4 - 5mL	0.2mL	< 0.5 % 1)	< 0.35 %	< 0.1 %	1000mL
W844058	0.4 - 5mL	0.2mL	< 0.5 % 1)	< 0.35 %	< 0.1 %	2000mL
844064	1 - 10mL	0.2mL	< 0.5 %	< 0.35 %	< 0.1 %	1000mL
W844059	1 - 10mL	0.2mL	< 0.5 %	< 0.35 %	< 0.1 %	2000mL
844068	1 - 30mL	1.0mL	< 0.5 % 2)	< 0.35 %	< 0.1 %	2000mL

Performance values obtained with double-distilled water at constant temperature (± 0.5°C) comprised between 20 and 25°C in accordance with ISO 8655. $^{\rm 11}$ at 0.5mL $^{\rm 21}$ at 3mL

Autoclavable Extension Tubing 4

PTFE Jet-Pen $^{\rm M}$ and tubing help dispense into vessels with maximum comfort within a 60 cm distance. For 1 and 2L reservoirs (Cat. No. W844070).

Chemically Inert Materials

All parts in contact with the liquid are made from chemically inert materials:

Parts	Materials
Valve	Pyrex [®] Glass and Synthetic Ruby
Barrel	Neutral Glass
Plunger	PTFE Coated Glass
Reservoir	Amber Glass
Delivery jet and union	PVDF / FEP / PFA

Acurex[™] 501 Accessories

Cat. No.	Description	Bottle Taper Size	Qty	
W844070	PTFE Jet Pen™ Extension Tubing	_	1	
844082	Replacement 250mL Amber Glass R	eservoir 34/22	1	
844086	Replacement 1000mL Amber Glass Reservoir60 / 46			
844088	Replacement 2000mL Amber Glass I	Reservoir60 / 46	1	

Calibrex[™] universal 520 Bottle Top Dispensers

Designed for performance handling of liquids from a large variety of bottles and flasks, the Calibrex[™] dispensers combine the latest in dosing technology, high-tech materials and ergonomic design. They are manufactured and tested to fully comply with current safety regulations. Three color-coded 520-models with adjustable volumes are available, with ranges of 0.25 - 2mL, 1 - 5mL and 1 - 10mL. Fixed volume dispensers are also available; please contact WHEATON Customer Service.

Product Advantages

- Superior chemical resistance
- Long lasting performance stability
- Simple construction no tool for disassembling
- Instant volume setting
- In-lab calibration
- Autoclavable at 121°C/250°F fully assembled
- Two-year warranty



For Chemical Compatibility see page 137.









CALIBREX 520

5 ml

X

SOCOB

520

0.25 - 2mL

1 - 5mL

1 - 10mL





In-Lab Calibration 😏

 ${\sf Calibrex}^{\tt \tiny M}$ dispensers are factory calibrated and can be easily recalibrated by means of a dedicated adjustment screw.

Easy Maintenance 6

Disassembling / reassembling is facilitated by the limited number of wellconnected parts, no tool needed.

Easy Digital Volume Setting **1**2 Fast and precise volume adjustment. Efficient click-stop mechanism

prevents unwanted alteration. Large display is easy to read; the window adjusts to desired side of instrument body. Each step on the cylindrical cam is pre-calibrated and corresponds to one division on the volume adjustment scale.

Optimized Working Position 3

The instrument rotates 360° for adequate positioning on top of the bottle.

Air Filter 🕘

Air inlet can be enlarged to receive a membrane filter, if airborne contamination is a concern.

Performance and Ordering Information - Calibrex[™] 520

Calibrex[™] 520 dispensers have a 32mm base thread and also fits GPI thread sizes 33-400 and 33-430. They come with three adapters (28, 40, 45mm) and feed tube 300mm.

			In	Inaccuracy (E%)			recision (C	CV%)
Cat. No.	Volume	Division	Min. Vol.	Mid. Vol.	Max. Vol.	Min. Vol.	Mid. Vol.	Max. Vol.
844000	0.25 - 2mL	0.05mL	< ± 3.0 %	< ± 1.8 %	$< \pm 0.6$ %	< 0.5 %	< 0.35 %	< 0.1 %
844002	1 - 5mL	0.1mL	< ± 2.0 %	< ± 1.3 %	$<\pm$ 0.6 %	< 0.5 %	< 0.35 %	< 0.1 %
844004	1 - 10mL	0.25mL	< ± 1.5 %	< ± 1.1 %	< ± 0.6 %	< 0.5 %	< 0.35 %	< 0.1 %

*Specify desired fixed volume within instrument range when ordering.

Performance values obtained with double-distilled water at constant temperature (\pm 0.5°C) comprised between 20 and 25°C in accordance with ISO 8655.

Superior Material Selection

Special attention is paid to component materials, providing for long instrument life. Parts coming in contact with the liquid flow are chemically inert.

Parts	Material
Feed Ttube	PTFE
Intake Valve	Ceramic
Valve Balls	Pyrex® Glass
Valve Spring	Platinum-iridium
Barrel	Borosilicate Glass
Barrel Plate / Base	PTFE
Plunger	Glass with PFA Coating
Outlet Valve	Ceramic
Body	ETFE
Delivery Jet Assembly	PTFE / ETFE



1<u>34</u>

Calibrex[™] organo 525 / solutae 530 Bottle Top Dispensers

This new generation of Socorex[®] Bottle Top Dispensers is intended for the safe and reproducible liquid distribution of volumes up to 25, 50 and 100mL. The Calibrex[™] organo 525 includes a ground glass plunger, best suited for organics, non-crystallizing acid and base solutions. The Calibrex[™] solutae 530 has a PFA coated plunger preventing the plunger and barrel from seizing together. This enables trouble free distribution of salt solutions, weak and strong acids, as well as bases.

Product Advantages

- Selection between organo and solutae models for best chemical resistance
- Permanent fluid path visibility
- Integrated calibration system
- Choice of adjustment button with each unit
- Long lasting performance stability
- Autoclavable at 121°C / 250°F fully assembled
- Two year warranty





100 ml

Choice of Setting Buttons

Spring loaded sliding cursor **1** softly moves up and down scale and precisely stops at desired graduation. Alternative classical screw button **2** supplied with each dispenser for easy exchange.

Color Coding

Yellow for *organo* model best suited for organics, non-crystallizing acid and base solutions. Red for *solutae* model enabling trouble-free distribution of salt solutions, weak and strong acids, as well as bases.

Easy in-lab Calibration 3

Mechanism with integrated key located under plunger cap. Engraved instructions for fast and correct setting. Access protected by seal sticker.

For Chemical Compatibility see page 137.

Performance and ordering information – Calibrex[™] 525 and 530

Supplied with 45 mm base thread, 120mm delivery jet and stopper, 350mm feed tube, alternative screw-type volume setting button, three bottle neck adapters (32, 38 and 40mm), QC certificate and operating instructions.

Cat. N	0.			lr	naccuracy (E%)	Im	precision (CV	%)
525 organo	530 <i>solutae</i>	Volume	Division	Min. Vol.	Mid. Vol.	Max. Vol.	Min. Vol.	Mid. Vol.	Max. Vol.
W845000	W845016	0.1 - 1mL	0.02mL	< ± 3.0 %	< ± 1.8 %	< ± 0.6 %	< 1.2 %	< 0.70 %	< 0.17 %
W845002	W845018	0.25 - 2.5mL	0.05mL	< ± 2.7 %	< ± 1.6 %	< ± 0.6 %	< 0.9 %	< 0.55 %	< 0.17 %
W845004	W845020	0.5 - 5mL	0.1mL	< ± 2.0 %	< ± 1.3 %	< ± 0.6 %	< 0.5 %	< 0.35 %	< 0.10 %
W845006	W845022	1 - 10mL	0.2mL	< ± 1.5 %	< ± 1.2 %	$< \pm 0.6$ %	< 0.5 %	< 0.35 %	< 0.10 %
W844090	W844102	2.5 - 25mL	0.5mL	< ± 1.5 %	< ± 1.1 %	< ± 0.6 %	< 0.5 %	< 0.35 %	< 0.10 %
W844092	W844104	5 - 50mL	1.0mL	< ± 1.5 %	< ± 1.1 %	< ± 0.6 %	< 0.5 %	< 0.35 %	< 0.10 %
W844094	W844106	10 - 100mL	1.0mL	< ± 1.5 %	< ± 1.1 %	< ± 0.6 %	< 0.5 %	< 0.35 %	< 0.10 %
With Flow Contr	ol Stopcock								
W845008	W845024	0.1 - 1mL	0.02mL	< ± 3.0 %	<±1.8 %	< ± 0.6 %	< 1.2 %	< 0.70 %	< 0.17 %
W845010	W845026	0.25 - 2.5mL	0.05mL	< ± 2.7 %	< ± 1.6 %	< ± 0.6 %	< 0.9 %	< 0.55 %	< 0.17 %
W845012	W845028	0.5 - 5mL	0.1mL	< ± 2.0 %	< ± 1.3 %	< ± 0.6 %	< 0.5 %	< 0.35 %	< 0.10 %
W845014	W845030	1 - 10mL	0.2mL	< ± 1.5 %	< ± 1.2 %	< ± 0.6 %	< 0.5 %	< 0.35 %	< 0.10 %
W844096	W844108	2.5 - 25mL	0.5mL	< ± 1.5 %	< ± 1.1 %	< ± 0.6 %	< 0.5 %	< 0.35 %	< 0.10 %
W844098	W844110	5 - 50mL	1.0mL	< ± 1.5 %	< ± 1.1 %	< ± 0.6 %	< 0.5 %	< 0.35 %	< 0.10 %
W844100	W844112	10 - 100mL	1.0mL	< ± 1.5 %	< ± 1.1 %	< ± 0.6 %	< 0.5 %	< 0.35 %	< 0.10 %

Calibration safety seal sticker Integrated calibration key under cap ALIBREX 53 100 ml Color coding by model Dual graduation Screw-type volume Volume adjustment adjustment button slidina curser (interchangeable, as alternative) 525 / 530 2.5 - 25mL 5 - 50mL 10 - 100mL Ground glass plunger PFA coated plunger Disassembling nut no tool needed Transparent sleeve Flow control stopcocl Air inlet, connectio Liquid viewing wind for filter



Material Selection

Parts in contact with liquid flow are chemically inert, providing for stability and long instrument life.

Parts	525 organo	530 solutae			
Feed Tube	FEP				
Valve	Cera	amic			
Valve Balls	Ceramic				
Valve Springs	Platinium-iridium				
Valve Plate	PTFE				
Barrel	Borosilic	ate glass			
Plunger	Ground glass	PFA coated glass			
Body	ETFE				
Delivery Jet	FEP/ PCTFE				
Stopper	ETFE				

*Performance values obtained by a smooth and steady pace movement, with bidest. water at constant temperature (± 0.5°C) comprised between 20°C and 25°C, according to EN ISO 8655. Omission to untighten connecting body ring before autoclaving, and/or over-tightening ring when dispensing, may reduce performance.

Calibrex[™] Accessories

Work Stations



Dispenser Stability Stand holds dispenser up to 50mL, when screwed on small-size bottles.



Bulk Container Aspiration

Work station facilitates liquid intake from drum or other remote container (< 10m distance, < 2m elevation).

Ordering Information

Cat. No.	Description	Qty / Pack
W832026	Stand for Calibrex 520 Dispensers*	1
W832028	Stand for remote liquid intake, Calibrex 520*	1
W832030	Stand for remote liquid intake, Calibrex 535, 530*	1
W844136	Stand for Calibrex 525, 530 Dispensers*	1

* Dispenser and feed tube not included, to be ordered separately

Delivery Jets

Cat. No.	Description	Qty / Pack
W844116	Standard Length (120cm) Delivery Jet for 25mL Calibrex 525, 530 Dispensers	1
W844118	Standard Length (120cm) Delivery Jet for 50 & 100mL Calibrex 525, 530 Dispensers	1
W844120	Extended Length (150cm) Delivery Jet for 25mL Calibrex 525, 530 Dispensers	1
W844122	Extended Length (150cm) Delivery Jet for 50 & 100mL Calibrex 525, 530 Dispensers	1



Extension Tubing

Autoclavable PTFE delivery Jet-Pen[™] and extension tubing help dispense into vessels with maximum comfort within a 60cm distance. Fits Calibrex[™] Model 520 dispenser up to 20mL. Also fits Calibrex Models 525 / 530.

Feed Tubing

Each Calibrex^{\mathbb{M}} digital dispenser is supplied with one PTFE feed tubing. Spare feed tubings are available either cut to the standard size, or uncut by the meter. The latter is also recommended when aspirating from remote bulk containers.

Cat. No.	Description	Length (mm)	Inside Dia. (mm)
Extension	n and Replacement PTFE Tubing		
844024	Ext. Tubing for Calibrex 520 Dispensers up to 20mL	600	2.2
W844149	Ext. Tubing for Calibrex 525/530 Dispensers, 2.5-25mL	600	2.2
W844150	Ext. Tubing for Calibrex 525/530 Dispensers,		
	5 - 50mL and 10 - 100mL	600	2.2
1051154	Replacement Feed Tubing, 520 All Sizes	300	5
W844124	Replacement Feed Tubing, 525 and 530	350	7
W844126	Replacement Feed Tubing, 525 and 530	1000	7

Reagent Bottles

Large selection of glass and Polyethylene reagent bottles, each supplied with one screw cap. Perfectly adapted with Calibrex™ bottle top dispensers. Corresponding neck adapters supplied with the dispensers.



ase
1
1
1
1
1
1
1
1
1
1
1
1
1
1
1
1
1
-

Bottle-Top Adapters

The 520 model have a 32mm base thread. They come along with three Polypropylene bottle neck adapters in 28, 40, 45mm diameters (Model 520). These adapters and others are available separately.



Cat. No.	Fits Bottle Thread Size (mm)	Qty / Case
Threaded, PP		
W830000	22	1
844032	28	1
W830006	34	1
W830008	36	1
844035	38	1
W830010	40	1
844038	45	1
Threaded, PTFE		
W830014	38	1
W830016	40	1
W830018	45	1
Cat. No.	Fits Bottle Taper Size (mm)	Qty / Case
Tapered, PP		
W830020	19/26	1
W830024	29/32	1
W830026	45/40	1
Tapered, PTFE		
W830029	19/26	1
W830031	24/29	1
W830032	29/32	1



Reagents	501	520	525	530
Acetaldehyde (Ethanal)			А	А
Acetic acid 96%			А	B/2
Acetic acid 100% (glacial)	А	А	B/4	B/2/4
Acetic anhydride	B/4	B/4	B/4	B/4
Acetone (Propanone)	А	B/4	B/4	B/4
Acetonitrile (MECN)	А	А	B/4	B/4
Acetophenone			B/4	B/2/4
Acetyl Chloride			B/4	B/2/4
Acetylacetone			А	А
Acrylic acid			А	А
Acrylonitrile			B/4	B/4
Adipic acid			C/1	А
Allyl alcohol			А	А
Aluminum chloride			C/1	А
Amino acids			C/1	А
Ammonia 20%			B/4	B/4
Ammonia 20-30%			B/4	B/4
Ammonium chloride			C/1	А
Ammonium fluoride			C/1	А
Ammonium hydroxide	А	А		
Ammonium molybdate	А	А	C/1	А
Ammonium sulfate			C/1	А
Amyl alcohol (Pentanol)			А	А
Amyl chloride (Chloropentane)			B/4	B/2/4
Aniline	А	А	А	А
Antimony trichloride	B/2	А		
Ascorbic acid	А	А	C/1	А
n-Amyl acetate			B/4	B/4
Barium chloride			C/1	А
Benzaldehyde	А	А	А	А
Benzene	А	B/4	B/4	B/4
Benzine			А	А
Benzoyl chloride			B/4	B/4
Benzyl alcohol			А	А
Benzyl chloride			B/4	B/4
Bis(2-ethylhexyl) phthalate	А	B/4	B/4	B/4
Boric acid 10%			B/1	А

Reagents	501	520	525	530
Boric acid	А	А		
Bromine	B/2	B/2	C/4	C/2/4
Bromobenzene			B/4	B/4
Bromonaphtalene			А	А
Butanediol			B/1	А
Butanol	А	А	А	А
Butanone (MEK)	А	B/4	B/4	B/4
Butyl acetate	А	А	B/4	B/4
Butyl acrylate	А	А		
Butyl methyl ether			B/4	B/4
Butylamine			B/4	B/4
Butyric acid			B/4	B/4
Calcium carbonate			C/1	B/1
Calcium chloride	B/1	А	C/1	А
Calcium hydroxide			C/1	B/1
Calcium hypochlorite			C/1	B/1
Carbon disulfide	А	А	B/4	B/4
Carbon tetrachloride	А	А	B/4	B/4
Chlorine dioxide			B/4	B/2/4
Chlorine water	C/2/4	B/2/4		
Chloro naphthalene			B/4	B/4
Chloroacetaldehyde 45%			B/1	А
Chloroacetic acid			B/1	А
Chloroacetone			B/4	B/4
Chlorobenzene	А	А	B/4	B/4
Chlorobutane	А	А	B/4	B/4
Chloroethanol	А	А	B/4	B/4
Chloroform	B/4	B/4	B/4	B/4
Nitro-hydrochloric acid (Aqua regia)			B/4	B/2/4
Chloronitric acid 100%	B/2/3	B/3		
Chlorosulfuric acid			B/4	B/4
Chlorosulfuric acid 100%	B/2/3	B/3	B/3/4	B/3/4
Chromic acid 100%	B/2/3	B/3	B/3/4	B/3/4
Chromosulfuric acid 100%	А	А	C/1/3/4	B/2/3/4
Citric acid			B/1	А
Copper fluoride	А	А	C/1	B/1
Copper sulfate			C/1	А

Code explanations (501 / 520)

A = Good resistance

B = Acceptable with limitations

C = Not recommended

1 = Possible crystallisation - blockage (do not let dry plunger/barrel together). 2 = Swell of plunger protection layer, possible peeling.

- 3 = Acid vapours (better resistance with lower concentration). Do not leave instrument on bottle.
- 4 = Risk of softening or discoloration of external parts through vapours. Do not leave instrument on bottle. 5 = Chemical degradation of glass parts (plunger/barrel).

Code explanations (525 / 530)

A = Good resistance

B = Acceptable with limitations

C = Not recommended

1 = Possible crystallisation - blockage or possible coating peeling (do not let dry plunger/barrel together).

2 = Swell of plunger protection layer, possible peeling.

- 3 = Acid vapours (better resistance with lower concentration). Do not leave instrument on bottle.
- 4 = Risk of damage, softening or discoloration of external parts through vapours. Do not leave instrument on bottle.

5 = Chemical degradation of glass parts (plunger/barrel).

A see second of the

to Summer

R Province



Reagents	501	520	525	530
Cresol			B/1	А
Cumene (Isopropylbenzene)			B/4	B/4
Cyanoacrylate	C/1	C/1	C/1	C/1
Cyclohexane	А	А	B/4	B/4
Cyclohexanone	А	А	B/4	B/4
Cyclopentane			B/4	B/4
1,2-Diethylbenzene			B/4	B/4
1,4-Dioxane (Diethylene dioxide)			B/4	B/4
1-Decanol			А	А
Decane			А	А
Di-(2-ethylhexyl) peroxydicarbonate	B/1	B/4	B/4	B/4
Dibenzyl ether			B/4	B/4
Dichloroacetic acid			А	А
Dichlorobenzene			А	А
Dichloroethane	B/4	B/4	А	А
Dichloroethylene			B/4	B/4
Diesel oil (Heating oil)			А	А
Diethanolamine			А	А
Diethylamine			B/4	B/4
Diethylene glycol	А	А	А	А
Diethylether	А	А	B/4	B/4
Dimethyl sulfoxide (DMSO)	А	А	B/1/4	B/4
Dimethylaniline			А	А
Dimethylformamide (DMF)	А	B/4	B/4	B/4
Dioxane /Diethylene dioxide	А	А		
Dioxide chlorine	B/2/4	B/2/4		
Diphenyl ether			B/1/4	B/4
Ethanol	А	А	А	А
Ethanolamine			B/4	B/4
Ether	А	B/4	B/4	B/4
Ethyl acetate	А	А	B/4	B/4
Ethylbenzene			B/4	B/4
Ethylene chloride			B/4	B/4
Ethylene diamine	А	А	А	А
Ethylene glycol	А	А	А	А
Fluoroacetic acid			B/1/4	B/4
Formaldehyde (Formalin)	А	А	А	А
Formamide			А	А
Formic acid	А	А	А	А
Gamma-butyrolactone	А	А	А	А
Gasoline	А	А	B/4	B/4
Glycerin <40%	А	A	А	A
Glycolic acid 50%			B/1	A
Heating oil (Diesel oil)			А	А
Heptane	A	А	А	А
Hexane	А	A	A	A

	9 1			
Reagents	501	520	525	530
Hexanoic acid			B/1	А
Hexanol			A	A
Hydriodic acid			B/4	B/4
Hydrobromic acid			А	A
Hydrochloric acid 20% (HCI)			А	A
Hydrochloric acid 37% (HCI)	B/2/3	А	B/3	B/3
Hydrofluoric acid (HF)	C/5	C/5	C/5	C/5
Hydrogen peroxide	А	А	А	B/2
lodine	А	А	C/1	B/1
lodine bromide	C/2/4	C/2/4	C/4	C/2/4
lodine chloride	C/2/4	C/2/4	C/4	C/2/4
Isoamyl alcohol			А	А
Isobutanol			А	А
Isooctane	А	А	А	А
Isopropanol	А	А	А	А
Isopropyl ether			B/4	B/4
lso-propylamine	А	А	B/4	B/4
Lactic acid	А	А	C/1	А
Liquid ammonia	А	А		
2-Methoxyethanol	А	А	А	А
Methanol	А	А	А	А
Methoxybenzene (Anisol)			B/4	B/4
Methyl benzoate			B/1/4	B/4
Methyl chloride (Chloromethane)	А	А	B/4	B/4
Methyl ethyl ketone (MEK)	А	B/4		
Methyl formate			А	А
Methyl iodide (lodomethane)	А	А	B/4	B/4
Methyl methacrylate (MMA)	А	А	B/4	B/4
Methyl propyl ketone (2-Pentanone)			А	А
Methyl tert-butyl ether			B/4	B/4
Methylene chloride (Dichloromethane) (DCM)	А	B/2/4	B/4	B/2/4
Methylpentanone	B/4	B/4	А	А
Mineral oil (engine oil)			А	A
Monochloroacetic acid			B/1	А
N-Butylamine	B/4	B/4	B/4	B/4
Nitric acid 100%	B/2/3	B/3	C/3/4	C/2/3/4
Nitric acid 30-70%			B/4	B/2/4
Nitric acid dil. <30%	А	А	B/4	B/4
Nitrobenzene			B/4	B/4
Nitromethane	А	B/4	B/4	B/4
N-methyl-2-pyrrolidone (NMP)	А	А	А	А
Octane	А	А	А	А
Octanol	А	А	А	А
Oil (vegetable, animal)	А	А	B/4	B/4
Oil of turpentine			B/4	B/4



Reagents	501	520	525	530
Oleic acid			B/1	А
Oxalic acid	А	А	C/1	А
Pentane	B/4	B/4	B/4	B/4
Peracetic acid			А	А
Perchloric acid 100%	B/2/3	B/3	B/4	B/4
Perchloric acid diluted	А	А	А	А
Perchloroethylene			B/4	B/4
Petrol benzene	А	А		
Petroleum			B/4	B/4
Petroleum ether / spirit	А	А	B/4	B/4
Phenol	А	А	А	А
Phenylethanol			B/4	B/4
Phenylhydrazine	А	А	B/1/4	B/4
Phosphine	А	А		
Phosphoric acid 100%	А	A	А	А
Phosphoric acid 85%			А	А
Piperidine			B/4	B/4
Potassium chloride	B/1	A	C/1	А
Potassium dichromate	А	А	C/1	B/1
Potassium fluoride	C/4/5	C/4/5		
Potassium hydroxide	B/1	B/1	C/1	А
Potassium iodide	А	А	C/1	А
Potassium permanganate	А	А	C/1	B/1
Potassium peroxydisulfate (persulfate)			C/1	B/1
Potassium sulfate			C/1	B/1
Propionic acid (Propanoic acid)			А	А
Propronic acid	А	А		
Propylene glycol (Propane-1,2-diol)			А	А
Propylene oxide	А	А	А	А
Pyric acid (Trinitrophenol)	А	А	B/4	B/4
Pyridine	B/4	B/4	B/4	B/4
Pyruvic acid			B/1	А
Resorcin	B/4	B/4	C/1	А
Salicylaldehyde			А	А
Scintilation fluid			А	А
Silver acetate			C/1	C/1

		Second Second		
Reagents	501	520	525	530
Silver nitrate	А	B/1	C/1	А
Sodium acetate	А	А	C/1	А
Sodium chloride (kitchen salt)	B/1	А	C/1	А
Sodium dichromate			C/1	А
Sodium fluoride			C/1	B/1
Sodium hydroxide 30%			C/1	А
Sodium hydroxide	B/1	B/1		
Sodium hypochlorite	А	А	C/1	B/4
Sodium thiosulfate	А	А	C/1	А
Sulfochromic acid 100%	B/2/3	B/2/3		
Sulfonitric acid 100%	B/2/3	B/2/3	B/3/4	B/2/3/4
Sulfur dioxide	B/4	B/4	B/4	B/4
Sulfuric acid 100%	B/2/3	B/2		
Sulfuric acid 98%			B/4	B/2/4
1,1,2-Trichlortrifluoroethane	B/4	B/4	B/4	B/4
Tartaric acid			C/1	А
Terebentine oil	А	А		
Tetrachlorethylene	B/4	B/4	B/4	B/4
Tetrahydrofuran (THF)	B/2/4	B/2/4	B/4	B/2/4
Tetramethylammonium hydroxide			C/1/4	B/4
Tetramin	А	А		
Toluene	А	B/4	B/4	B/4
Trichlorethylene	B/4	B/4	B/4	B/4
Trichloroacetic acid	А	А	B/1/4	B/4
Trichlorobenzene			B/4	B/4
Trichloroethane			B/4	B/4
Trichloromethane (Chloroform)	B/4	B/4	B/4	B/4
Triethanolamine			А	А
Triethylene glycol			А	А
Trifluoroacetic anhydride (TFAA)	B/3	B/3	B/4	B/4
Trifluoroacetic acid (TFA)	B/3	B/3		
Trifluoromethane (Fluoroform)			B/4	B/4
Urea			C/1	А
Xylene	А	B/4	B/4	B/2/4
Zinc chloride 10%			C/1	А
Zinc sulfate 10%			C/1	A

Code explanations (501 / 520)

A = Good resistance

B = Acceptable with limitations

C = Not recommended

1 = Possible crystallisation - blockage (do not let dry plunger/barrel together). 2 = Swell of plunger protection layer, possible peeling.

3 = Acid vapours (better resistance with lower concentration). Do not leave instrument on bottle.

4 = Risk of softening or discoloration of external parts through vapours. Do not leave instrument on bottle.

5 = Chemical degradation of glass parts (plunger/barrel).

Code explanations (525 / 530)

A = Good resistance

B = Acceptable with limitations

C = Not recommended

- 1 = Possible crystallisation blockage or possible coating peeling (do not let dry plunger/barrel together). 2 = Swell of plunger protection layer, possible peeling.
- 3 = Acid vapours (better resistance with lower concentration). Do not leave instrument on bottle.
- 4 = Risk of damage, softening or discoloration of external parts through vapours. Do not leave instrument on bottle.
- 5 = Chemical degradation of glass parts (plunger/barrel).

Acura® manual 865 Self Refilling Microdispenser Pipette

Hand-held, self-refilling microdispenser intended for repeat distribution of microliter volumes. Carefully selected materials ensure durability and resistance to aggressive media. Instrument combines easy handling of a regular micropipette with flexibility of a repeater pipette. There is no need for plastic tips or consumables, which may represent substantial savings.

Product Advantages

- Excellent ergonomics, soft plunger activation
- Large volume display
- Easy in-lab calibration
- No need for consumables
- Autoclavable fully assembled at 121°C/250°F
- Versatile feeding through bottle, tubing or syringe
- Three-year warranty













Choice of Feeding Sources

Supplied with a 90cm silicone tubing, the instrument also fits optional feeding sources:

- Bottle with luer fitting
- Serum bottle holder with feed needle
- Female luer valve cap for syringe

Excellent Ergonomics **1**

Instrument shape and lightweight offer most convenient pipetting comfort. Smooth plunger activation drastically reduces hand fatigue.

Convenient Dispensing 2

Reliable valve system ensures high performance dispensing, dose after dose. It revolves to allow selection of the best working position.

Swift-set Calibration System* 3 4

Easy and precise system with integrated key and locking mechanism, making tedious procedures a thing of the past. Protective calibration seal sticker.

* Socorex patented

Ordering Information - Accessories

Cat. No.	Description	Qty / Pack
W835009	Vial Holder*, Luer 🛛	1
W835011	Reservoir*, 30mL, PP, Luer 🛈	1
W835012	Reservoir*, 30mL, PTFE, Luer 0	1
W835014	Manifold*, 4-Channel, 20mm Spacing, Luer Lock,	
	Stainless Steel	1
W835016	Manifold*, 8-Channel, 9mm Spacing, Luer Lock,	
	Stainless Steel	1
W835017	Inlet Valve PP Cap, Female Luer (for syringe) 🛽	1
W851369	Work Station 340 for 3 Pipettes	1

*Autoclavable

Performance and Ordering Information - Instruments

Including: 90cm silicone tubing, SS blunt end cannula, female Luer inlet valve cap, Q.C. certificate and operating instructions.

		Ina	accuracy (E	.%)	Imp	recision (0	CV%)
Cat. No. Volume	Division	Min. Vol.	Mid. Vol.	Max. Vol.	Min. Vol.	Mid. Vol.	Max. Vol.
W835001 5-50µL	0.1µL	< ± 5.0 %	$<$ \pm 3.5 $\%$	< ± 1.5 %	< 2.0 %	< 1.4 %	< 0.4 %
W835002 20 - 200µL	0.2µL	< ± 2.5 %	< ± 1.8 %	< ± 1.0 %	< 1.5 %	< 1.0 %	< 0.3 %
W835004 100 - 1000	μL 1.0μL	< ± 1.5 %	< ± 1.1 %	$<$ \pm 0.6 %	< 0.6 %	< 0.4 %	< 0.2 %

*Performance values obtained with double-distilled water at constant temperature (± 0.5°C) comprised between 20 and 25°C in accordance with ISO 8655.

Dosys[™] Laboratory Syringes

From the basic unit to the corrosion resistant model, the laboratory dedicated syringe line offers precision instruments you can trust. Intended for safe and reliable liquid distribution, the selection of pistol grip and two ring instruments comes in a wide volume range.

Product Advantages

- Optimal hand balance and ergonomics
- Fast and reliable volume setting
- Excellent reproducibility
- Plunger tightness without O-ring
- High chemical resistance
- Fully autoclavable at 121°C/250°F
- One-year warranty









Simple, Natural Movements 12

Both pistol grip and two-ring handles fit any hand in a comfortable way. Activation performed with limited effort for efficient work even during long dispensing series.

Volume Selection - Reliable Reproducibility 3

Volume is set within seconds. It will not vary while activating the syringe, thanks to the safety-locking nut on the micrometric screw. Dose by dose reproducibility (CV) is excellent, as witnessed by performance figures.

Plunger Tightness without O-ring 4

Smooth plunger travel and tightness achieved through high precision stainless steel plunger and grounded glass barrel. No O-ring to mess with or replace.



Syringe Stand

Stand holds syringe in ready-to-use position. Easy to clean material. Autoclavable. (Cat. No. W855008)









Glass Protection 5

Interchangeable glass barrel is protected by a PVC sleeve (not autoclavable) to prevent breakage.

Few Part Assembly - Low Maintenance 6

The automatic syringes are made of only six main parts, easy to disassemble. Fast access to all elements allows rapid and efficient cleaning. Spares are available at reasonable costs.

Performance All Models

	Imprecision (CV%)			
Volume	Min. Vol.	Mid. Vol	Max. Vol.	
0.025 - 0.3mL	< 1.8 %1)	< 1.2 %	< 0.5 %	
0.1 - 0.5mL	< 1.2 %	< 0.9 %	< 0.4 %	
0.1 - 1mL	< 0.7 %	< 0.6 %	< 0.4 %	
0.3 - 2mL	< 0.6 %	< 0.5 %	< 0.4 %	
0.5 - 5mL	< 0.5 %	< 0.4 %	< 0.2 %	
1 - 10mL	< 0.5 %	< 0.4 %	< 0.2 %	
5 - 20mL	< 0.5 %	< 0.4 %	< 0.4 %	

Tests performed with double-distilled water, using stainless steel cannula (1.2x50 mm), at constant working speed. $^{\rm 1)}$ measured at 0.075mL

Liquid Path Materials (For Chemical Resistance)

Parts	Basic / Classic Models	Premium Models
Feed tubing	Silicone	Silicone
Barrel	Borosilicate glass	Borosilicate glass
Washer, barrel	FPM (Fluoroelastomer)	FPM (Fluoroelastomer)
Plunger	Stainless steel DIN 304	Stainless steel DIN 316L
Valve system	Ni-Cr Brass	Stainless steel DIN 316L
Washer, valve	PTFE	PTFE
Spring and balls, valve	Stainless steel, DIN 304	Stainless steel, DIN 304
Sinker, feed cannula	Ni-Cr Brass	Ni-Cr Brass

Dosys[™] Laboratory Syringes - Unlimited Applications





Dose-By-Dose Distribution

Dispensing Distribution



Sterile Work



Filtration at Your Nozzle Tip

Aspiration with Reverse Modus Valve

Dosys[™] Premium Syringes 164 / 174



- Detachable valve system
- Enhanced corrosion resistance
- Luer Lock nozzle
- Package includes syringe, one meter silicone feed tube, sinker, PVC protection sleeve, aspiration, vent and dosing cannulas, set of spares for valve, operating instructions

Dosys 164	Dosys 174		
Cat. No.	Cat. No.	Volume	Division
W852014	851371	0.1 - 1mL	0.05mL
W852016	851372	0.3 - 2mL	0.1mL
W852018	851373	0.5 - 5mL	0.5mL
W852020	851375	1 - 10mL	1.0mL

Fill by fill (automatic) through needle or cannula

Dosys[™] Basic Syringes 162 / 172

TITLE

- Supplied without valve system
- Luer Lock nozzle
- Package includes syringe, PVC protection sleeve and operating instructions

Dosys 162	Dosys 172		
Cat. No.	Cat. No.	Volume	Division
W852000	W853000	0.1 - 1mL	0.05mL
W852002	W853002	0.3 - 2mL	0.1mL
W852004	W853004	0.5 - 5mL	0.5mL
_	W853006	1 - 10mL	1.0mL



- Integrated valve system
- Luer Lock nozzle
- Package includes syringe, one meter . silicone feed tube, sinker, PVC protection sleeve, aspiration and vent cannulas, set of spares for valve, operating instructions

Dosys 163	Dosys 173		
Cat. No.	Cat. No.	Volume	Division
W852006	W853008	0.025 - 0.3mL	0.025mL
W852008	W853010	0.1 - 0.5mL	0.1mL
W852010	W853012	0.1 - 1mL	0.05mL
W852012	W853014	0.3 - 2mL	0.1mL
W852026	W853016	0.5 - 5mL	0.5mL
W852028	W853018	1 - 10mL	1mL
_	W853020	5 - 20mL	1mL

Dosys[™] All-Glass Syringes

The reusable borosilicate glass syringes offer superior chemical and heat shock resistance. A precious, low cost alternative to disposable plastic syringes, complementing the self-refilling models in many applications.

Product Advantages

- Precision-machined plunger and barrel
- Excellent fitting and tightness
- Permanent, high visibility graduations
- Sterilization up to 160°C/320°F

Ordering Information

Glass Luer Nozz	leMetal Luer Lock No	ozzle		
Cat. No.	Cat. No.	Volume	Division Qty	/ Pack
W851000	W851008	0.1 - 1mL	0.05mL	3
_	W851010	0.5 - 2mL	0.1mL	3
W851002	W851011	0.2 - 5mL	0.2mL	3
W851004	W851012	1 - 10mL	0.2mL	3
W851006	W851014	1 - 20mL	1mL	2
W851007	W851015	1 - 30mL	2mL	2
_	W851016	1 - 50mL	2mL	1
W851009	W851017	10 - 100mL	10mL	1
_	W851018	10 - 150mL	10mL	1
_	W851019	10 - 200mL	10mL	1
_	W851020	10 - 250mL	10mL	1



Instrument Descriptions and Ordering Information Dosys[™] Classic Syringes 163 / 173





Dosys[™] Syringe Accessories

Alternative Feed Sources



Optional vial holder conversion set and reagent reservoirs for additional liquid feeding possibilities.

Cat. No.	Description	Qty / Pack
W860068	Vial Holder Conversion Set for 163 and 173 Mode	ls
	(except 20mL), without Vial	1
W860086*	Polypropylene Bottle, 60mL	1
W860088*	Polypropylene Bottle, 125mL	1
WI056842	Rotlauf Inlet Valve	1

*Use with Rotlauf inlet valve (Cat. No. WI056842) only, to be ordered separately.

Enhanced Tightness Set



The special clear glass barrel / X-ring fitted plunger enhance tightness when demanded by application. (ex. filtration, aspiration, etc.)

Cat. No.	Description Qty / Pa	ack
W860072	Set includes one each plunger, X-ring, 5mL barrel and grease	1
W860074	Spare barrel for tightness set, 5mL	6

Aspiration Valve





Reverse modus valve set for liquid aspiration (ex. waste collection in separate container). Vented waste collector cap and enhanced tightness set are recommended.

Cat. No.	Description Qty /	Pack
W860078	Reverse modus aspiration valve unit for 164 / 174 models	1
W860080	Screw cap (Inside Diameter) 45mm, with tubing connection	
	and filtered air outlet	1

Dispensing Cannulas



Blunt end dispensing cannulas with Luer Lock, stainless steel, autoclavable.

Cat. No.	Size (Dia x L in mm)	Description Qty / Pa	ack
851411	1.2 x 50mm	18 gauge x 2" for 1mL and 2mL Dosys [™] Syringes	1
851412	2.2 x 100mm	14 gauge x 4" for 5, 10 and 20mL Dosys [™] Syringes	1
W860045	0.8 x 40mm	21 gauge x 1 5/8" for Microdispenser 865, All	
		Glass Syringes and Dosys [™] Syringes	12

Microtest Manifolds Ideal for use with 24 or 96 well microplates

- Tightly fitting Luer and Luer Lock syringe nozzles
- Available in both a straight "T" style and an angular style with an offset hub
- Stainless steel with PTFE stoppers, autoclavable
- Increased efficiency for inoculations, cell feedings, and washing

Cat. No.	Description	Center to Center (mm)	Qty / Case
851380	4 Position, Straight, 24 Well	20	1
851381	8 Position, Straight, 96 Well	9	1
851382	4 Position, Angular, 24 Well	20	1
851383	8 Position, Angular, 96 Well	9	6
851388	12 Position, Straight, 96 We	ll 9	1
851389	12 Position, Angular, 96 Wel	l 9	1

Injection Needles



Develor hish			ata: alaaa	at a a l	auta al au a bla	
Beveled, nigr	quality	needles,	stamtess	steet,	autoclavable.	

Cat. No.	ID x L (mm)	Gauge x Inches	Qty / Pack
W860009	0.8 x 10	21G x 0.375	12
W860011	0.8 x 30	21G x 1.125	12
W860012	0.8 x 40	21G x 1.625	12
W860016	1.0 x 10	19G x 0.375	12
W860020	1.0 x 30	19G x 1.125	12
W860021	1.2 x 10	18G x 0.375	12
W860023	1.2 x 20	18G x 0.75	12
W860024	1.2 x 35	18G x 1.375	12
W860025	1.2 x 50	18G x 2	12
W860027	1.4 x 20	17G x 0.75	12
W860030	1.6 x 20	16G x 0.75	12
W860031	1.6 x 25	16G x 1	12
W860032	1.6 x 30	16G x 1.125	12
W860033	1.6 x 100	16G x 4	12
W860035	1.8 x 20	15G x 0.75	12
W860036	1.8 x 30	15G x 1.125	12
W860037	2.0 x 30	14G x 1.125	12
W860038	2.0 x 40	14G x 1.625	12
W860039	2.0 x 50	14G x 2	12
W860041	1.6 x 20	16G x 0.75	1
W860042	2.0 x 30	14G x 1.125	1
W860043	2.0 x 40	14G x 1.625	1
W860044	2.0 x 50	14G x 2	1

*Additional sizes available, contact WHEATON Technical Service.

Cleaning Brushes



Heavy duty nylon brushes with tufted end and plastic handle for barrel cleaning

Cat. No. Description		Qty / Pack	
W855000	For 0.3, 0.5, 1mL Barrels	6	
W855002	For 1, 2, 5mL Barrels	6	
W855004	For 5, 10, 20mL Barrels	3	
W855006	Set of 6 Nylon Brushes, 2 Each	6	

Liquid Handling 144



For safe animal mouth and nose feeding. Stainless steel, autoclavable							
Cat. No. Size (Inside Dia x L) Qty / F							
Drenchers, Straight							
W855012	1.2 x 51mm	3					
W855016	3 x 203mm	2					
Drenchers, Bent							
W855020	1.2 x 51mm	3					
W855022	1.6 x 102mm	2					
W855024	3 x 203mm	2					

ABF[™] (Anti-Blocking Factor) Lubricant Spray

- Spray is a premium non-oily, non-sticky, non-toxic, silicone-free lubricant.
- The ABF Spray is packaged in a handy spray bottle.

Application: Spray a thin layer on the metal plunger. The lubricant provides effective corrosion protection and reduces wear. The syringe remains autoclavable fully assembled even after application of ABF lubricant.

Cat. No.	Description	Qty / Case
W860092	ABF Lubricant Spray, 70mL	1

Spare Parts for $\mathsf{Dosys}^{\scriptscriptstyle\mathsf{M}}$ Syringes

Grounded Glass Syringe Barrels



Cat. No.	Description	Qty / Pack
W860048	Barrel, Syringe 0.3mL	6
W860049	Barrel, Syringe 0.5mL	6
851391	Barrel, Syringe 1mL	1
851392	Barrel, Syringe 2mL	1
851393	Barrel, Syringe 5mL	1
851395	Barrel, Syringe 10mL	1
W860051	Barrel, Syringe 20mL	3

851401	Piston, 1mL Premium Syringe	1
851402	Piston, 2mL Premium Syringe	1
851403	Piston, 5mL Premium Syringe	1
851405	Piston, 10mL and 20mL Premium Syringe	1

Valve Assembly Parts Kit	\cap	

Cat. No.	Description	Qty / Pack
W860064	Kit for Valve, Syringe 0.3mL	1
W860066	Kit for Valve, Syringe 0.5mL	1
851425	Kit for Valve, Syringe 1mL	1
851426	Kit for Valve, Syringe 2mL	1
851427	Kit for Valve, Syringe 5mL	1
851428	Kit for Valve, Syringe 10mL	1
851429	Kit for Valve, Syringe 20mL	1

Includes 2 springs, 2 balls, 2 washers for valve and a barrel washer

PVC Protection Sleeves



Cat. No.	Qty / Pack	
W860052	Sleeve, 0.3, 0.5mL Barrels	6
W860056	Sleeve, 2mL Barrels	6
W860058	Sleeve, 5mL Barrels	6
W860060	Sleeve, 10mL Barrels	6
W860062	Sleeve, 20mL Barrels	3

Vent Cannulas



Cat. No.	Description	Qty / Pack
Short Vent Cannulas		
851414	Chrome Plated, Syringe 10mL	1
851421	Chrome Plated, Syringe 20mL	1

Feed Tubing (Medical Quality Silico



Cat. No.	Description	Qty / Pack
851419	Tube, Syringes 0.3 to 10mL, Cut	1 meter
851424	Tube, Syringe 20mL, Cut	1 meter
851417	Sinker for 0.3mL-10mL Dosys Syringes	1
851423	Glass Sinker for 20mL Dosys Syringes	1

145 Liquid Handling



Comparison

Functionality	UniSpense [®] PR0	OmniSpense [®] ELITE B
Modes	Dispense Mode	Dispense Mode and Flow Mode
Motor	Dual Speed 75 and 150 RPM	Variable Speed 0.5 to 400 RPM
Direction	Unidirectional; Clockwise	Bidirectional; Clockwise and Counterclockwise
Ramp	Not Offered	User Ramp Control for Dispense and Flow Modes – 5 Profiles
Drawback	Not Offered	For Filling into a Closed Container
Pump Heads	Single	Single, Dual, Microcassette

Suggested Applications

Research, Development, and Quality Control

Transfer and distribution of fluids into smaller containers, serial dilutions, sample preparation and media dispensing.

Pharmaceutical and Biotechnology

Dispensing microbiological media, pill coating, dilutions, transferring live cells, additions and harvests to and from bioreactors, packaging and filling.

Food and Beverage

Common uses include dispensing flavorings, colorings, vitamins and other additives in processing applications and simple dispensing of end products on production lines or into shelf packages.

Waste Water and Sample Collection

Industrial and QC applications, environmental compliance hazardous / toxic materials evaluation and site sampling for liquids, sludge, earth / soil, water, etc. Ideal for sampling from barrels and drums.

International

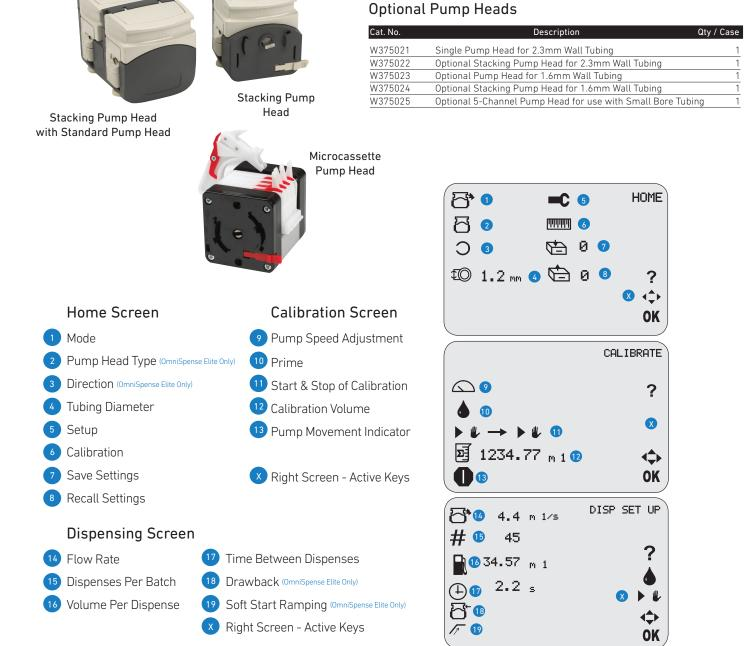
The Icon Driven display and multi-language help screen will work well in laboratories abroad.

Ordering Information

UniSpense® PRO W375040 -							
OmniSpense [®] ELITE W375030 -							
*A = North American Cord, 120 V	*F = Aus / China Cord, 240 V						
*B = Japan Cord, 100 V	*G = Italy / Chile Cord, 230 V						
*C = Europe Cord, 230 V	*J = India Cord, 230 V						
*D = UK Cord, 230 V							

*When ordering, please reference the letter corresponding to the correct electrical cord. Refer to page 189-190 for plug styles.

Liquid Handling 146



Specifications

Model Pump	VAC	Hz	WATTS	Operating Speed (RPM)	Tubing Sizes Available	Dispense Ranges for Tubing	Flow Rate Ranges for Tubing	Accuracy Midrange	Delay Time / Sec	Weight	ht Dim. w/ Pumphead (HxWxD)	Optional Pump Head Support
					(mm ID)	mL	mL/min					
ш					2	.01-9999.99	20.4 - 174mL/min					 Stack up to 2 Pump Heads
ELITE					3	.01-9999.99	40.2 - 354mL/min				/5.4 /kg 7 x 8.75 x 13 17.3 x 22.3 x 33.0cm Sta Wall • Pu • Sta Wall • Fu • Sta • Sta	 Stacking Pump Head for 2.3mm Wall Tubing
	100-	50/60	37	0.5-400	6	.01-9999.99	131 - 1176mL/ min	As High	0.5-99.9 Automatic	11.8/5.4		Pump Head for 1.6mm Wall Tubing
0mniSpense [°]	240	30/00	57	0.5 400				as <u>+</u> 1%	Mode	lbs/kg		 Stacking Pump Head for 1.6mm Wall Tubing
Omn					8	.01-9999.99	200 - 1746mL/ min					• 5-Channel Pump Head for Small- Bore Tubing
0					2	.01-9999.99	30 & 60mL/min			0.5-99.9 Automatic Mode	17.3 x 22.3 x	
° PRO					3	.01-9999.99	60 & 120mL/min		05-999			
UniSpense	100- 240	50/60	37	75 & 150	6	.01-9999.99	270 & 540mL/ min	As High Automatic	Automatic			Pump Head for 1.6mm Wall TubingPump Head for 2.3mm Wall Tubing
Unis					8	.01-9999.99	540 & 1080mL/ min					

Microtest Manifolds & Dispensing Cannulas 1

 Ideal for use with 24 and 96 well microplates. This unique dispensing system enables you to perform sample inoculations and cell feedings faster and more efficiently under sterile conditions.

Luer Lock 18 Gauge x 2 in	1
18 Gauge x 2 in	1
	I
14 Gauge x 4 in	1
4 Position, Straight, 24 Well	1
8 Position, Straight, 96 Well	1
4 Position, Angular, 24 Well	1
8 Position, Angular, 96 Well	1
12 Position, Straight, 96 Well	1
12 Position, Angular, 96 Well	1
	14 Gauge x 4 in 4 Position, Straight, 24 Well 8 Position, Straight, 96 Well 4 Position, Angular, 24 Well 8 Position, Angular, 96 Well 12 Position, Straight, 96 Well

Polypropylene Nozzle & Glass Sinker 2

- The nozzle connects to the pump tubing for dispensing of liquids
- The glass sinker is used to secure tubing when drawing from a container

Cat. No.	Description	Qty / Case
374324	2 and 3mm Polypropylene Nozzle	6
374326	6mm Polypropylene Nozzle	6
374328	8mm Polypropylene Nozzle	6
374320	Small Glass Sinker (fits 2 and 3mm ID Tubing)	6
374321	Large Glass Sinker (fits 6 and 8mm ID Tubing)	6

Footswitch **3**

 Footswitch starts and stops the dispensing cycle without the use of hands

Cat. No.	Description	Qty / Case
1050694	Footswitch	1

Tubing Support Stand 4

 Optional tubing support stand conveniently holds the tubing in place for filling operations

Cat. No.	Description	Qty / Case
1054106	Tubing Support Stand	1

Hose Barb / Luer Adapter 5

• The luer adapter allows connection to equipment and components with a female luer connector

Cat. No.	Description Qty / 0	Case
374322	Hose Barb / Luer Adapter for Attaching Manifold (fits 2 and 3mm)	1



Microcassette Tubing

- Platinum cured silicone translucent tubing USP CLASS VI for medical, laboratory and pharmaceutical use
- For use with microcassette pump head
- Does not require stops or clamps
- Perfect for small volume applications
- Autoclavable, sterilizable, reusable

Cat. No.	ID (mm)	Length (ft)	Qty / Case
W374700	2.38	50	1
W374701	2.64	50	1

Peroxide Cured Silicone Tubing

- Assembly consists of 1.5m (5') section of silicone tubing with a wall thickness of 2.3mm, a borosilicate glass sinker, and a polypropylene delivery nozzle. Bulk tubing also available
- Autoclavable

Cat. No.	Accessories	Qty / Case
Silicone Tubing	Assembly, 2.3mm Wall Thickness	
374310	2mm ID, 5 ft Section (1.5m)	1
374311	3mm ID, 5 ft Section (1.5m)	1
374313	6mm ID, 5 ft Section (1.5m)	1
374314	8mm ID, 5 ft Section (1.5m)	1

Bulk Silicone Tubing, 2.3mm Wall Thickness

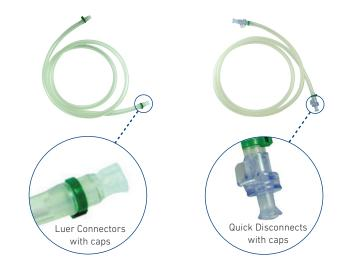
374304	2mm ID, 25 ft Section (7.62m)	1
374305	3mm ID, 25 ft Section (7.62m)	1
374306	6mm ID, 25 ft Section (7.62m)	1
374308	8mm ID, 25 ft Section (7.62m)	1

USP Class VI Platinum Cured Silicone Tubing & Tubing Kit

- Kit includes sinker and polypropylene dispensing nozzle
- Platinum cured silicone translucent tubing USP CLASS VI for medical, laboratory and pharmaceutical use
- For use with WHEATON Standard 2.3mm Pump Head and optional 1.6mm
 pump head
- Autoclavable, radiation sterilizable
- 5' tubing kit with glass sinker and dispensing nozzle
- Bulk 50' roll supplied enclosed in bag and a box

Cat. No.	ID (mm)	Wall Thickness (mm)	Qty / Case
Tubing Kits			
W374702	3.18	1.6	1
W374704	6.35	1.6	1
W374706	4.75	2.3	1
W374708	6.35	2.3	1
Bulk Tubing			
W374703	3.18	1.6	1
W374705	6.35	1.6	1
W374707	4.75	2.3	1
W374709	6.35	2.3	1

TPE Sterile Connections Kits



- Radiation sterilized kit includes male and female Luer or quickdisconnects affixed to 5' of TPE tubing
- 5 individually packaged assemblies per case for quick implementation on high value samples, cultures or titers
- Translucent thermoplastic elastomer tubing ideal for biopharmaceutical, pharmaceutical and diagnostic industries
- USP CLASS VI and animal derived components free (ADCF)
- For use with WHEATON Standard 2.3mm pump head and optional 1.6mm pump head
- Sterilizable by autoclave, radiation, EtO, chemicals, reusable, heat sealable, heat weldable

Cat. No.	ID (mm)	Wall Thickness (mm)	Length (ft)	Connector Qty / Ca	ase
W374730	3.18	1.6	5	Luer Connectors	5
W374731	3.18	1.6	5	Quick Disconnects	5
W374732	6.35	1.6	5	Luer Connectors	5
W374733	6.35	1.6	5	Quick Disconnects	5
W374734	6.35	2.3	5	Luer Connectors	5
W374735	6.35	2.3	5	Quick Disconnects	5

TPE Bulk Tubing

 Thermoplastic elastomer tubing ideal for biopharmaceutical, pharmaceutical and diagnostic industries



- USP CLASS VI and animal derived components free (ADCF)
- For use with WHEATON Standard 2.3mm Pump Head and optional 1.6mm Head
- Supplied as a roll enclosed in bag and a box
- Sterilizable by autoclave, radiation, EtO, chemicals, reusable, heat sealable, heat weldable
- Less permeable than silicone

Cat. No.	ID (mm)	Wall Thickness (mm)	Description	Qty / Case
W374736	3.18	1.6	Bulk 50' roll	1
W374737	6.35	1.6	Bulk 50' roll	1
W374738	6.35	2.3	Bulk 50' roll	1



For the Smaller Samples in Life

Vials

DWK Life Sciences offers the most comprehensive line of vials and accessories for the laboratory research market. Sample vials, fabricated from high-quality glass tubing, offer uniform sidewall and bottom thickness. Liquid scintillation vials are the original scintillation vials invented by WHEATON[®] over 60 years ago. Manufactured from low potassium borosilicate glass, PET and HPDE, the DWK Life Sciences line of vials is the largest and most diverse in the industry. High recovery vials feature a conical interior that allows for maximum retrieval of a sample with a syringe. Certain vial styles can be used with automated compound storage systems and easily bar coded using a 2D or linear bar code format. WHEATON[®] CryoELITE[®] Cryogenic Vials offer unrivaled capseals that exceed DOT and IATA regulations.

When you are looking for a high-quality and dependable vial, DWK Life Sciences can provide the best product for your application. We can also accommodate the custom design and manufacturing of vials as well as bar coding, critical cleaning, and surface treatment services.

Vials

>	Bar Code Readers	155
>	Cap Liner Guide	
>	COMPLETEPAK	151-152
>	CryoELITE [®]	
>	Cryogenic	
>	Cryule [®] Cryogenic Ampule	7
>	Diagnostic	
>	EPA	160
>	E-Z Ex-Traction®	166
>	E-Z MicroTubes	154
>	Freezer Boxes	
>	Liquid Scintillation	158-159
>	Racks	156, 170
>	Sample	159, 162-165
>	Sample Vial Sizer Guide	
>	Serum	
>	Tissue Vial	
>	Vacule [®]	
>	Vial File®	
>	V-Vials®	



WHEATON® COMPLETEPAK

The WHEATON* **COMPLETE**PAK product line is a range of crimp top vials, rubber stoppers and seals that are ready-to-use and are off-the-shelf, which can be customized for any application. This reduces our customer's supply chain due to our one source solution capability. Each kit comes with specific United States Pharmacopeia (USP) certificates showing that the product meets or exceeds critical USP standards that are enforced by the Federal Drug Administration (FDA). This kind of solution allows for our customers to focus on their core competency which is manufacturing, compounding and developing drug products.

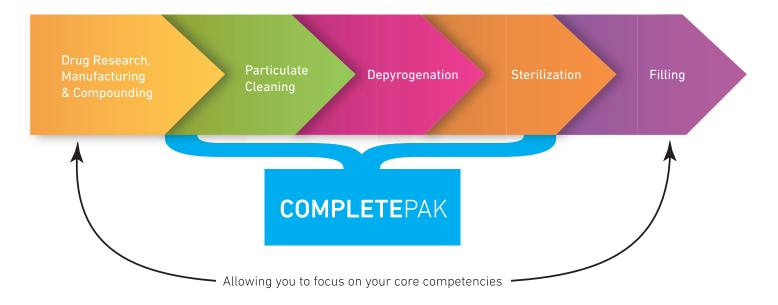
Target Applications

- Compounding pharmaceuticals
- Aseptic filling of injectable drug products
- Drug discovery
- Drug research
- Freeze drying / lyophilized drug products
- Large and small molecule drug packaging

Key Benefits

- Sterilized, off-the-shelf, ready-to-use products
- 18 month shelf life from date of processing
- Variety of different sterile components a solution for any application
- Comes with critical certifications such as USP <788> Particulate Matter in Injections, USP <85> The Bacterial Endotoxins Test and USP <71> The Sterility Test
- Container Closure Integrity (CCI) certification available upon request
- Each kit has equal amounts of components for reduced scrap rates
- Pre & post-sales support due to in-house technical support and quality teams
- Complete manufacturing traceability

ENHANCING THE EFFICIENCY OF DRUG DISCOVERY AND DRUG COMPOUNDING



WHEATON® COMPLETEPAK

TOP 10 REASONS WHY YOU SHOULD CHOOSE COMPLETEPAK FOR YOUR APPLICATION:

- 1. Products supplied ready-to-use
- 2. Reduces lead times
- 3. Focuses your efforts on core competencies
- 4. Eliminates capital investments in equipment needed for cleaning and preparing glassware or plastic containers
- 5. Frees up valuable clean room space
- 6. Limits number of suppliers required to provide complete packaging product
- 7. Improves quality
- 8. Validated processes
- 9. Saves valuable time and money while maintaining a high quality product and streamlining process
- 10. One source for total packaging solutions

COMPLETEPAK Kits



Cat. No.	Description (pieces/kit) Qty / Ca	ise
W990000-CP	2mL Clear Sterile Vial (210), 13mm Ultra Pure Sterile Serum Stopper (230), Sterile Blue Seal (230)	1
W990001-CP	2mL Clear Sterile Vial (210), 13mm Omni Flex 3G Sterile Serum Stopper (230), Sterile Blue Seal (230)	1
W990002-CP	2mL Clear Sterile Vial (210), 13mm OmniFlex 3G Sterile Igloo Lyo Stopper (230), Sterile Blue Seal (230)	1
W990003-CP	2mL Clear Sterile Vial (210), 13mm Ultra Pure Sterile Serum Stopper (230), Sterile Red Seal (230)	1
W990004-CP	2mL Clear Sterile Vial (210), 13mm Omni Flex 3G Sterile Serum Stopper (230), Sterile Red Seal (230)	1
W990005-CP	2mL Clear Sterile Vial (210), 13mm OmniFlex 3G Sterile Igloo Lyo Stopper (230), Sterile Red Seal (230)	1
W990006-CP	5mL Clear Sterile Vial (200), 20mm Ultra Pure Sterile Serum Stopper (220), Sterile Blue Seal (220)	1
W990007-CP	5mL Clear Sterile Vial (200), 20mm OmniFlex 3G Sterile Serum Stopper (220), Sterile Blue Seal (220)	1
W990008-CP	5mL Clear Sterile Vial (200), 20mm OmniFlex 3G Igloo Lyo Stopper (220), Sterile Blue Seal (220)	1
W990009-CP	5mL Clear Sterile Vial (200), 20mm Ultra Pure Sterile Serum Stopper (220), Sterile Red Seal (220)	1
W990010-CP	5mL Clear Sterile Vial (200), 20mm OmniFlex 3G Sterile Serum Stopper (220), Sterile Red Seal (220)	1
W990011-CP	5mL Clear Sterile Vial (200), 20mm OmniFlex 3G Sterile Igloo Lyo Stopper (220), Sterile Red Seal (220)	1
W990012-CP	10mL Clear Sterile Vial (158), 20mm Ultra Pure Sterile Serum Stopper (220), Sterile Blue Seal (220)	1
W990013-CP	10mL Clear Sterile Vial (158), 20mm 0mniFlex 3G Sterile Serum Stopper (220), Sterile Blue Seal (220)	1
W990014-CP	10mL Clear Sterile Vial (158), 20mm OmniFlex 3G Sterile Igloo Lyo Stopper (220), Sterile Blue Seal (220)	1
W990015-CP	10mL Clear Sterile Vial (158), 20mm Ultra Pure Sterile Serum Stopper (220),Sterile Red Seal (220)	1
W990016-CP	10mL Clear Sterile Vial (158), 20mm 0mniFlex 3G Sterile Serum Stopper (220), Sterile Red Seal (220)	1
W990017-CP	10mL Clear Sterile Vial (158), 20mm OmniFlex 3G Sterile Igloo Lyo Stopper (220), Sterile Red Seal (220)	1

COMPLETEPAK Sterile Components

Cat. No.	Description	Qty / Case
Vials		
W986000-S	2mL Clear Sterile Serum Vial	210
W986001-S	5mL Clear Sterile Serum Vial	200
W986002-S	10mL Clear Sterile Serum Vial	158
Stoppers		
W986003-S	13mm OmniFlex 3G Sterile Serum Stopper	230
W986004-S	13mm Ultra Pure Sterile Serum Stopper	230
W986005-S	13mm OmniFlex 3G Sterile Igloo Lyo Stopper	230
W986006-S	20mm OmniFlex 3G Sterile Serum Stopper	220
W986007-S	20mm Ultra Pure Sterile Serum Stopper	220
W986008-S	20mm OmniFlex 3G Sterile Igloo Lyo Stopper	220
Seals		
W986009-S	13mm Sterile Flip Red Seal	230
W986010-S	13mm Sterile Flip Blue Seal	230
W986011-S	20mm Sterile Flip Red Seal	220
W986012-S	20mm Sterile Flip Blue Seal	220



The WHEATON CryoELITE[®] Tissue Vial is for those who value sample integrity, designed specifically for tissue collection, transport and storage to provide the utmost protection. Different from cells and biofluids, tissue specimens have particular requirements for cryogenic storage. Offering researchers a uniform vial able to maintain sample integrity while maximizing storage capacity and organization, the CryoELITE Tissue Vials feature a wide-mouth opening, 5mL capacity and high integrity closure. The CryoELITE Tissue Vial offers researchers who work with tissue samples ease of use, convenience and security.

The CryoELITE Tissue Vials are manufactured from low binding, cryogenic-grade virgin polypropylene that meets the USP Class VI classification. Lot tested and certified to be free of pyrogens, RNase / DNase and endotoxins, the vials have a sample capacity of 5mL and a storage temperature range of -156°C to 121°C. The externally threaded cap provides a seal that exceeds DOT and IATA classifications for diagnostic specimens and their transport and is capable of maintaining a secure closure during freeze/ thaw procedures. The vials have a flat bottom and a stippled external surface to promote easier handling.

The CryoELITE Tissue Vial is for those who value sample integrity, designed specifically for tissue collection, transport and storage to provide the ultimate protection. When your decision depends on sample integrity...Trust that specimen to a WHEATON CryoELITE Tissue Vial.



CryoELITE® Tissue Vial

- Lot certified RNase/DNase and Endotoxin Free providing assurance of product integrity
- Unrivaled cap seal exceeds DOT and IATA regulations ensuring ultimate protection of samples during transportation and demanding freeze-thaw handling
- Wide mouth for insertion and removal of tissue with forceps
- 5mL volume for use with tissue sections
- Directional indicators to allow orientation of tissue within vial
- Bagged in packs of 25 vials

Cat. No.	Size (mL)	Color	Sterile	Dimens Dia. x H (mm)		Qty/ Case
W985100	5	White	Yes	22 x 24	18	250

CryoELITE[®] Cryogenic Vials

- Lot certified RNase / DNase and endotoxin free and non-pyrogenic providing assurance for sample integrity
- Unrivaled cap seal exceeds DOT and IATA regulations ensuring ultimate protection of samples during transportation and demanding freeze-thaw handling
- Made from low binding, cryogenic grade virgin polypropylene
- Screw cap can be easily removed with one hand


Freestanding

- Loctagon[™] Vial Skirt provides stability in freestanding position and locks into CryoELITE[®] Benchmate Rack in order to provide easy open and close with one hand
- Colored caps allow for color coding projects along with WHEATON colored freezer and storage boxes
- Optional 2D Data Matrix Bar Code Insert provides unique identifier for traceability
- Bottom format allows unrestricted view of 2D bar code for convenient automated scanning

Round Bottom

■ Exacting round bottom allows for up to 17,000 MAX RCF (xG)

	Size		Writing		Dimensions	Qty /
Cat. No.	(mL)	Color	Patch	Sterile	Dia. x H (mm)	Case
CryoELITE®	Vials, F	reestandi	ng, Internal T	hread		
W985915	1.2	Natural	Yes	Yes	12 x 40	500
W985902	2	Natural	Yes	No	12 x 50	1000
W985903	2	Natural	No	No	12 x 50	1000
W985922	2	Natural	Yes	Yes	12 x 50	500
W985916	2	White	Yes	Yes	□ 12 x 50	500
W985917	2	Red	Yes	Yes	📕 12 x 50	500
W985918	2	Pink	Yes	Yes	📕 12 x 50	500
W985919	2	Yellow	Yes	Yes	📃 12 x 50	500
W985920	2	Green	Yes	Yes	📕 12 x 50	500
W985921	2	Blue	Yes	Yes	📕 12 x 50	500
W985923	3	Natural	Yes	Yes	12 x 63	500
W985924	4	Natural	Yes	Yes	12 x 77	500
W985925	5	Natural	Yes	Yes	12 x 91	500
CryoELITE	Vials, F	reestandi	ng, External 🏾	Thread		
W985874	0.5	White	Yes	Yes	12 x 49	500
W985862	1.2	Natural	Yes	Yes	12 x 37	500
W985883	1.2	White	Yes	Yes	□ 12 x 37	500
W985884	1.2	Red	Yes	Yes	12 x 37	500
W985885	1.2	Pink	Yes	Yes	📕 12 x 37	500
W985886	1.2	Yellow	Yes	Yes	📃 12 x 37	500
W985887	1.2	Green	Yes	Yes	12 x 37	500
W985888	1.2	Blue	Yes	Yes	12 x 37	500
W985852	2	Natural	Yes	No	12 x 49	1000
W985853	2	Natural	No	No	12 x 49	1000
W985872	2	Natural	Yes	Yes	12 x 49	500
W985863	2	White	Yes	Yes	12 x 49	500
W985864	2	Red	Yes	Yes	12 x 49	500
W985865	2	Pink	Yes	Yes	12 x 49	500
W985866	2	Yellow	Yes	Yes	12 x 49	500
W985867	2	Green	Yes	Yes	12 x 49	500
W985868	2	Blue	Yes	Yes	12 x 49	500
W985869	3	Natural	Yes	Yes	12 x 63	500
W985870	4	Natural	Yes	Yes	12 x 78	500
W985871	5	Natural	Yes	Yes	12 x 93	500
	Vials, F	Round Bott	om, Internal	Thread		
W985910	1.2	Natural	Yes	Yes	12 x 39	500
W985911	2	Natural	Yes	Yes	12 x 49	500
W985900	2	Natural	Yes	No	12 x 49	1000
W985901	2	Natural	No	No	12 x 49	1000
W985912	3	Natural	Yes	Yes	12 x 63	500
W985913	4	Natural	Yes	Yes	12 x 76	500
W985914	5	Natural	Yes	Yes	12 x 90	500
CryoELITE®	Vials, F	Round Bott	om, External	Thread		
W985860	1.2	Natural	Yes	Yes	12 x 35	500
W985861	2	Natural	Yes	Yes	12 x 49	500
W985850	2	Natural	Yes	No	12 x 49	1000
W985851	2	Natural	No	No	12 x 49	1000



CryoELITE[®] Cryogenic Vials Shelf Packs

- Packed in convenient smaller quantities
- 2 packs of 50 vials

Cat. No.	Size (mL)	Color	Writing Patch	Sterile	Dimensions Dia. x H (mm)	Qty / Case
CryoELITE	Vials, F	reestand	ing, External T	hread		
W985863-	100 2	White	Yes	Yes	🗌 12 x 49	100
W985864-	100 2	Red	Yes	Yes	📕 12 x 49	100
W985865-	100 2	Pink	Yes	Yes	12 x 49	100
W985866-	100 2	Yellow	Yes	Yes	📃 12 x 49	100
W985867-	100 2	Green	Yes	Yes	📕 12 x 49	100
W985868-	100 2	Blue	Yes	Yes	📕 12 x 49	100
W985872-	100 2	Natural	Yes	Yes	12 x 49	100

CryoELITE[®] Cryogenic Vials, Pre-inserted Barcodes

CryoELITE vials w/ 2D Data Matrix Barcode insert already applied

Cat. No.	Size (mL)	Color	Writing Patch	Sterile	Dimensions Dia. x H (mm)	Qty / Case
CryoELITE® V	'ials, F	reestand	ling, External ⁻	Thread		
W985863-B0	2	White	Yes	Yes	🗌 12 x 49	500
W985864-B0	2	Red	Yes	Yes	📕 12 x 49	500
W985865-B0	2	Pink	Yes	Yes	12 x 49	500
W985866-B0	2	Yellow	Yes	Yes	📒 12 x 49	500
W985867-B0	2	Green	Yes	Yes	📕 12 x 49	500
W985868-B0	2	Blue	Yes	Yes	12 x 49	500

2D Data Matrix Bar Code Bottom Insert

- When purchasing WHEATON CryoELITE* freestanding vials, you can purchase an optional 2D Data Matrix Bar Code Insert that allows for immediate bar coding of your samples. The insert can also be applied to the vial at a future date, which eliminates jeopardizing the integrity of your sample by transferring it to another vial
- 2D Data Matrix Bar Code Insert press fits and locks into place in bottom of vial

Cat. No.	Description	Sterile	Shelf Pack	Qty / Case
W985881	2D Data Matrix Bar Code Bottor	n Insert No	100	500

E-Z Microtube

- Polypropylene
- Uniquely numbered to ensure zero duplicated
- Fully traceable for perfect data management
- For storage down to -196°C
- Long lasting performance stability
- Supplied in a standard format 96-well rack with locking lid
- 1.0 and 1.4mL tubes supplied in standard twist-lock 96-well rack with locking lid

Cat. No.	Volume (mL)	Description	Qty / Case
W280110	0.5	E-Z Microtube, PP, 2D Barcode	10
W280121	1.0	E-Z Microtube, PP, 2D Barcode	10
W280135	1.4	E-Z Microtube, PP, 2D Barcode	10

CryoELITE	Technical Information
Material:	Made from low binding, cryogenic grade virgin polypropylene
Temperature Range:	-156°C to +121°C, tested to -196°C
Sterility:	Lot Certified Sterile, Radiation Sterilization
DNase & RNase Free:	Lot Certified, Ethidium Bromide (EtBr) Agarose Gel Electrophoresis Analysis
Non-Pyrogenic, Endotoxin Free:	Lot Certified < 0.500 EU/mL (Kinetic Turbidimet- ric LAL Method, FDA guideline)
Seal psi:	Exceeds 15 psi / 1 atmosphere / 95kPa pressure tested
IATA (International Air Transportation Associa- tion):	Can be used as a primary receptacle for the Transport of Diagnostic Specimens as outlined by the IATA Dangerous Goods Regulations, Part 6.3,5
DOT (U.S. Department of Transportation):	Exceeds U.S. DOT 49 CFR Parts 171-180 require- ments for Diagnostic Specimen Packing and Transportation Requirements
Liquid Nitrogen:	Liquid phase tested / Vapor phase accepted
Autoclavable:	Recommended at +121°C, 15 psi (1 bar) for 20 minutes
Cap Pigmentation:	Cap colors were chosen to ensure no reactivity with common biological samples
2D Data Matrix Capacity:	Numeric 16 / Alphanumeric 10
2D Data Matrix Symbol Size:	Row x Column: 14 x 14
CE	Product is CE compliant to The European <i>In Vitro</i> Diagnostic Medical Devices Directive 98/79/EC



SingleScan[™] Bar Code Reader

- Plug and play design enables easy set up with no software installation required
- USB interface allows easy connection to computer
- Reads 1D linear bar codes and 2D Data Matrix bar codes on any vial or ampule
- Inputs decoded bar code ID into any software application where curser is placed



Cat. No.	Description	Qty
W986000	SingleScan [™] Bar Code Reader	1

PluraScan[™] Bar Code Reader

- 2D Data Matrix Bar Code Reader
- Works with WHEATON KeepIT* Boxes and WHEATON CryoELITE* Cryogenic Vials and Cryule* Ampules as well as WHEATON E-Z Microtubes



- Flexible software integration
- Integrated frost reduction system allows multiple racks to be read
- Capable of reading bar codes from wide range of manufacturers and label printers



Cat. No. W986010-[]* Description PluraScan[™] Bar Code Reader

2D Data Matrix Bar Code Bottom Insert

- When purchasing WHEATON CryoELITE[®] freestanding vials, you can purchase an optional 2D Data Matrix Bar Code Insert that allows for immediate bar coding of your samples. The insert can also be applied to the vial at a future date, which eliminates jeopardizing the integrity of your sample by transferring it to another vial
- 2D Data Matrix Bar Code Insert press fits and locks into place in bottom of vial

Cat. No.	Description	Sterile	Qty / Case
W985881	2D Data Matrix Bar Code Bottom Insert	No	500

WHEATON Sca	anners Technical In	formation	
Code Formats	SingleScan™	PluraScan™	
1D Linear	√	_	
2D Data Matrix	√	✓	
ISO 16022	√	✓	
Square Rectangular Format	~	✓	
ECC 200	✓	✓	
0-20 Grid Sizes	✓	✓	
White on Black Black on White	✓	✓	
Numeric	✓	✓	
Alphanumeric	✓	✓	
Sensor Type	1.3 million pixel CMOS sensor	CCD Image Sensor	
Light Source	Class 2M visible laser diode at 630nm	CCFL (Cold Cathode Fluorescent Light Source)	
Dimensions (W x D x H)	61mm x 167mm x 41.2mm	75cm x 50cm x 30cm	
Power	USB Hub (5V)	AC 100 to 240V, +10%/-10%, Less than 8W	
User Interface	Keyboard Wedge	WHEATON GUI, including Windows® operating system TCP / IP, ODBC	
Cable Interface	USB	USB2.0 USB 1.1 (B Type)	
Operating System	Factory configured for Windows [*] operating systems compatibility. Also compatible with non-windows operating systems	Windows [*] 7, 2000, XP	
Ambient Operating Tempera- ture	5 to 50°	°C	
Storage Temperature	-20 to 65	5°C	
Operating Humidity	(Non-condensing) 5 to 95°C		

	Plug Style				
[A]	North American Cord, 120V				
[B]	Japan Cord, 100V				
[C]	Europe Cord, 230V				
[D]	UK Cord, 230V				
[F]	Australia / China, 240V				
[G]	Italy / Chile, 230V				
[J]	India Cord, 230V				

Qtv

15

KeepIT[®] Freezer Boxes



- KeepIT^{*} Freezer Boxes provide an ideal method for batching and storing samples
- Six different colors match the colors of CryoELITE[®] Cryogenic Vials, creating alternatives for batching and identifying groups of samples
- KeepIT[®]-25 accommodates up to 25 internal or external threaded cryogenic Vial Sizes: 1.2 - 2mL
- KeepIT*-100 accommodates up to 100 internal threaded cryogenic vials and the KeepIT*-81 accommodates 81 external threaded cryogenic vials (sizes: 1.2 - 2mL)
- Openings in bottom facilitate scanning CryoELITE^{*} 2D Data Matrix Bar Code Inserts
- Made from Eastman Tritan[™] BPA free, shatter resistant resin
- Standard footprint compatible with liquid nitrogen storage shelves and freezer drawers

Cat. No.	Color		Dimensions (L x W x H) (mm)	Qty / Case				
KeepIT [®] -25 For E	KeepIT [®] -25 For External Thread Vials							
W651702-W	White		75 x 75 x 52	10				
W651702-R	Red		75 x 75 x 52	10				
W651702-P	Pink		75 x 75 x 52	10				
W651702-Y	Yellow		75 x 75 x 52	10				
W651702-G	Green		75 x 75 x 52	10				
W651702-B	Blue		75 x 75 x 52	10				
Low Profile Keep	IT [°] -81 For Ex	ternal	Thread Vials					

W651703-W White 130 x 130 x 52 W651703-R Red 130 x 130 x 52

W651703-R	Red	130 x 130 x 52	10
W651703-P	Pink	130 x 130 x 52	10
W651703-Y	Yellow	130 x 130 x 52	10
W651703-G	Green	130 x 130 x 52	10
W651703-B	Blue	130 x 130 x 52	10

Low Profile KeepIT[®]-100 For Internal Thread Vials

Lott i fonto itoopii			
W651704-W	White	130 x 130 x 52	10
W651704-R	Red	130 x 130 x 52	10
W651704-P	Pink	130 x 130 x 52	10
W651704-Y	Yellow	130 x 130 x 52	10
W651704-G	Green	130 x 130 x 52	10
W651704-B	Blue	130 x 130 x 52	10

CryoELITE[®] Benchmate Rack



- For use with both freestanding and round bottom vials
- One hand cap removal of freestanding vials
- Holds 50 cryogenic vials
- Manufactured from polypropylene
- Easily cleaned in an automatic washer or autoclavable at 121°C for 20 minutes
- Non-skid feet offer additional stability for bench work
- Stackable
- Well ID: 12.5mm
- Dimensions (L x W x H): (190 x 100 x 22mm)

Cat. No.	Description	No. of Wells	Qty / Case
W985810	50-Position Rack	5 deep x 10 wide	5

$\mathsf{CryoFile}^\circ$ and $\mathsf{CryoFile}^\circ$ XL Storage Boxes



- Use with cryogenic vials
- Partitions numbered from 1 81 for easy content identification
- Numbering system printed on lid and bottom of box
- Six colors provide easy sample identification
- Water repellent allows for longer durability
- For use with vapor phase of liquid nitrogen
- Directional holes in bottom allow for drainage and orientation of bottom to top of box
- Dimensions (L x W x H):

W651610-R

CryoFile[®] (130 x 130 x 53mm) / CryoFile[®] XL (130 x 130 x 97mm) CryoFile[®] Tissue Box (130 x 130 x 26mm)

Cat. No.	Fits	Color		Qty / Case
CryoFile [®] Storag	e Box			
W651600	1.2 & 2mL Vials	Green		15
W651601	1.2 & 2mL Vials	Yellow		15
W651602	1.2 & 2mL Vials	Pink		15
W651603	1.2 & 2mL Vials	White		15
W651604	1.2 & 2mL Vials	Blue		15
W651605	1.2 & 2mL Vials	Red		15
CryoFile® XL Sto	rage Box			
W651600-XL	3, 4 & 5mL Vials	Green		15
W651601-XL	3, 4 & 5mL Vials	Yellow		15
W651602-XL	3, 4 & 5mL Vials	Pink		15
W651603-XL	3, 4 & 5mL Vials	White		15
W651604-XL	3, 4 & 5mL Vials	Blue		15
W651605-XL	3, 4 & 5mL Vials	Red		15
CryoFile [®] Tissue	Storage Box (holds 25 Tis	sue Vials)		
W651610-G	5mL Tissue Vials	Green		15
W651610-Y	5mL Tissue Vials	Yellow		15
W651610-P	5mL Tissue Vials	Pink		15
W651610-W	5mL Tissue Vials	White		15
W651610-B	5mL Tissue Vials	Blue		15
			-	

Red

FTA[®] Nucleic Acid Collection Storage box

5mL Tissue Vials



- Storage boxes provide an ideal method for batching and storing FTA Nucleic Acid Collection pouches
- For use with small or large FTA cards
- Accommodates two rows of 3" FTA card pouches or one row of 6" FTA Card Pouches
- Removable divider for use with smaller pouches
- Water repellent box material allows for longer durability
- For use at RT, 4°C, -20°C or colder

Cat. No.	Dimensions (L x W x H) (in)	Qty / Case
W651611	18 x 6 x 4	2
W651612	18 x 7 x 4	2

10



Select from Glass, HDPE and PET Vials

- Packaged in 5 utility trays with each partition tray holding 100 vials
- Utility trays serve as a way to store your samples
- For additional organization of your vials, use the WHEATON Vial Rack 868806 or M-T Vial File* W228792
- Cases with 1000 vials are packed in a single plastic bag with caps in a separate bag

Glass

- Made from WHEATON 180 low potassium borosilicate glass that conforms to USP Type I and ASTM E 438 Type I, Class A requirements
- Background counts are consistent and low, ultraviolet transmission is high

Cap Liner Guide

HDPE

- Made from high density polyethylene with lightweight walls for increased counting efficiency
- Manufactured to precise tolerances to avoid jamming

PET

- Vials offer low permeability to solvents and minimal background counts
- Clarity of glass with the safety of plastic
- Vials can be safely incinerated; no harmful gas is generated

Liner Material	Description	Applications
Foamed Polyethylene (PE Foam)	A one piece, three ply coextruded liner consisting of both foamed and solid LDPE. The foam core is sandwiched with solid clear PE.	General Purpose: Broad applications base. Good chemical resistance to acids, alkalis, solvents, alcohols, oils, household cosmetics and aqueous products. Poor for hydrocarbon solvents. Liner provides tight seal.
Pulp / Metal Foil	Aluminum foil bonded to pulp board.	Good barrier properties and resistance to hydrocarbons, oils, ketones and alcohols. Not good for acids or alkalis.
Polyethylene Cone (PE Cone)	Manufactured from polyethylene (LDPE). The unique cone design provides a wedge type seal that not only seals across the top but also across the inside diameter.	Unique problem solving type of liner. This liner is stress crack resistant and offers superior torque retention and excellent sealing characteristics. It is recommended that this liner be tested prior to use for leak seal.

Note: Closures and liners are designed for a variety of applications. Product performance can vary depending on conditions. It is recommended that proper tests be performed to determine the best liner for the application.





Liquid Scintillation Vials

Cape Attached to Vials Polypropylene Foarmed Polyetrylene 22-400 28 x 61 500 986540 20 Glass Pelypropylene Metal Foi / Pulp 22-400 28 x 61 500 986542 20 Glass Urea Metal Foi / Pulp 22-400 28 x 61 500 986546 20 Glass Urea Polyethylene Conc 22-400 28 x 61 500 986560 20 Glass Polyethylene Conc 28 x 61 500 986561 20 Glass Polypropylene Foarmed Polyethylene 24-400 28 x 61 500 986562 20 Glass Urea Metal Foi / Pulp 24-400 28 x 61 500 986702 20 HDPE Polyptropylene Foarmed Polyethylene Diac 24-400 27 x 61 500 986702 20 HDPE Polyptropylene Foarmed Polyethylene 22-400 27 x 61 500 986704 20 HDPE Polyptropylene Foarm	Cat. No.	Size (mL)	Vial Material	Cap Material	Liner Material	Cap Size	Dia. x H (mm)*	Qty / Case
9855/0 20 Glass Pelypropylene Fearmed Pelyethylene 22-400 28 × 61 500 9855/2 20 Glass Urea Metal Fni / Crk 22-400 28 × 61 500 9855/6 20 Glass Urea Pelyethylene Cone 22-400 28 × 61 500 9855/6 20 Glass Urea Pelyethylene Diac 22-400 28 × 61 500 9855/0 20 Glass Pelyethylene Diac 24-400 28 × 61 500 9855/0 20 Glass Urea Metal Foi / Puly 24-400 28 × 61 500 985/0 20 Glass Urea Metal Foi / Puly 24-400 27 × 61 500 985/0 20 HDPE Pelyethylene Cark 500 508 987/0 20 HDPE Urea Metal Foi / Puly 24-400 27 × 61 500 987/0 20 HDPE Urea Pelyethylene 22-400 27 × 61	Caps Attach	ed to Vials						
786542 20 Glass Urea Metal Tol / Cork 22.400 28.61 500 786548 20 Glass Urea Polyethylene Cisc 22.400 28.61 500 786564 20 Glass Polypropylene Formed Polyethylene 24.400 28.61 500 786562 20 Glass Polypropylene Metal Fol / Pulp 24.400 28.61 500 786562 20 Glass Urea Metal Fol / Pulp 24.400 28.61 500 786562 20 Glass Urea Polyethylene Disc 24.400 28.61 500 786570 20 HDFE Polypropylene Formed Polyethylene 22.400 27.61 500 78670 20 HDFE Polypropylene Linerics 22.400 27.61 500 78670 20 HDFE Polypropylene Foamed Polyethylene Cone 22.400 27.861 500 78673 20 PET Polypropylene			Glass	Polypropylene	Foamed Polyethylene	22-400	28 x 61	500
786542 20 Glass Urea Metal Tol / Cork 22.400 28.61 500 786548 20 Glass Urea Polyethylene Cisc 22.400 28.61 500 786564 20 Glass Polypropylene Formed Polyethylene 24.400 28.61 500 786562 20 Glass Polypropylene Metal Fol / Pulp 24.400 28.61 500 786562 20 Glass Urea Metal Fol / Pulp 24.400 28.61 500 786562 20 Glass Urea Polyethylene Disc 24.400 28.61 500 786570 20 HDFE Polypropylene Formed Polyethylene 22.400 27.61 500 78670 20 HDFE Polypropylene Linerics 22.400 27.61 500 78670 20 HDFE Polypropylene Foamed Polyethylene Cone 22.400 27.861 500 78673 20 PET Polypropylene	986541	20	Glass	Polypropylene	Metal Foil / Pulp	22-400	28 x 61	500
Pekstel 20 Glass Urea Polyerbylene Canade Polyerbylene <thcanade polyerbylene<="" th=""> Canade Polyerbyle</thcanade>	986542	20	Glass		Metal Foil / Cork	22-400	28 x 61	500
98550 20 Giass Polypropylene Foamed Polyethylene 24-400 28 x 61 500 98551 20 Giass Urea Polyethylene Disc 24-400 28 x 61 500 98568 20 Giass Urea Polyethylene Disc 24-400 28 x 61 500 986701 20 HDPE Polyethylene Kala Foil / Cork 22-400 27 x 61 500 986701 20 HDPE Polypropylene Metal Foil / Cork 22-400 27 x 61 500 986702 20 HDPE Urea Metal Foil / Cork 22-400 27 x 61 500 986704 20 HDPE Urea Metal Foil / Cork 22-400 27 x 61 500 986730 20 PET Polypropylene Foamed Polyethylene 22-400 27 x 61 500 986732 20 PET Urea Metal Foil / Cork 22-400 27 x 61 500 986734 20 PET Urea	986546	20	Glass	Urea	Polyethylene Cone	22-400	28 x 61	500
098551 20 Glass Polyproprieme Metal Fol / Cork 24-400 28 × 61 500 98652 20 Glass Urea Metal Fol / Cork 24-400 28 × 61 500 986582 20 Glass Urea Polypthylene Disc 24-400 28 × 61 500 986700 20 HDPE Polyproprieme Metal Fol / Cork 24-400 27 × 61 500 986701 20 HDPE Polyproprieme Metal Fol / Cork 24-400 27 × 61 500 986704 20 HDPE Polyproprieme Folor 22-400 27 × 61 500 986704 20 HDPE Polyproprieme Folor 22-400 27 × 61 500 986731 20 PET Polyproprieme Metal Fol / Cork 22-400 27 × 61 500 986734 20 PET Polyproprieme Metal Fol / Poly 22-400 27 × 61 500 986736 20 Glass Polyproprieme </td <td>986548</td> <td>20</td> <td>Glass</td> <td>Urea</td> <td>Polyethylene Disc</td> <td>22-400</td> <td>28 x 61</td> <td>500</td>	986548	20	Glass	Urea	Polyethylene Disc	22-400	28 x 61	500
P86562 20 Glass Urea Metal Foil / Cork 24-400 28 k 61 500 P86568 20 Glass Urea Polyethylene Disc 24-400 28 k 61 500 986701 20 HDPE Polypropylene Foamed Polyethylene 22-400 27 k 61 500 986702 20 HDPE Urea Metal Foil / Cork 22-400 27 k 61 500 986704 20 HDPE Urea Metal Foil / Cork 22-400 27 k 61 500 986704 20 HDPE Urea Polyethylene Core 27 k 61 500 986730 20 PET Polypropylene Metal Foil / Cork 22-400 27 k 61 500 986731 20 PET Urea Metal Foil / Cork 22-400 27 k 61 500 986734 20 PET Urea Metal Foil / Cork 22-400 27 k 61 500 986581 20 Glass Polyptropylene Foamed Polyethylene </td <td>986560</td> <td>20</td> <td>Glass</td> <td>Polypropylene</td> <td>Foamed Polyethylene</td> <td>24-400</td> <td>28 x 61</td> <td>500</td>	986560	20	Glass	Polypropylene	Foamed Polyethylene	24-400	28 x 61	500
986568 20 Glass Urea Polyethylene Disc 24.400 28.51 500 986700 20 HDPE Polypropylene Metal Foil / Pulp 22-400 27.851 500 986702 20 HDPE Urea Metal Foil / Cork 22-400 27.851 500 986702 20 HDPE Urea Metal Foil / Cork 22-400 27.851 500 986704 20 HDPE Polyethylene Linerless 22-400 27.851 500 986730 20 PET Polyethylene Foamed Polyethylene 27.851 500 986731 20 PET Polyethylene Metal Foil / Cork 22-400 27.851 500 986732 20 PET Polyethylene Linerless 22-400 27.861 500 986734 20 PET Polyethylene Linerless 22-400 28.61 500 986732 20 Glass Polyethylene Foamed Polyethylene	986561	20	Glass	Polypropylene	Metal Foil / Pulp	24-400	28 x 61	500
98/2700 20 HDPE Polypropylene Foamed Polyethylene 22-400 27 x 61 500 98/2701 20 HDPE Polypropylene Metal Foil / Cork 22-400 27 x 61 500 98/2702 20 HDPE Urea Metal Foil / Cork 22-400 27 x 61 500 98/2704 20 HDPE Polyethylene Linerless 22-400 27 x 61 500 98/2704 20 HDPE Urea Polyethylene Cork 27 x 61 500 98/2731 20 PET Polypropylene Foamed Polyethylene 27 x 61 500 98/2732 20 PET Urea Metal Foil / Cork 22-400 27 x 61 500 98/2734 20 PET Urea Polyethylene Cork 22-400 27 x 61 500 98/2736 20 PET Urea Polyethylene Cork 22-400 28 x 61 500 98/2736 20 Glass Polyprop	986562	20	Glass	Urea	Metal Foil / Cork	24-400	28 x 61	500
986701 20 HDPE Polypropylene Metal Foil / Pulp 22-400 27 x 61 500 986702 20 HDPE Urea Metal Foil / Cork 22-400 27 x 61 500 986704 20 HDPE Polyethylene Linerless 22-400 27 x 61 500 986704 20 HDPE Urea Polyethylene Cone 22-400 27 x 61 500 986733 20 PET Polypropylene Heat Foil / Pulp 22-400 27 x 61 500 986734 20 PET Polypropylene Metal Foil / Pulp 22-400 27 x 61 500 986734 20 PET Urea Metal Foil / Pulp 22-400 27 x 61 500 986735 20 PET Urea Polyethylene Cone 22-400 28 x 61 500 986581 20 Glass Polypropylene Metal Foil / Cork 22-400 28 x 61 500 986581 20 Glass Urea	986568	20	Glass	Urea	Polyethylene Disc	24-400	28 x 61	500
986701 20 HDPE Polypropylene Metal Foil / Pulp 22-400 27 x 61 500 986702 20 HDPE Urea Metal Foil / Cork 22-400 27 x 61 500 986704 20 HDPE Polyethylene Linerless 22-400 27 x 61 500 986704 20 HDPE Urea Polyethylene Cone 22-400 27 x 61 500 986733 20 PET Polypropylene Heat Foil / Pulp 22-400 27 x 61 500 986734 20 PET Polypropylene Metal Foil / Pulp 22-400 27 x 61 500 986734 20 PET Urea Metal Foil / Pulp 22-400 27 x 61 500 986735 20 PET Urea Polyethylene Cone 22-400 28 x 61 500 986581 20 Glass Polypropylene Metal Foil / Cork 22-400 28 x 61 500 986581 20 Glass Urea								
986702 20 HDPE Urea Metal Foil / Cork 22-400 27 x 61 500 986704 20 HDPE Polyethylene Linerless 22-400 27 x 61 500 986706 20 HDPE Urea Polyethylene Cone 22-400 27 x 61 500 986731 20 PET Polypropylene Metal Foil / Pulp 22-400 27 x 61 500 986732 20 PET Polypropylene Metal Foil / Ork 22-400 27 x 61 500 986736 20 PET Urea Motal Foil / Ork 22-400 27 x 61 500 986736 20 PET Urea Polyethylene 22-400 27 x 61 500 986580 20 Glass Polypropylene Foamed Polyethylene 22-400 28 x 61 500 986581 20 Glass Urea Metal Foil / Pulp 22-400 28 x 61 500 986582 20 Glass Urea Polyet	986700	20	HDPE	Polypropylene	Foamed Polyethylene	22-400	27 x 61	500
985704 20 HDPE Polyethylene Linerless 22-400 27 x 61 500 986706 20 HDPE Urea Polyethylene Cone 22-400 27 x 61 500 986731 20 PET Polypropylene Foamed Polyethylene 22-400 27 x 61 500 986731 20 PET Polypropylene Metal Foil / Cork 22-400 27 x 61 500 986736 20 PET Urea Metal Foil / Cork 22-400 27 x 61 500 986736 20 PET Urea Metal Foil / Cork 22-400 27 x 61 500 986736 20 PET Urea Polyethylene Cone 22-400 28 x 61 500 986581 20 Glass Polypropylene Metal Foil / Cork 22-400 28 x 61 500 986582 20 Glass Urea Metal Foil / Pulp 24-400 28 x 61 500 986591 20 Glass Polypropylene	986701	20	HDPE	Polypropylene	Metal Foil / Pulp	22-400	27 x 61	500
986706 20 HDPE Urea Polyethylene Cone 22-400 27 x 61 500 986730 20 PET Polypropylene Foamed Polyethylene 22-400 27 x 61 500 986731 20 PET Polypropylene Metal Foil / Cork 22-400 27 x 61 500 986734 20 PET Urea Metal Foil / Cork 22-400 27 x 61 500 986734 20 PET Urea Polyethylene Cone 22-400 27 x 61 500 986736 20 PET Urea Polyethylene Cone 22-400 28 x 61 500 986581 20 Glass Polyopylene Foamed Polyethylene 22-400 28 x 61 500 986582 20 Glass Urea Metal Foil / Cork 22-400 28 x 61 500 986581 20 Glass Dulyopylene Foamed Polyethylene 24-400 28 x 61 500 986591 20 Glass Polypropylen	986702	20	HDPE	Urea	Metal Foil / Cork	22-400	27 x 61	500
986730 20 PET Polypropylene Foamed Polyethylene 22-400 27 x 61 500 986731 20 PET Urea Metal Foil / Pulp 22-400 27 x 61 500 986732 20 PET Urea Metal Foil / Cork 22-400 27 x 61 500 986736 20 PET Urea Polyethylene Cone 22-400 27 x 61 500 986736 20 PET Urea Polyethylene Cone 22-400 28 x 61 500 985580 20 Glass Polypropylene Metal Foil / Cork 22-400 28 x 61 500 985581 20 Glass Urea Metal Foil / Cork 22-400 28 x 61 500 986582 20 Glass Urea Polypropylene Kat Foil / Cork 22-400 28 x 61 500 986570 20 Glass Polypropylene Metal Foil / Pulp 24-400 28 x 61 500 986710 20 HDPE	986704	20	HDPE	Polyethylene	Linerless	22-400	27 x 61	500
986731 20 PET Polypropylene Metal Foil / Pulp 22-400 27 x 61 500 986732 20 PET Urea Metal Foil / Ork 22-400 27 x 61 500 986734 20 PET Urea Metal Foil / Ork 22-400 27 x 61 500 986736 20 PET Urea Polyptylene Cone 22-400 27 x 61 500 Caps Packaged Separately 986580 20 Glass Polypropylene Foamed Polyethylene 22-400 28 x 61 500 986581 20 Glass Urea Polypropylene Coamed Polyethylene 22-400 28 x 61 500 986582 20 Glass Urea Polypropylene Coamed Polyethylene 24-400 28 x 61 500 986590 20 Glass Polypropylene Foamed Polyethylene 24-400 28 x 61 500 986710 20 HDPE Polypropylene Foamed Polyethylene 22-400 27 x 61 500	986706	20	HDPE	Urea	Polyethylene Cone	22-400	27 x 61	500
986731 20 PET Polypropylene Metal Foil / Pulp 22-400 27 x 61 500 986732 20 PET Urea Metal Foil / Ork 22-400 27 x 61 500 986734 20 PET Urea Metal Foil / Ork 22-400 27 x 61 500 986736 20 PET Urea Polyptylene Cone 22-400 27 x 61 500 Caps Packaged Separately 986580 20 Glass Polypropylene Foamed Polyethylene 22-400 28 x 61 500 986581 20 Glass Urea Polypropylene Coamed Polyethylene 22-400 28 x 61 500 986582 20 Glass Urea Polypropylene Coamed Polyethylene 24-400 28 x 61 500 986590 20 Glass Polypropylene Foamed Polyethylene 24-400 28 x 61 500 986710 20 HDPE Polypropylene Foamed Polyethylene 22-400 27 x 61 500								
986732 20 PET Urea Metal Foil / Cork 22-400 27 x 61 500 986734 20 PET Polyethylene Linerless 22-400 27 x 61 500 986736 20 PET Urea Polyethylene Cone 22-400 27 x 61 500 Caps Packaged Separately 9 9 9 20 Glass Polypropylene Metal Foil / Pulp 22-400 28 x 61 500 986581 20 Glass Urea Polyethylene 22-400 28 x 61 500 986582 20 Glass Urea Polyethylene Cone 22-400 28 x 61 500 986586 20 Glass Polypropylene Foamed Polyethylene 24-400 28 x 61 500 986591 20 Glass Polypropylene Foamed Polyethylene 22-400 27 x 61 500 986710 20 HDPE Polypropylene Metal Foil / Pulp 22-400 27 x 61 500 986	986730	20	PET	Polypropylene	Foamed Polyethylene	22-400	27 x 61	500
986734 20 PET Polyethylene Linerless 22-400 27 x 61 500 986736 20 PET Urea Polyethylene Cone 22-400 27 x 61 500 Caps Packaged Separately 986580 20 Glass Polypropylene Foamed Polyethylene 22-400 28 x 61 500 986581 20 Glass Urea Metal Foil / Pulp 22-400 28 x 61 500 986582 20 Glass Urea Metal Foil / Pulp 22-400 28 x 61 500 986580 20 Glass Urea Polyethylene Cone 22-400 28 x 61 500 986591 20 Glass Polypropylene Foamed Polyethylene 24-400 28 x 61 500 986710 20 HDPE Polypropylene Foamed Polyethylene 22-400 27 x 61 500 986711 20 HDPE Polypropylene Metal Foil / Pulp 22-400 27 x 61 500 986712	986731	20	PET	Polypropylene	Metal Foil / Pulp	22-400	27 x 61	500
986736 20 PET Urea Polyethylene Cone 22-400 27 x 61 500 Caps Packaged Separately 986580 20 Glass Polypropylene Foamed Polyethylene 22-400 28 x 61 500 986581 20 Glass Polypropylene Metal Foil / Pulp 22-400 28 x 61 500 986582 20 Glass Urea Metal Foil / Pulp 22-400 28 x 61 500 986582 20 Glass Urea Polyethylene Cone 22-400 28 x 61 500 986591 20 Glass Polypropylene Foamed Polyethylene 24-400 28 x 61 500 986710 20 HDPE Polypropylene Foamed Polyethylene 22-400 27 x 61 500 986711 20 HDPE Polypropylene Metal Foil / Pulp 22-400 27 x 61 500 986714 20 HDPE Polypropylene Metal Foil / Pulp 22-400 27 x 61 500 986724 <td>986732</td> <td>20</td> <td>PET</td> <td>Urea</td> <td>Metal Foil / Cork</td> <td>22-400</td> <td>27 x 61</td> <td></td>	986732	20	PET	Urea	Metal Foil / Cork	22-400	27 x 61	
Caps Packaged Separately Foamed Polyethylene 22-400 28 x 61 500 986581 20 Glass Polypropylene Metal Foil / Pulp 22-400 28 x 61 500 986582 20 Glass Urea Metal Foil / Cork 22-400 28 x 61 500 986582 20 Glass Urea Polyptylene Cone 22-400 28 x 61 500 986590 20 Glass Polypropylene Foamed Polyethylene 24-400 28 x 61 500 986591 20 Glass Polypropylene Foamed Polyethylene 24-400 28 x 61 500 986710 20 HDPE Polypropylene Foamed Polyethylene 22-400 27 x 61 500 986711 20 HDPE Polypropylene Metal Foil / Pulp 22-400 27 x 61 500 986724 20 HDPE Polypropylene Metal Foil / Pulp 22-400 27 x 61 500 986724 20 HDPE Polyethylene <td< td=""><td>986734</td><td></td><td>PET</td><td>Polyethylene</td><td>Linerless</td><td>22-400</td><td></td><td>500</td></td<>	986734		PET	Polyethylene	Linerless	22-400		500
986580 20 Glass Polypropylene Foamed Polyethylene 22-400 28 × 61 500 986581 20 Glass Polypropylene Metal Foil / Pulp 22-400 28 × 61 500 986582 20 Glass Urea Polyethylene Cone 22-400 28 × 61 500 986580 20 Glass Urea Polyethylene Cone 22-400 28 × 61 500 986591 20 Glass Polypropylene Foamed Polyethylene 24-400 28 × 61 500 986710 20 HDPE Polypropylene Foamed Polyethylene 22-400 27 × 61 500 986712 20 HDPE Polypropylene Foamed Polyethylene 22-400 27 × 61 500 986714 20 HDPE Polypropylene Metal Foil / Pulp 22-400 27 × 61 500 986722 20 HDPE Polyethylene Linerless 22-400 27 × 61 1000 986724 20 HDP	986736	20	PET	Urea	Polyethylene Cone	22-400	27 x 61	500
986580 20 Glass Polypropylene Foamed Polyethylene 22-400 28 × 61 500 986581 20 Glass Polypropylene Metal Foil / Pulp 22-400 28 × 61 500 986582 20 Glass Urea Polyethylene Cone 22-400 28 × 61 500 986580 20 Glass Urea Polyethylene Cone 22-400 28 × 61 500 986591 20 Glass Polypropylene Foamed Polyethylene 24-400 28 × 61 500 986710 20 HDPE Polypropylene Foamed Polyethylene 22-400 27 × 61 500 986712 20 HDPE Polypropylene Foamed Polyethylene 22-400 27 × 61 500 986714 20 HDPE Polypropylene Metal Foil / Pulp 22-400 27 × 61 500 986722 20 HDPE Polyethylene Linerless 22-400 27 × 61 1000 986724 20 HDP	Caps Packa	ged Separately	1					
986581 20 Glass Polypropylene Metal Foil / Pulp 22-400 28 × 61 500 986582 20 Glass Urea Metal Foil / Cork 22-400 28 × 61 500 986586 20 Glass Urea Polyetpylene Cone 22-400 28 × 61 500 986590 20 Glass Polypropylene Foamed Polyetpylene 24-400 28 × 61 500 986591 20 Glass Polypropylene Foamed Polyetpylene 24-400 28 × 61 500 986710 20 HDPE Polypropylene Foamed Polyetpylene 22-400 27 × 61 500 986711 20 HDPE Polypropylene Metal Foil / Pulp 22-400 27 × 61 500 986721 20 HDPE Polypropylene Metal Foil / Pulp 22-400 27 × 61 500 986724 20 HDPE Polyetpylene Linerless 22-400 27 × 61 500 986726 20 HDPE </td <td></td> <td>5 1 2</td> <td></td> <td>Polypropylene</td> <td>Foamed Polvethylene</td> <td>22-400</td> <td>28 x 61</td> <td>500</td>		5 1 2		Polypropylene	Foamed Polvethylene	22-400	28 x 61	500
986582 20 Glass Urea Polyethylene Cone 22-400 28 x 61 500 986586 20 Glass Urea Polyethylene Cone 22-400 28 x 61 500 986590 20 Glass Polypropylene Foamed Polyethylene 24-400 28 x 61 500 986591 20 Glass Polypropylene Metal Foil / Pulp 24-400 28 x 61 500 986710 20 HDPE Polypropylene Metal Foil / Pulp 22-400 27 x 61 500 986711 20 HDPE Polypropylene Metal Foil / Pulp 22-400 27 x 61 500 986712 20 HDPE Polypropylene Metal Foil / Pulp 22-400 27 x 61 500 986714 20 HDPE Polypropylene Metal Foil / Cork 22-400 27 x 61 500 986712 20 HDPE Polypthylene Linerless 22-400 27 x 61 500 986722 20 HDPE								
986586 20 Glass Urea Polyethylene Cone 22-400 28 x 61 500 986590 20 Glass Polypropylene Foamed Polyethylene 24-400 28 x 61 500 986591 20 Glass Polypropylene Metal Foil / Pulp 24-400 28 x 61 500 986710 20 HDPE Polypropylene Foamed Polyethylene 22-400 27 x 61 500 986710 20 HDPE Polypropylene Foamed Polyethylene 22-400 27 x 61 500 986711 20 HDPE Polypropylene Metal Foil / Pulp 22-400 27 x 61 1000 986714 20 HDPE Polypropylene Metal Foil / Pulp 22-400 27 x 61 1000 986714 20 HDPE Polyethylene Linerless 22-400 27 x 61 1000 986716 20 HDPE Urea Metal Foil / Cork 22-400 27 x 61 500 986750 20 PET </td <td></td> <td></td> <td></td> <td>,, ,,</td> <td></td> <td></td> <td></td> <td></td>				,, ,,				
986590 20 Glass Polypropylene Foamed Polyethylene 24-400 28 x 61 500 986591 20 Glass Polypropylene Metal Foil / Pulp 24-400 28 x 61 500 986710 20 HDPE Polypropylene Foamed Polyethylene 22-400 27 x 61 500 986710 20 HDPE Polypropylene Foamed Polyethylene 22-400 27 x 61 500 986711 20 HDPE Polypropylene Metal Foil / Pulp 22-400 27 x 61 500 986712 20 HDPE Polypropylene Metal Foil / Pulp 22-400 27 x 61 1000 986714 20 HDPE Polyethylene Linerless 22-400 27 x 61 1000 986712 20 HDPE Polyethylene Linerless 22-400 27 x 61 1000 986712 20 HDPE Urea Metal Foil / Cork 22-400 27 x 61 1000 986726 20 HDPE<				Urea				
986591 20 Glass Polypropylene Metal Foil / Pulp 24-400 28 x 61 500 986710 20 HDPE Polypropylene Foamed Polyethylene 22-400 27 x 61 500 986720 20 HDPE Polypropylene Foamed Polyethylene 22-400 27 x 61 1000 986721 20 HDPE Polypropylene Metal Foil / Pulp 22-400 27 x 61 500 986721 20 HDPE Polypropylene Metal Foil / Pulp 22-400 27 x 61 500 986724 20 HDPE Polyethylene Linerless 22-400 27 x 61 500 986722 20 HDPE Polyethylene Linerless 22-400 27 x 61 1000 986726 20 HDPE Urea Metal Foil / Cork 22-400 27 x 61 500 986750 20 PET Polypropylene Foamed Polyethylene 22-400 27 x 61 500 986740 20 PET				Polypropylene				
986710 20 HDPE Polypropylene Foamed Polyethylene 22-400 27 x 61 500 986720 20 HDPE Polypropylene Foamed Polyethylene 22-400 27 x 61 1000 986711 20 HDPE Polypropylene Metal Foil / Pulp 22-400 27 x 61 500 986721 20 HDPE Polypropylene Metal Foil / Pulp 22-400 27 x 61 1000 986714 20 HDPE Polyethylene Linerless 22-400 27 x 61 1000 986724 20 HDPE Polyethylene Linerless 22-400 27 x 61 1000 986716 20 HDPE Urea Metal Foil / Cork 22-400 27 x 61 1000 986716 20 HDPE Urea Polyethylene Cone 22-400 27 x 61 500 986750 20 PET Polypropylene Foamed Polyethylene 22-400 27 x 61 500 986751 20 PET	986591	20	Glass	,, ,,		24-400	28 x 61	500
986720 20 HDPE Polypropylene Foamed Polyethylene 22-400 27 x 61 1000 986711 20 HDPE Polypropylene Metal Foil / Pulp 22-400 27 x 61 500 986721 20 HDPE Polypropylene Metal Foil / Pulp 22-400 27 x 61 500 986724 20 HDPE Polyethylene Linerless 22-400 27 x 61 500 986722 20 HDPE Polyethylene Linerless 22-400 27 x 61 1000 986722 20 HDPE Urea Metal Foil / Cork 22-400 27 x 61 1000 986726 20 HDPE Urea Polyethylene Cone 22-400 27 x 61 500 986726 20 HDPE Urea Polyethylene 22-400 27 x 61 500 986750 20 PET Polypropylene Foamed Polyethylene 22-400 27 x 61 500 986751 20 PET Polypropylene		-						
986720 20 HDPE Polypropylene Foamed Polyethylene 22-400 27 x 61 1000 986711 20 HDPE Polypropylene Metal Foil / Pulp 22-400 27 x 61 500 986711 20 HDPE Polypropylene Metal Foil / Pulp 22-400 27 x 61 500 986714 20 HDPE Polyethylene Linerless 22-400 27 x 61 500 986724 20 HDPE Polyethylene Linerless 22-400 27 x 61 1000 986722 20 HDPE Urea Metal Foil / Cork 22-400 27 x 61 1000 986726 20 HDPE Urea Polyethylene Cone 22-400 27 x 61 500 986726 20 HDPE Urea Polyethylene Cone 22-400 27 x 61 500 986750 20 PET Polypropylene Foamed Polyethylene 22-400 27 x 61 500 986751 20 PET Polyprop	986710	20	HDPE	Polypropylene	Foamed Polyethylene	22-400	27 x 61	500
986711 20 HDPE Polypropylene Metal Foil / Pulp 22-400 27 x 61 500 986721 20 HDPE Polypropylene Metal Foil / Pulp 22-400 27 x 61 1000 986714 20 HDPE Polyethylene Linerless 22-400 27 x 61 500 986724 20 HDPE Polyethylene Linerless 22-400 27 x 61 1000 986724 20 HDPE Polyethylene Linerless 22-400 27 x 61 1000 986726 20 HDPE Urea Metal Foil / Cork 22-400 27 x 61 500 986726 20 HDPE Urea Polyethylene Cone 22-400 27 x 61 500 986726 20 HDPE Urea Polyethylene Cone 22-400 27 x 61 500 986740 20 PET Polypropylene Foamed Polyethylene 22-400 27 x 61 500 986751 20 PET Po	986720	20	HDPE		Foamed Polyethylene	22-400	27 x 61	1000
986721 20 HDPE Polypropylene Metal Foil / Pulp 22-400 27 x 61 1000 986714 20 HDPE Polyethylene Linerless 22-400 27 x 61 500 986724 20 HDPE Polyethylene Linerless 22-400 27 x 61 1000 986722 20 HDPE Urea Metal Foil / Cork 22-400 27 x 61 1000 986722 20 HDPE Urea Metal Foil / Cork 22-400 27 x 61 1000 986726 20 HDPE Urea Polyethylene Cone 22-400 27 x 61 500 986726 20 HDPE Urea Polyethylene Cone 22-400 27 x 61 500 986726 20 PET Polypropylene Foamed Polyethylene 22-400 27 x 61 500 986750 20 PET Polypropylene Ketal Foil / Pulp 22-400 27 x 61 500 986751 20 PET Polypropylene	986711	20	HDPE	Polypropylene	Metal Foil / Pulp		27 x 61	500
986724 20 HDPE Polyethylene Linerless 22-400 27 x 61 1000 986722 20 HDPE Urea Metal Foil / Cork 22-400 27 x 61 1000 986722 20 HDPE Urea Polyethylene Cone 22-400 27 x 61 1000 986726 20 HDPE Urea Polyethylene Cone 22-400 27 x 61 500 986750 20 PET Polypropylene Foamed Polyethylene 22-400 27 x 61 1000 986751 20 PET Polypropylene Metal Foil / Pulp 22-400 27 x 61 500 986751 20 PET Polypropylene Metal Foil / Pulp 22-400 27 x 61 500 986754 20 PET Polypropylene Metal Foil / Pulp 22-400 27 x 61 500 986754 20 PET Polyethylene Linerless 22-400 27 x 61 500 986752 20 PET Polyethylene<		20	HDPE	Polypropylene	Metal Foil / Pulp	22-400	27 x 61	1000
986722 20 HDPE Urea Metal Foil / Cork 22-400 27 x 61 1000 986716 20 HDPE Urea Polyethylene Cone 22-400 27 x 61 500 986726 20 HDPE Urea Polyethylene Cone 22-400 27 x 61 1000 986750 20 PET Polypropylene Foamed Polyethylene 22-400 27 x 61 500 986751 20 PET Polypropylene Metal Foil / Pulp 22-400 27 x 61 500 986751 20 PET Polypropylene Metal Foil / Pulp 22-400 27 x 61 500 986754 20 PET Polypropylene Metal Foil / Pulp 22-400 27 x 61 1000 986754 20 PET Polyethylene Linerless 22-400 27 x 61 1000 986752 20 PET Polyethylene Linerless 22-400 27 x 61 1000 986752 20 PET Urea	986714	20	HDPE	Polyethylene	Linerless	22-400	27 x 61	500
986716 20 HDPE Urea Polyethylene Cone 22-400 27 x 61 500 986726 20 HDPE Urea Polyethylene Cone 22-400 27 x 61 1000 986726 20 PET Polypropylene Foamed Polyethylene 22-400 27 x 61 500 986740 20 PET Polypropylene Foamed Polyethylene 22-400 27 x 61 1000 986751 20 PET Polypropylene Metal Foil / Pulp 22-400 27 x 61 500 986741 20 PET Polypropylene Metal Foil / Pulp 22-400 27 x 61 500 986754 20 PET Polyethylene Linerless 22-400 27 x 61 1000 986754 20 PET Polyethylene Linerless 22-400 27 x 61 500 986752 20 PET Urea Metal Foil / Cork 22-400 27 x 61 500 986742 20 PET Urea	986724	20	HDPE	Polyethylene	Linerless	22-400	27 x 61	1000
986726 20 HDPE Urea Polyethylene Cone 22-400 27 x 61 1000 986750 20 PET Polypropylene Foamed Polyethylene 22-400 27 x 61 500 986740 20 PET Polypropylene Foamed Polyethylene 22-400 27 x 61 1000 986751 20 PET Polypropylene Metal Foil / Pulp 22-400 27 x 61 500 986741 20 PET Polypropylene Metal Foil / Pulp 22-400 27 x 61 500 986754 20 PET Polypthylene Linerless 22-400 27 x 61 500 986744 20 PET Polyethylene Linerless 22-400 27 x 61 500 986752 20 PET Urea Metal Foil / Cork 22-400 27 x 61 500 986742 20 PET Urea Metal Foil / Cork 22-400 27 x 61 500 986756 20 PET Urea	986722	20	HDPE	Urea	Metal Foil / Cork	22-400	27 x 61	1000
986750 20 PET Polypropylene Foamed Polyethylene 22-400 27 x 61 500 986740 20 PET Polypropylene Foamed Polyethylene 22-400 27 x 61 1000 986751 20 PET Polypropylene Metal Foil / Pulp 22-400 27 x 61 500 986741 20 PET Polypropylene Metal Foil / Pulp 22-400 27 x 61 500 986754 20 PET Polyethylene Linerless 22-400 27 x 61 500 986744 20 PET Polyethylene Linerless 22-400 27 x 61 500 986752 20 PET Urea Metal Foil / Cork 22-400 27 x 61 1000 986742 20 PET Urea Metal Foil / Cork 22-400 27 x 61 500 986756 20 PET Urea Metal Foil / Cork 22-400 27 x 61 1000 986756 20 PET Urea	986716	20	HDPE	Urea	Polyethylene Cone	22-400	27 x 61	500
986740 20 PET Polypropylene Foamed Polyethylene 22-400 27 x 61 1000 986751 20 PET Polypropylene Metal Foil / Pulp 22-400 27 x 61 500 986741 20 PET Polypropylene Metal Foil / Pulp 22-400 27 x 61 1000 986754 20 PET Polyethylene Linerless 22-400 27 x 61 500 986744 20 PET Polyethylene Linerless 22-400 27 x 61 1000 986752 20 PET Urea Metal Foil / Cork 22-400 27 x 61 500 986742 20 PET Urea Metal Foil / Cork 22-400 27 x 61 500 986742 20 PET Urea Metal Foil / Cork 22-400 27 x 61 1000 986756 20 PET Urea Polyethylene Cone 22-400 27 x 61 500	986726	20	HDPE	Urea	Polyethylene Cone	22-400	27 x 61	1000
986740 20 PET Polypropylene Foamed Polyethylene 22-400 27 x 61 1000 986751 20 PET Polypropylene Metal Foil / Pulp 22-400 27 x 61 500 986741 20 PET Polypropylene Metal Foil / Pulp 22-400 27 x 61 1000 986754 20 PET Polyethylene Linerless 22-400 27 x 61 500 986744 20 PET Polyethylene Linerless 22-400 27 x 61 1000 986752 20 PET Urea Metal Foil / Cork 22-400 27 x 61 500 986742 20 PET Urea Metal Foil / Cork 22-400 27 x 61 500 986742 20 PET Urea Metal Foil / Cork 22-400 27 x 61 1000 986756 20 PET Urea Polyethylene Cone 22-400 27 x 61 500								
986751 20 PET Polypropylene Metal Foil / Pulp 22-400 27 x 61 500 986741 20 PET Polypropylene Metal Foil / Pulp 22-400 27 x 61 1000 986754 20 PET Polyethylene Linerless 22-400 27 x 61 500 986744 20 PET Polyethylene Linerless 22-400 27 x 61 1000 986752 20 PET Urea Metal Foil / Cork 22-400 27 x 61 500 986742 20 PET Urea Metal Foil / Cork 22-400 27 x 61 500 986752 20 PET Urea Metal Foil / Cork 22-400 27 x 61 500 986756 20 PET Urea Metal Foil / Cork 22-400 27 x 61 1000 986756 20 PET Urea Polyethylene Cone 22-400 27 x 61 500	986750	20	PET	Polypropylene	Foamed Polyethylene	22-400	27 x 61	500
986741 20 PET Polypropylene Metal Foil / Pulp 22-400 27 x 61 1000 986754 20 PET Polyethylene Linerless 22-400 27 x 61 500 986744 20 PET Polyethylene Linerless 22-400 27 x 61 1000 986752 20 PET Urea Metal Foil / Cork 22-400 27 x 61 500 986742 20 PET Urea Metal Foil / Cork 22-400 27 x 61 500 986756 20 PET Urea Metal Foil / Cork 22-400 27 x 61 1000 986756 20 PET Urea Metal Foil / Cork 22-400 27 x 61 1000	986740	20	PET	Polypropylene	Foamed Polyethylene	22-400	27 x 61	1000
986754 20 PET Polyethylene Linerless 22-400 27 x 61 500 986744 20 PET Polyethylene Linerless 22-400 27 x 61 1000 986752 20 PET Urea Metal Foil / Cork 22-400 27 x 61 500 986742 20 PET Urea Metal Foil / Cork 22-400 27 x 61 500 986756 20 PET Urea Polyethylene Cone 22-400 27 x 61 500	986751	20	PET		Metal Foil / Pulp	22-400	27 x 61	500
986744 20 PET Polyethylene Linerless 22-400 27 x 61 1000 986752 20 PET Urea Metal Foil / Cork 22-400 27 x 61 500 986742 20 PET Urea Metal Foil / Cork 22-400 27 x 61 1000 986756 20 PET Urea Metal Foil / Cork 22-400 27 x 61 1000 986756 20 PET Urea Polyethylene Cone 22-400 27 x 61 500	986741	20	PET	Polypropylene	Metal Foil / Pulp	22-400	27 x 61	1000
986752 20 PET Urea Metal Foil / Cork 22-400 27 x 61 500 986742 20 PET Urea Metal Foil / Cork 22-400 27 x 61 1000 986756 20 PET Urea Polyethylene Cone 22-400 27 x 61 500	986754		PET	Polyethylene	Linerless	22-400	27 x 61	
986742 20 PET Urea Metal Foil / Cork 22-400 27 x 61 1000 986756 20 PET Urea Polyethylene Cone 22-400 27 x 61 500				Polyethylene	Linerless	22-400	27 x 61	
986756 20 PET Urea Polyethylene Cone 22-400 27 x 61 500					Metal Foil / Cork	22-400		
986746 20 PET Urea Polyethylene Cone 22-400 27 x 61 1000								
	986746	20	PET	Urea	Polyethylene Cone	22-400	27 x 61	1000

*Measurement taken with cap attached.

Glass Liquid Scintillation Vial

(Without Screw Caps)

- Made from WHEATON 180 low potassium borosilicate glass that conforms to USP Type I and ASTM E 438 Type I, Class A requirements
- Background counts are consistent and low, ultraviolet transmission is high
- Screw caps can be purchased separately
- Packaged in 5 utility trays with each partitioned tray holding 100 vials each
- Utility trays serve as a way to store your samples
- For additional organization of your vials use the WHEATON Vial Rack 868806 or M-T Vial File® W228792

Cat. No.	Size (mL)	Cap Size	Dia. x H (mm)	Qty / Case
986532	20	22-400	28 x 57	500

Liquid Scintillation Vial Screw Caps

- Screw caps for WHEATON liquid scintillation vials
- Use as replacement caps or for vials that are provided without caps



- Choose the right size screw cap for your vial
- Select cap and liner material for your application
- Not autoclavable

Cat. No.	Cap Size (mm)	Cap Material	Cap Liner Material	Qty / Case
241009	15-425	Urea	Metal Foil	1000
240804	22-400	Polypropylene	Metal Foil	1000
241017	22-400	Urea	Metal Foil	1000
240817	22-400	Urea	Polyethylene Disc	1000
240917	22-400	Urea	PE Cone	1000
241317	22-400	Polyethylene	Linerless	1000
240805	24-400	Polypropylene	Foil / Pulp	1000
241018	24-400	Urea	Metal Foil	1000
240818	24-400	Urea	Polyethylene Disc	1000

Omni-Vial[®], Polypropylene

- 4mL polypropylene vial for wide variety of lab applications Press-fit cap made from polypropylene
- Vials and caps are packed separately in two polybags containing 500 each
- Vial can be autoclaved for 15 minutes at 121°C at 15 psi

Cat. No.	Size (mL)	Liner Material	Dia. x H (mm)	Qty / Case
225402	4	Linerless	13 x 57	1000

Scintillation Vial, HDPE



Quarter Turn Hanging Cap

- 6mL vial made from high density polyethylene
- Hanging cap allows for suspending vial in 20mL vial with 22mm neck finish
- Dimensions with cap attached: 17mm x 57mm
- For additional organization of your vials use the WHEATON Vial Rack 868810
- Polypropylene cap included

Cat. No.	Сар Туре	Liner Material	Qty / Case
225414	Quarter Turn	Linerless	1000
225415	Quarter Turn Hanging Style	Linerless	1000

Sampule[®] Vials

high

- 6mL vial made from glass or HDPE
- Glass vials made from WHEATON 180 low potassium borosilicate glass that conforms to ASTM E 438 Type I, Class A and USP Type I requirements



- HDPE vials are economical choice for scintillation counting
- Caps packaged separately
- For additional organization of your vials use the WHEATON Vial Rack 868810

Cat. No.	Cap Material	Liner Matertial	Cap Size	Dia. x H (mm)	Qty / Case
Glass					
986491	Urea	Metal Foil / Pulp	13-425	17 x 58	1000
986492	Urea	Metal Foil / Pulp	15-425	17 x 58	1000
HDPE					
986644	Polypropyle	ene Linerless	18mm	17 x 57	1000
986645	Polypropyle	ene Linerless	18mm	17 x 57	2000

Culture Vial

- Culture vials feature deep-skirted screw caps to allow safer, more dependable handling when working with infectious materials
- Vials are manufactured from WHEATON 33 low extractable borosilicate glass that conforms to USP Type I and ASTM E 438 Type I, Class A requirements



- Pre-attached deep skirted solid-top black phenolic screw cap with 14B rubber liner
- Autoclavable
- Vials packaged in corrugated trays with partitions
- Use M-T Vial File® (Cat. No. 228780) for storing 4mL vials and (Cat. No. W228790) for storing 8mL vials

Cat. No.	Size (mL)	*Dia. x H (mm)	Cap Size	Qty / Case
225142	4	15 x 51	13-415	144
225144	8	17 x 70	15-415	144
225145	12	19 x 72	15-415	144

*Measurement taken with cap attached.



Glass

HDPE

EPA Vial, 40mL

 Ideal for use in water sampling according to EPA 40 CFR 136, "Guidelines for Establishing Test Procedures for the Analysis of Pollutants"



- Clear vials manufactured from WHEATON 33 low extractable borosilicate glass that conforms to USP Type I and ASTM E438 Type I, Class A requirements
- Amber vials manufactured from WHEATON 320 amber glass that conforms to USP Type I requirements for light transmission to protect light-sensitive products
- Caps attached to vials
- Vials packaged in convenient trays for ease of use

Cat. No.	Size (mL)	Size (dr)	*Dia. x H (mm)	Cap Size	Qty / Case
Clear Vial	with Open Top	Black Pheno	olic PTFE Faced S	ilicone Line	ed Cap
225310	40	10	28 x 98	24-400	72
Amber Via	al with Open To	op White Poly	propylene PTFE I	Faced Silico	ne Lined
Сар					
225315	40	10	28 x 98	24-400	72

*Measurement taken with cap attached.

Replacement 24-400 Screw Caps & Septa

Cat. No.	Description	Qty / Case
W240518	Black Phenolic Open Top Screw Cap w/o Septa	200
W224600	White Glass-Filled Open Top Polypropylene Cap with Bonded 5 mils PTFE / 120 mils Silicone Septa	200

Dilution Vial

- Vial is marked with a blue line at the 3mL level
- Vials are manufactured from WHEATON 33 low extractable borosilicate glass that conforms to USP Type I and ASTM E 438 Type I, Class A requirements

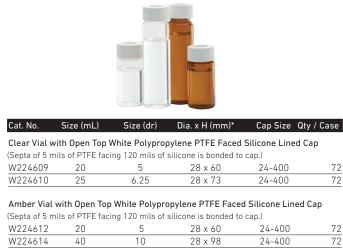


- Autoclavable
- Vials are packaged in corrugated trays with partitions
- Use M-T Vial File[®] (Cat. No. 228780) for storing vials

Size (mL)	*Dia. x H (mm)	Cap Size	Qty / Case
4	15 x 48	13-425	144
	Size (mL) 4		

*Measurement taken with cap attached.

Vials for Environmental Analysis



*Cap on

WHEATON® AUTOSAMPLER VIALS

WHEATON's selection of Chromatography Vials and accessories offers quality, value and reliability. WHEATON chromatography vials are designed for trouble-free operation in most autosamplers. 12 x 32 autosampler vials are offered in variety of finishes for both GC and HPLC applications. Closures are available in variety of colors and septa materials to ensure chemical compatibility with your sample.

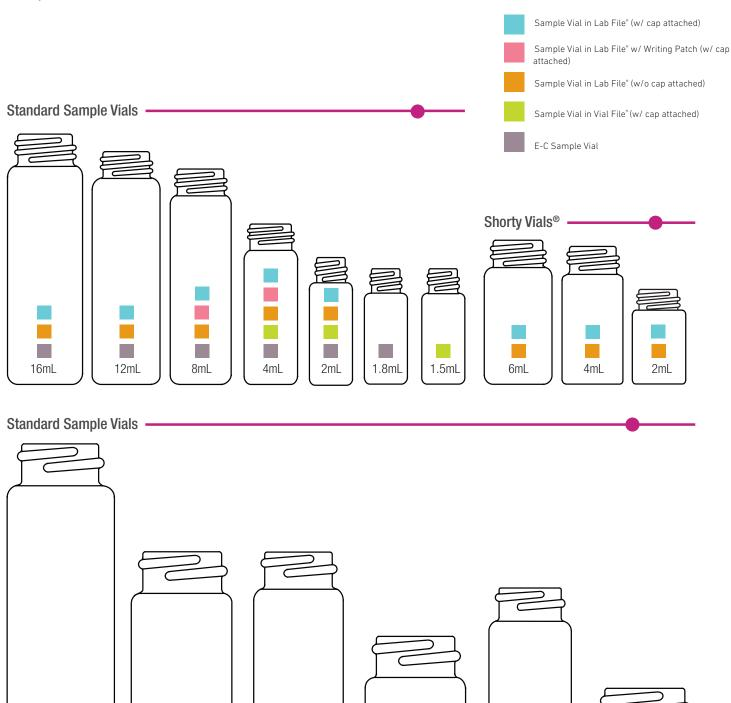
- > WHEATON offers 12 x 32mm autosampler, headspace and shell vials
- > Screw thread, crimp top and snap cap vial finishes available for 12 x 32mm vials
- > Purchase vials and caps separately or together in Convenience Packs
- Glass vials are manufactured from Type I borosilicate glass
- Limited volume inserts are available for microsampling applications



161 Vials

60mL

Sample Vial Sizer Guide (Approximate Size)



25mL

30mL

40mL

24mL

20mL

Sample Vials in Lab File[®] (With Caps Attached)





Shorty Vials®

- Sample vials with caps attached to vial help maintain cleanliness
- Lab File* with partitioned trays provides an easy way to inventory samples or to store empty vials
- Clear vials made from low extractable borosilicate glass to provide superior chemical resistance
- Clear vials conform to USP Type I and ASTM E 438 Type I, Class A requirements
- Amber vials made from borosilicate glass that conforms to USP Type I requirements for light transmission



Standard Clear and Amber Vials

- Shorty Vials[®] feature a low profile for greater stability and less dead volume
- 14B rubber lined black phenolic screw cap for aqueous samples
- PTFE / 14B rubber lined black phenolic screw cap for organic samples
- Replacement caps can be purchased separately
- Vials and caps are autoclavable

Cat. No.	Color	Size (mL)	Size (dr)	Cap Material	Cap Description	Liner Material	Cap Size	Dia. x H (mm)	Qty / Case	Fits M-T File®	Fits Vial Rack
Shorty Vials	with Ca	ps Attached									
W225291	Clear	2	.5	Black Phenolic	Solid Top	14B Rubber	13-425	15 x 31	200	228780	868804
W224606	Clear	2	.5	Black Phenolic	Solid Top	PTFE / 14B Rubber	13-425	15 x 31	200	228780	868804
W225292	Clear	4	1	Black Phenolic	Solid Top	14B Rubber	15-425	17 x 41	200	—	868810
W224607	Clear	4	1	Black Phenolic	Solid Top	PTFE / 14B Rubber	15-425	17 x 41	200	_	868810
W225293	Clear	6	1.5	Black Phenolic	Solid Top	14B Rubber	15-425	19 x 43	200	_	
W224608	Clear	6	1.5	Black Phenolic	Solid Top	PTFE / 14B Rubber	15-425	19 x 43	200	_	
Standard Vi	als with	Caps Attach	ed								
224881	Clear	2	.5	Black Phenolic	Solid Top	14B Rubber	8-425	12 x 38	288	228778	985800
W224581	Clear	2	.5	Black Phenolic	Solid Top	PTFE / 14B Rubber	8-425	12 x 38	288	228778	985800
224981	Amber	2	.5	Black Phenolic	Solid Top	14B Rubber	8-425	12 x 38	288	228778	985800
W224681	Amber	2	.5	Black Phenolic	Solid Top	PTFE / 14B Rubber	8-425	12 x 38	288	228778	985800
225081	Clear	2	.5	White Urea	Solid Top	Metal Foil / Pulp	8-425	12 x 38	288	228778	985800
224882	Clear	4	1	Black Phenolic	Solid Top	14B Rubber	13-425	15 x 48	144	228780	868804
W224582	Clear	4	1	Black Phenolic	Solid Top	PTFE / 14B Rubber	13-425	15 x 48	144	228780	868804
224982	Amber		1	Black Phenolic	Solid Top	14B Rubber	13-425	15 x 48	144	228780	868804
W224682	Amber		1	Black Phenolic	Solid Top	PTFE / 14B Rubber	13-425	15 x 48	144	228780	868804
224884	Clear	8	2	Black Phenolic	Solid Top	14B Rubber	15-425	17 x 63	144	W228790	868810
W224584	Clear	8	2	Black Phenolic	Solid Top	PTFE / 14B Rubber	15-425	17 x 63	144	W228790	868810
224984	Amber		2	Black Phenolic	Solid Top	14B Rubber	15-425	17 x 63	144	W228790	868810
W224684	Amber	8	2	Black Phenolic	Solid Top	PTFE / 14B Rubber	15-425	17 x 63	144	W228790	868810
224885	Clear	12	3	Black Phenolic	Solid Top	14B Rubber	15-425	19 x 68	144	—	_
W224585	Clear	12	3	Black Phenolic	Solid Top	PTFE / 14B Rubber	15-425	19 x 68	144	_	
224886	Clear	16	4	Black Phenolic	Solid Top	14B Rubber	18-400	21 x 73	144	_	_
W224586	Clear	16	4	Black Phenolic	Solid Top	PTFE / 14B Rubber	18-400	21 x 73	144	_	
			5						72	14/220702	0/000/
225288 W224589	Clear Clear	20	5	Black Phenolic	Solid Top Solid Top	14B Rubber PTFE / 14B Rubber	24-400	28 x 60 28 x 60	72	W228792 W228792	868806
W224589 W224820			5	Black Phenolic		14B Rubber	24-400	28 x 60	72	W228792 W228792	868806
W224620 W224604	Amber Amber		5	Black Phenolic Black Phenolic	Solid Top Solid Top	PTFE / 14B Rubber	24-400	28 x 60	72	W228792 W228792	868806
			-							VVZZ0/7Z	
224888	Clear	24	6	Black Phenolic	Solid Top	14B Rubber	20-400	23 x 88	144	_	868805
W224588	Clear	24	6	Black Phenolic	Solid Top	PTFE / 14B Rubber	20-400	23 x 88	144	—	868805
225289	Clear	25	6.76	Black Phenolic	Solid Top	14B Rubber	24-400	28 x 73	72	_	868806
W224590	Clear	25	6.76	Black Phenolic	Solid Top	PTFE / 14B Rubber	24-400	28 x 73	72	_	868806
	Class	()	10.0			1/D Dubber	2/ /00	2000	70		0/000/
225290	Clear	40	10.8	Black Phenolic	Solid Top	14B Rubber	24-400	28 x 98	72	_	868806
W224591 W224840	Clear Amber		10.8	Black Phenolic Black Phenolic	Solid Top Solid Top	PTFE / 14B Rubber 14B Rubber	24-400	28 x 98 28 x 98	72	_	868806
			10.8						72		
W224605	Amber			Black Phenolic	Solid Top	PTFE / 14B Rubber	24-400	28 x 98	12	_	868806
Standard Vi		•									
225012	Clear	4	1	Black Phenolic	Solid Top	14B Rubber	13-425	15 x 48	144	228780	868804
225014	Clear	8	2	Black Phenolic	Solid Top	14B Rubber	15-425	17 x 63	144	W228790	868810

Vials 163

Sample Vials in Lab File[®] (Without Caps)

- Sample vials packaged in partitioned trays without caps
- Partitioned trays provide an easy way to inventory samples or to store empty vials
- Clear vials made from low extractable borosilicate glass that provides superior chemical resistance
- Clear vials conform to USP Type I and ASTM E 438 Type I, Class A requirements
- Amber vials made from borosilicate glass that conforms to USP Type I requirements for light transmission to protect lightsensitive products
- Shorty Vials[®] feature a low profile for greater stability and less dead volume
- Screw caps can be purchased separately
- Vials are autoclavable

Cat. No.	Color	Size (mL)	Size (dr)	Cap Size	Dia. x H (mm)	Qty / Case	Fits M-T File®	Fits Vial Rack
Shorty Vials w	vithout Caps							
224821	Clear	2	.5	13-425	15 x 28	200	228780	868804
224822	Clear	4	1	15-425	17 x 38	200	_	868810
224823	Clear	6	1.5	15-425	19 x 40	200	—	—
Standard Vials	s without Caps							
224801	Clear	2	.5	8-425	12 x 35	200	228778	985800
224811	Amber	2	.5	8-425	12 x 35	200	228778	985800
224802	Clear	4	1	13-425	15 x 45	200	228780	868804
224812	Amber	4	1	13-425	15 x 45	200	228780	868804
224804	Clear	8	2	15-425	17 x 60	200	W228790	868810
224814	Amber	8	2	15-425	17 x 60	200	W228790	868810
224805	Clear	12	3	15-425	19 x 65	200	_	
224806	Clear	16	4	18-400	21 x 70	200	_	
224831	Clear	20	5	24-400	28 x 57	200	W228792	868806
W224815	Amber	20	5	24-400	28 x 57	200	W228792	868806
224808	Clear	24	6	20-400	23 x 85	200	_	868805
224832	Clear	25	6.76	24-400	28 × 70	200	_	868806
W224834	Clear	30	8	22-400	25 x 95	200	_	_
224833	Clear	40	10.8	24-400	28 x 95	200	_	868806
224836	Amber	40	10.8	24-400	28 x 95	200	_	868806

Sample Vials in Vial File®





- Provides a compact, easily accessible means of sample storage
- Polystyrene case with partitions, foam inserts and alphanumerical indexing card organize and protect vials
- Clear vials are manufactured from low extractable borosilicate glass that conforms to USP Type I and ASTM E 438 Type I, Class A requirements
- Amber vials made from borosilicate glass that conforms to USP



Type I requirements for light transmission to protect light-sensitive products

- Choice of solid or open top black phenolic screw cap
- Open top screw cap provides for sample retrieval with a syringe
- Caps attached to vials
- Vials and caps are autoclavable

Cat. No.	Color	Size (mL)	Size (dr)	Graduations	Cap Style	Cap Material	Liner Material	Cap Size	Dia. x H (mm)	Vials/File	Qty / Case
224950	Clear	1.5	.375	No	Open Top	Black Phenolic	PTFE / Silicone	8-425	12 x 35	60	1
W224954	Amber	1.5	.375	No	Open Top	Black Phenolic	PTFE / Silicone	8-425	12 x 35	60	1
224891	Clear	2	.5	No	Solid Top	Black Phenolic	14B Rubber	8-425	12 x 38	60	1
W224693	Clear	2	.5	No	Solid Top	Black Phenolic	PTFE / 14B Rubber	8-425	12 x 38	60	1
W224896	Amber	2	.5	No	Solid Top	Black Phenolic	14B Rubber	8-425	12 x 38	60	1
W224695	Amber	2	.5	No	Solid Top	Black Phenolic	PTFE / 14B Rubber	8-425	12 x 38	60	1
224892	Clear	4	1	No	Solid Top	Black Phenolic	14B Rubber	13-425	15 x 48	40	1
W224694	Clear	4	1	No	Solid Top	Black Phenolic	PTFE / 14B Rubber	13-425	15 x 48	40	1
224952	Clear	4	1	No	Open Top	Black Phenolic	PTFE / Silicone	13-425	15 x 48	40	1
W224897	Amber	4	1	No	Solid Top	Black Phenolic	14B Rubber	13-425	15 x 48	40	1
W224696	Amber	4	1	No	Solid Top	Black Phenolic	PTFE / 14B Rubber	13-425	15 x 48	40	1
W224955	Amber	4	1	No	Open Top	Black Phenolic	PTFE / Silicone	13-425	15 x 48	40	1

E-C Sample Vials



- E-Conomically priced by packaging vials and screw caps separately
- Clear vials made from low extractable borosilicate glass that provides superior chemical resistance
- Clear vials conform to USP Type I and ASTM E 438 Type I, Class A requirements
- Amber vials made from borosilicate glass that conforms to USP Type I requirements for light transmission to protect light-sensitive products
- Vials packed in two shrink-wrapped packs of 100 vials which reduces contamination from corrugate
- 14B rubber lined black phenolic screw cap for aqueous samples
- PTFE-faced 14B rubber lined black phenolic screw cap for organic samples
- Caps and replacement caps can be purchased separately
- Vials and caps are autoclavable

Cat. No.	Color	Size (mL)	Size (dr)	Cap Material	Liner Material	Cap Size	Dia. x H (mm)	Qty / Case	Fits M-T File*	Fits Vial Rack
224700	Clear	1.8	.375	· _	_	8-425	12 x 32	200	228778	985800
224710	Amber	1.8	.375	_	_	8-425	12 x 32	200	228778	985800
224720	Clear	1.8	.375	Black Phenolic	14B Rubber	8-425	12 x 35**	200	228778	985800
224740	Clear	1.8	.375	Black Phenolic	PTFE / 14B Rubber	8-425	12 x 35**	200	228778	985800
224730	Amber	1.8	.375	Black Phenolic	14B Rubber	8-425	12 x 35**	200	228778	985800
224750	Amber	1.8	.375	Black Phenolic	PTFE / 14B Rubber	8-425	12 x 35**	200	228778	985800
	7411001		.070	Braon in monorito		0 120	12 / 00	200	220770	,,,,,,,,,,,,,,,,,,,,,,,,,,,,,,,,,,,,,,,
224701	Clear	2	.5	_	_	8-425	12 x 35	200	228778	985800
224711	Amber	2	.5	_	_	8-425	12 x 35	200	228778	985800
224721	Clear	2	.5	Black Phenolic	14B Rubber	8-425	12 x 38**	200	228778	985800
224741	Clear	2	.5	Black Phenolic	PTFE / 14B Rubber	8-425	12 x 38**	200	228778	985800
224731	Amber	2	.5	Black Phenolic	14B Rubber	8-425	12 x 38**	200	228778	985800
224751	Amber	2	.5	Black Phenolic	PTFE / 14B Rubber	8-425	12 x 38**	200	228778	985800
224702	Clear	4	1	_	_	13-425	15 x 45	200	228780	868804
224712	Amber	4	1	_	_	13-425	15 x 45	200	228780	868804
224722	Clear	4	1	Black Phenolic	14B Rubber	13-425	15 x 48**	200	228780	868804
224742	Clear	4	1	Black Phenolic	PTFE / 14B Rubber	13-425	15 x 48**	200	228780	868804
224732	Amber	4	1	Black Phenolic	14B Rubber	13-425	15 x 48**	200	228780	868804
224752	Amber	4	1	Black Phenolic	PTFE / 14B Rubber	13-425	15 x 48**	200	228780	868804
224704	Clear	8	2	_	_	15-425	17 x 60	200	W228790	868810
224714	Amber	8	2	_	_	15-425	17 x 60	200	W228790	868810
224724	Clear	8	2	Black Phenolic	14B Rubber	15-425	17 x 63**	200	W228790	868810
224744	Clear	8	2	Black Phenolic	PTFE / 14B Rubber	15-425	17 x 63**	200	W228790	868810
224734	Amber	8	2	Black Phenolic	14B Rubber	15-425	17 x 63**	200	W228790	868810
224754	Amber	8	2	Black Phenolic	PTFE / 14B Rubber	15-425	17 x 63**	200	W228790	868810
	0	10					10 / 5			
224705	Clear	12	3	-	-	15-425	19 x 65	200	—	_
224725	Clear	12	3	Black Phenolic	14B Rubber	15-425	19 x 68**	200	_	_
224745	Clear	12	3	Black Phenolic	PTFE / 14B Rubber	15-425	19 x 68**	200	_	—
224706	Clear	16	4	_	_	18-400	21 x 70	200	_	_
224726	Clear	16	4	Black Phenolic	14B Rubber	18-400	21 x 73**	200	_	_
224746	Clear	16	4	Black Phenolic	PTFE / 14B Rubber	18-400	21 x 73**	200	—	—
W224809	Clear	20	5	_	_	24-400	28 x 57	200	W228792	868806
224708	Clear	24	6		_	20-400	23 x 85	200	_	868805
224728	Clear	24	6	Black Phenolic	14B Rubber	20-400	23 x 88**	200	_	868805
224748	Clear	24	6	Black Phenolic	PTFE / 14B Rubber	20-400	23 x 88**	200	_	868805
W224810	Clear	40	10.8	_		24-400	28 x 95	200	_	868806
W226060*	Clear	60	15	_		24-400	30 x 125	143	_	868808
**220000	Clear	00	15			24-400	JU A 12J	145		000000

* Includes one shrink-wrapped pack of 143 vials ** Measurement with cap attached

Screw Caps for Sample Vials



- Choice of black phenolic, white polypropylene or urea screw caps
- PTFE faced (14B) styrene-butadiene rubber liner provides a totally inert inner seal and surface facing the sample or product
- Bonded PTFE faced silicone liner ideal for storage of volatile sol-vents, sensitive compounds and corrosive chemicals
- White Polypropylene Solid Top

- Open top screw caps have a bonded PTFE faced silicone liner that provides access with a syringe
- Pre-slit PTFE / Silicone liner easily pierced by liquid handing needles
- Can withstand autoclaving / sterilization

Cat. No.	Cap Size	Cap Style	Cap Material	Color	Cap Liner	Autoclavable	Qty / Case
240206	8-425	Solid Top	Phenolic	Black	14B Rubber	Yes	1000
W240406	8-425	Solid Top	Phenolic	Black	PTFE / 14B Rubber	Yes	200
240208	13-425	Solid Top	Phenolic	Black	14B Rubber	Yes	200
240408	13-425	Solid Top	Phenolic	Black	PTFE / 14B Rubber	Yes	200
239249	13-425	Solid Top	Phenolic	Black	PE Cone	No	144
239201	13-425	Solid Top	Polypropylene	White	Poly-Vinyl	No	144
239273	13-425	Solid Top	Polypropylene	White	Foamed PE	No	144
239225	13-425	Solid Top	Polypropylene	White	PTFE / Foamed PE	No	144
W240830	13-425	Solid Top	Polypropylene	White	Bonded PTFE / Silicone	Yes	250
W240030 W242710	13-425	Open Top	Polypropylene	Black	Bonded PTFE / Silicone	Yes	250
W242710 W240848	13-425	1 1	<u> </u>	Black	Pre-Slit Bonded PTFE / Silicone		250
<u>WZ40848</u>	13-425	Open Top	Polypropylene	віаск	Pre-Sut Bonded PIFE / Suicone	res	250
240209	15-425	Solid Top	Phenolic	Black	14B Rubber	Yes	200
240409	15-425	Solid Top	Phenolic	Black	PTFE / 14B Rubber	Yes	200
239250	15-425	Solid Top	Phenolic	Black	PE Cone	No	144
239202	15-425	Solid Top	Polypropylene	White	Poly-Vinyl	No	144
239274	15-425	Solid Top	Polypropylene	White	Foamed PE	No	144
239226	15-425	Solid Top	Polypropylene	White	PTFE / Foamed PE	No	144
W240832	15-425	Solid Top	Polypropylene	White	Bonded PTFE / Silicone	Yes	250
W240842	15-425	Open Top	Polypropylene	White	Bonded PTFE / Silicone	Yes	250
W240850	15-425	Open Top	Polypropylene	Black	Pre-Slit Bonded PTFE / Silicone	e Yes	250
241009	15-425	Closed Top	Urea	White	Metal Foil	No	1000
240215	18-400	Solid Top	Phenolic	Black	14B Rubber	Yes	500
240415	18-400	Solid Top	Phenolic	Black	PTFE / 14B Rubber	Yes	200
239251	18-400	Solid Top	Phenolic	Black	PE Cone	No	144
239203	18-400	Solid Top	Polypropylene	White	Poly-Vinyl	No	144
239275	18-400	Solid Top	Polypropylene	White	Foamed PE	No	144
239227	18-400	Solid Top	Polypropylene	White	PTEE / Foamed PE	No	144
207227	10 400	50tid 10p	rotypropytene	Winte	THE/TOURIEUTE	110	144
W239298	20-400	Solid Top	Phenolic	Black	14B Rubber	Yes	144
240416	20-400	Solid Top	Phenolic	Black	PTFE / 14B Rubber	Yes	100
239253	20-400	Solid Top	Phenolic	Black	PE Cone	No	144
239229	20-400	Solid Top	Polypropylene	White	PTFE / Foamed PE	No	144
W239300	24-400	Solid Top	Phenolic	Black	14B Rubber	Yes	144
240418	24-400	Solid Top	Phenolic	Black	PTFE / 14B Rubber	Yes	100
W242711	24-400	Solid Top	Phenolic	Black	PTFE / 14B Rubber	Yes	200
239257	24-400	Solid Top	Phenolic	Black	PE Cone	No	144
239209	24-400	Solid Top	Polypropylene	White	Poly-Vinyl	No	144
239281	24-400	Solid Top	Polypropylene	White	Foamed PE	No	144
239233	24-400	Solid Top	Polypropylene	White	PTFE / Foamed PE	No	144
W240836	24-400	Solid Top	Polypropylene	White	Bonded PTFE / Silicone	Yes	100
W240846	24-400	Open Top	Polypropylene	White	Bonded PTFE / Silicone	Yes	100
241018	24-400	Solid Top	Urea	White	Metal Foil	No	1000
271010	24-400	3000 100	UICa	WILLE	metatirun	NU	1000

E-Z Ex-Traction® Vials

- Conical well ensures maximum sample recovery
- Quality engineered for automated sample handling systems
- Excellent for chemical compound or biological sample storage
- Made from low extractable borosilicate glass that conforms to USP Type I and ASTM E 438 Type I, Class A requirements
- Vials can be easily bar coded using our customized services
- Screw caps can be purchased separately



Color	Size (mL)	Size (dr)	Dia. x H (mm)	Cap Size	Qty / Case
Clear	2	.5	15 x 32	13-425	250
Clear	2	.5	15 x 32	13-425	1000
Clear	4	1	15 x 45	13-425	250
Clear	4	1	15 x 45	13-425	1000
Clear	8	2	16.75 x 60	15-425	250
Clear	8	2	16.75 x 60	15-425	1000
Clear	20	5	26.5 x 67	24-400	100
Clear	20	5	26.5 x 67	24-400	500
	Clear Clear Clear Clear Clear Clear Clear	Clear2Clear2Clear4Clear4Clear8Clear8Clear20	Clear 2 .5 Clear 2 .5 Clear 4 1 Clear 4 1 Clear 8 2 Clear 8 2 Clear 8 2 Clear 20 5	Clear 2 .5 15 x 32 Clear 2 .5 15 x 32 Clear 4 1 15 x 45 Clear 4 1 15 x 45 Clear 8 2 16.75 x 60 Clear 8 2 16.75 x 60 Clear 20 5 26.5 x 67	Clear 2 .5 15 x 32 13-425 Clear 2 .5 15 x 32 13-425 Clear 4 1 15 x 45 13-425 Clear 4 1 15 x 45 13-425 Clear 4 1 15 x 45 13-425 Clear 8 2 16.75 x 60 15-425 Clear 8 2 16.75 x 60 15-425 Clear 8 2 16.75 x 60 15-425 Clear 20 5 26.5 x 67 24-400

E-Z Ex-Traction® Vial Screw Caps

- Choice of black phenolic or white polypropylene screw caps
- PTFE faced (14B) styrene-butadiene rubber liner provides an inert inner seal and surface facing the sample or product
- Bonded PTFE faced silicone liner ideal for storage of volatile solvents, sensitive compounds and corrosive chemicals
- Open top screw caps have a bonded PTFE faced silicone liner that provides access with a syringe
- Pre-slit PTFE silicone liner easily pierced by liquid handing needles
- Can withstand autoclaving / sterilization



Black Phenolic Solid Top Cap



White Polypropylene Open Top Cap

Cat. No.	Cap Size	Cap Style	Cap Material	Color	Cap Liner	Qty / Pack	Qty / Case
W240820	13-425	Solid Top	Phenolic	Black	PTFE / 14B Rubber	250	250
W240821	13-425	Solid Top	Phenolic	Black	PTFE / 14B Rubber	250	1000
W240830	13-425	Solid Top	Polypropylene	White	Bonded PTFE / Silicone	250	250
W240831	13-425	Solid Top	Polypropylene	White	Bonded PTFE / Silicone	250	1000
W242710	13-425	Open Top	Polypropylene	Black	Bonded PTFE / Silicone	250	250
W240840	13-425	Open Top	Polypropylene	White	Bonded PTFE / Silicone	250	250
W240841	13-425	Open Top	Polypropylene	White	Bonded PTFE / Silicone	250	1000
W240848	13-425	Open Top	Polypropylene	Black	Pre-Slit Bonded PTFE / Silicone	250	250
W240849	13-425	Open Top	Polypropylene	Black	Pre-Slit Bonded PTFE / Silicone	250	1000
W240822	15-425	Solid Top	Phenolic	Black	PTFE / 14B Rubber	250	250
W240823	15-425	Solid Top	Phenolic	Black	PTFE / 14B Rubber	250	1000
W240832	15-425	Solid Top	Polypropylene	White	Bonded PTFE / Silicone	250	250
W240833	15-425	Solid Top	Polypropylene	White	Bonded PTFE / Silicone	250	1000
W240842	15-425	Open Top	Polypropylene	White	Bonded PTFE / Silicone	250	250
W240843	15-425	Open Top	Polypropylene	White	Bonded PTFE / Silicone	250	1000
W240850	15-425	Open Top	Polypropylene	Black	Pre-Slit Bonded PTFE / Silicone	250	250
W240851	15-425	Open Top	Polypropylene	Black	Pre-Slit Bonded PTFE / Silicone	250	1000
W240824	22-400	Solid Top	Phenolic	Black	PTFE / 14B Rubber	100	100
W240825	22-400	Solid Top	Phenolic	Black	PTFE / 14B Rubber	100	500
W240834	22-400	Solid Top	Polypropylene	White	Bonded PTFE / Silicone	100	100
W240835	22-400	Solid Top	Polypropylene	White	Bonded PTFE / Silicone	100	500
W240844	22-400	Open Top	Polypropylene	White	Bonded PTFE / Silicone	100	100
W240845	22-400	Open Top	Polypropylene	White	Bonded PTFE / Silicone	100	500
240418	24-400	Solid Top	Phenolic	Black	PTFE / 14B Rubber	100	100
W240827	24-400	Solid Top	Phenolic	Black	PTFE / 14B Rubber	100	500
W240836	24-400	Solid Top	Polypropylene	White	Bonded PTFE / Silicone	100	100
W240837	24-400	Solid Top	Polypropylene	White	Bonded PTFE / Silicone	100	500
W240846	24-400	Open Top	Polypropylene	White	Bonded PTFE / Silicone	100	100
W240847	24-400	Open Top	Polypropylene	White	Bonded PTFE / Silicone	100	500

NextGen[™] V Vials[®]





- Conical interior provides downward drainage for maximum sample retrieval
- Ideal for small-scale reactions, centrifugation, storage, packaging and shipping
- Low particulate packaging protects against contamination during transportation and storage
- Clear vials conform to USP Type I and ASTM E 438 Type I, Class A requirements
- Amber vials made from amber borosilicate glass that conforms to USP Type I requirements for light transmission to protect lightsensitive products
- Graduated or non-graduated
- Choose screw thread or crimp / serum finish
- Closures for crimp / serum finish vials can be purchased separately

Spin Vanes

- Magnetic stir bar for use with NextGen[™] V Vials[®]
- Made from PTFE
- Place stir bar in vial and use with magnetic stirrer

Cat. No.	Description	Qty / Case
903061	Fits 0.3 and 1.0mL V Vials	6
903063	Fits 2, 3, 5 and 10mL V Vials	6

t. No.	Color	Size (mL)	Graduated	Cap Style	Cap Material	Cap Color	Liner Material	Cap Size	Dia. x H (mm) Qty	y / Ca
986281NG	Clear	0.1	No	Open Top, Screw Cap	Phenolic	Black	PTFE / Silicone	8-425	12 x 35	
986211NG*	Clear	0.1	No	Crimp Top, purchase clo	sure separately	—	—	11mm	12 x 32	
986273NG	Clear	0.3	Yes	Solid Top, Screw Cap	Phenolic	Black	PTFE / 14B Rubber	13-425	13 x 35	
786253NG	Clear	0.3	No	Solid Top, Screw Cap	Phenolic	Black	PTFE / 14B Rubber	13-425	13 x 35	
786282NG	Clear	0.3	No	Open Top, Screw Cap	Phenolic	Black	PTFE / Silicone	8-425	12 x 35	
786283NG	Clear	0.3	No	Open Top, Screw Cap	Phenolic	Black	PTFE / Silicone	13-425	13 x 35	
786293NG	Clear	0.3	Yes	Open Top, Screw Cap	Phenolic	Black	PTFE / Silicone	13-425	13 x 35	
786212NG*	Clear	0.3	No	Crimp Top, purchase clo		_	_	11mm	12 x 32	
786213NG*	Clear	0.3	No	Crimp Top, purchase clo			_	13mm	13 x 32	
					, ,	D i i				
786274NG	Clear	1.0 1.0	Yes No	Solid Top, Screw Cap	Phenolic	Black	PTFE / 14B Rubber	13-425	13 x 44	
786254NG	Clear	1.0	No	Solid Top, Screw Cap	Phenolic	Black	PTFE / 14B Rubber	13-425	13 x 44	
786284NG	Clear	-	-	Open Top, Screw Cap	Phenolic	Black	PTFE / Silicone	13-425	13 x 44	
786294NG	Clear	1.0	Yes	Open Top, Screw Cap	Phenolic	Black	PTFE / Silicone	13-425	13 x 44	
786334NG	Amber	1.0	No	Solid Top, Screw Cap	Phenolic	Black	PTFE / 14B Rubber	13-425	13 x 44	
786354NG	Amber	1.0	No	Open Top, Screw Cap	Phenolic	Black	PTFE / Silicone	13-425	13 x 44	
786314NG*	Amber	1.0	No	Screw Cap, purchase clo		_	_	13-425	13 x 41	
986214NG*	Clear	1.0	No	Crimp Top, purchase clo	sure separately		_	13mm	13 x 41	
86276NG	Clear	2.0	Yes	Solid Top, Screw Cap	Phenolic	Black	PTFE / 14B Rubber	15-415	17 x 61	
86272NG	Clear	2.0	Yes	Solid Top, Screw Cap	Phenolic	Black	PTFE / 14B Rubber	20-400	20 x 44	
986256NG	Clear	2.0	No	Solid Top, Screw Cap	Phenolic	Black	PTFE / 14B Rubber	15-415	17 x 61	
986261NG	Clear	2.0	No	Solid Top, Screw Cap	Phenolic	Black	PTFE / 14B Rubber	20-400	20 x 44	
786288NG	Clear	2.0	No	Open Top, Screw Cap	Phenolic	Black	PTFE / Silicone	20-400	20 x 44	
786298NG	Clear	2.0	Yes	Open Top, Screw Cap	Phenolic	Black	PTFE / Silicone	20-400	20 x 44	
786336NG	Amber	2.0	No	Solid Top, Screw Cap	Phenolic	Black	PTFE / 14B Rubber	20-400	20 x 44	
86356NG	Amber	2.0	No	Open Top, Screw Cap	Phenolic	Black	PTFE / Silicone	20-400	20 x 44	
86316NG*	Amber	2.0	No	Screw Cap, purchase clo	osure separately	_	_	20-400	20 x 41	
86216NG*	Clear	2.0	No	Crimp Top, purchase clo	sure separately	_	_	20mm	20 x 40	
86277NG	Clear	3.0	Yes	Solid Top, Screw Cap	Phenolic	Black	PTFE / 14B Rubber	20-400	20 x 50	
86257NG	Clear	3.0	No	Solid Top, Screw Cap	Phenolic	Black	PTFE / 14B Rubber	20-400	20 x 50	
986287NG	Clear	3.0	No	Open Top, Screw Cap	Phenolic	Black	PTFE / Silicone	20-400	20 x 50	
86297NG	Clear	3.0	Yes	Open Top, Screw Cap	Phenolic	Black	PTFE / Silicone	20-400	20 x 50	
786217NG*	Clear	3.0	No	Crimp Top, purchase clo		_	_	20mm	20 x 46	
86279NG	Clear	5.0	Yes	Solid Top, Screw Cap	Phenolic	Black	PTFE / 14B Rubber	20-400	20 x 65	
86259NG	Clear	5.0	No	Solid Top, Screw Cap	Phenolic	Black	PTFE / 14B Rubber	20-400	20 x 65	
86289NG	Clear	5.0	No	Open Top, Screw Cap	Phenolic	Black	PTFE / Silicone	20-400	20 x 65	
86299NG	Clear	5.0	Yes	Open Top, Screw Cap	Phenolic	Black	PTFE / Silicone	20-400	20 x 65	
86339NG	Amber	5.0	No	Solid Top, Screw Cap	Phenolic	Black	PTFE / 14B Rubber	20-400	20 x 65	
86359NG	Amber	5.0	No	Open Top, Screw Cap	Phenolic	Black	PTFE / Silicone	20-400	20 x 65	
86319NG*	Amber	5.0	No	Screw Cap, purchase clo		DIdCK		20-400	20 x 65	
86219NG*	Clear	5.0	No	Crimp Top, purchase clo				20-400 20mm	20 x 61	
	Clear	J.U	INU		Sure Separately	_			20 8 01	
86260NG	Clear	10.0	No	Solid Top, Screw Cap	Phenolic	Black	PTFE / 14B Rubber	24-400	25.4 x 72	
986290NG	Clear	10.0	No	Open Top, Screw Cap	Phenolic	Black	PTFE / Silicone	24-400	25.4 x 72	

* Purchase closures separately.

Serum Tubing Vials



- 2 20mL size
- Clear vials manufactured from low extractable borosilicate glass that conforms to USP Type I and ASTM E 438 Type I, Class A requirements
- Amber glass conforms to USP Type I requirements to protect light-sensitive samples
- Tubular design provides excellent clarity and dimensional consistency from vial to vial
- Specially designed bottom radius adds strength for lyophilization applications
- Lighter weight compared to molded bottles
- Shrink-wrapped modules reduce particulate contamination
- Autoclavable

Cat. No.	Size (mL)	Mouth ID x OD (mm)	Dia. x H	Qty / Case	Fits Rack	
Clear Se	Clear Serum Vials					
223683	2	7 x 13	15 x 32	144	868804	
223684	3	7 x 13	17 x 38	144	868810	
223685	5	13 x 20	22 x 40	144	868805	
223686	10	13 x 20	24 x 50	144	_	
223687	20	13 x 20	30.5 x 58	120		
Amber S	Serum Vials					
223693	2	7 x 13	15 x 32	144	868804	
223695	5	13 x 20	22 x 40	144	868805	
223696	10	13 x 20	24 x 50	144		


Note: When selecting a rubber stopper or aluminum seal, match the mouth OD dimension of the vial.

Vacule[®] Vial

- Heavy wall construction designed for lyophilization and freeze-drying applications
- Screw threads eliminate use of crimp seal
- Manufactured from WHEATON 33 low extractable clear borosilicate glass that conforms to USP Type I and ASTM E 438 Type I, Class A requirements

Cat. No.	Size (mL)	Dia. x H (mm)	Cap Finish Size	Fits Rack	Qty / Case		
Vacule [®] V	/ial						
651954*	4	17 x 45	15-425	868810	200		
651905	5	22 x 40	22-350	868805	200		
651907	10	22 x 55	22-350	868805	200		
Cat. No.		Description		Qty / Pack	Qty / Case		
Screw Ca	aps and St	oppers for Cat.	No. 651954				
224100-0	080 Rec	Rubber Stopp	er	100	1000		
W224100)-093 Lyo	philization Stop	per, 2-Leg	100	1000		
240209	Cap	, Solid Top, Scr	ew Thread	200	200		
W240509	, Cap	, Open Top, Scr	ew Thread	200	200		
Screw Ca	aps and St	oppers for Cat.	No. 651905 and 6	51907			
224100-1	172 Rec	Rubber Stoppe	ers	100	1000		
W224100)-193 Lyo	philization Stop	per, 2-Leg	100	1000		
W224100)-202 Lyo	philization Stop	per, 3-Leg	100	1000		
239853	Cap	, Solid Top, Scr	ew Thread	500	500		
*Purchase closures congrately							

*Purchase closures separately



Serum Vial Approximate Size

Serum Bottle, PVC Dropper Tip

- Create a dropper container using a crimp / serum bottle with 20mm mouth 0D
- Dropper tip is made from PVC with HDPE closure
- Dispenses 40µL drop using water

Part. No.	Description	Dia. x H (mm)	Qty / Case
224080	PVC Dropper Tip	23 x 44	100

- Vacule vials have controlled ID, for accurate stopper fit
- Choice of solid or open top screw cap
- Stoppers and accessories listed below
- 651905 and 651907 are supplied with unlined black phenolic cap





Diagnostic Vials

- Alternative to serum bottles and vials
- Screw thread design eliminates need for crimping tools
- Ideal for lyophilization
- Fits with I-Loc[™] closure or screw cap with thin flange stopper
- Tubular design provides excellent clarity and dimensional consistency from vial to vial
- Heavy walled glass provides impact resistance

Cat No.	Color	Size (mL)	Dia. x H (mm)	Cap Size	Qty / Case
W219365	Clear	5	22 x 38	20-400	480
W216375	Amber	5	22 x 38	20-400	480
W219366	Clear	10	22 x 55	20-400	480
W216376	Amber	10	22 x 55	20-400	480
W216377	Amber	20	30 x 52	20-400	480
W216378	Amber	30	30 x 69	20-400	288

I-Loc[™] Closure

- For use with Screw Neck Diagnostic Bottles
- Advantages of an aluminum seal with the convenience of a screw cap
- Polypropylene screw cap with gray bromobutyl / 50 stopper
- Autoclavable

Cat. No.	Color	Cap Size	Qty / Case
240676-01	Black	20-400	100
240676-02	White	20-400	100
240676-03	Red	20-400	100
240676-04	Blue	20-400	100
240676-05	Yellow	20-400	100

Screw Caps for Screw Neck Diagnostic Bottles



- Polypropylene screw caps in 5 colors
- Use with 224100-203 or W224100-190 thin flange stopper

Autoclavable

Cat. No.	Cap Size	Cap Style	Color	Autoclavable	Qty / Case
240706-01	20-400	Solid Top	Black	Yes	300
240706-02	20-400	Solid Top	White	Yes	300
240706-04	20-400	Solid Top	Blue	Yes	300
240706-05	20-400	Solid Top	Yellow	Yes	300
240716-01	20-400	Open-Top	Black	Yes	300
240716-02	20-400	Open-Top	White	Yes	300
240716-03	20-400	Open-Top	Red	Yes	300
240716-04	20-400	Open-Top	Blue	Yes	300
240716-05	20-400	Open-Top	Yellow	Yes	300

Stopper, Thin Flange

 Use with screw caps for Screw Neck Diagnostic Bottles



T3P	
------------	--

Cat. No.	Stopper Size	Qty / Case
224100-203	20mm 3-Leg Lyophilization Gray Chlorbutyl / 55	300
W224100-190	20mm Thin Flange Snap-On Gray Chlorbutyl / 49	9 300



Vial Racks



- Easy to clean and autoclavable
- Easy to clean and autoclavable
- Alphanumeric indexing indicated on rack
 The racks are sturdy and stackable, even when the vials are in place
- The facts are study and stackable, even when the value are in p
 Each well has an opening in the bottom to facilitate drainage

When selecting the proper rack, the vial OD can not exceed the well ID dimension.

Cat. No.	Well ID (mm)	Description	No. of Wells	Dimensions (L x W x H)	Qty / Case
Polypropylene	Rack				
985750	9.5	96-Position Rack	8 deep x 12 wide	18.5 x 12.5 x 2.2cm	5
985800	12.5	50-Position Rack	5 deep x 10 wide	19 x 10 x 2.2cm	5
W985810*	12.5*	50-Position Rack	5 deep x 10 wide	19 x 10 x 2.2cm	5
868804	15.5	48-Position Rack	4 deep x 12 wide	26.6 x 9.4 x 2.8cm	5
868810	17.1	90-Position Rack	6 deep x 15 wide	33 x 17 x 3cm	5
868805	23.1	36-Position Rack	3 deep x 12 wide	32.2 x 9.1 x 2.8cm	5
868806	28.1	50-Position Rack	5 deep x 10 wide	33 x 17 x 3cm	5
868808	30.0	50-Position Rack	5 deep x 10 wide	33.7 x 17 x 3cm	5

*This rack is specially designed for use with Freestanding CryoELITE® Cryogenic Vials. The vials lock in the rack for one-handed cap removal.


M-T Vial File®



- Clear plastic hinged case for convenient storage and transportation of sample vials
- Polycoated partitions protect vials from abrasion and breakage
- Alphanumeric index card provides for easy vial identification
- Extra partitions and index cards can be purchased separately

Description	Max Vial Size Dia. x H (mm)	Qty / Case
Holds 60 – 2mL Vials	12 x 49	6
Holds 40 – 4mL Vials	16 x 49	6
Holds 54 – 8mL Vials	18 x 64	6
Holds 24 – 20mL Vials	30 x 64	6
	Holds 60 – 2mL Vials Holds 40 – 4mL Vials Holds 54 – 8mL Vials	Holds 60 - 2mL Vials 12 x 49 Holds 40 - 4mL Vials 16 x 49 Holds 54 - 8mL Vials 18 x 64

Replacement Partitions and Index Cards for M-T Vial Files®



Cat. No.	Description	Qty / Case
W228781	Partitions for Use with 228778	6
W228782	Partitions for Use with 228780	6
W228786	Partitions for Use with W228790	6
W228788	Partitions for Use with W228792	6
228783	Index Cards for Use with 228778	35
228785	Index Cards for Use with 228780	35
W228787	Index Cards for Use with W228790	35
W228789	Index Cards for Use with W228792	35



Information of a More Technical Nature

Technical Data

DWK Life Sciences, with over 120 years of experience, provides quality products and services for the advancement of Science. Being a leading supplier of glass and plastic containers for the laboratory and diagnostics markets, DWK Life Sciences understands the importance of protecting the quality of the most sensitive materials as they may represent one's life's work. We offer containers in a variety of shapes, sizes and materials, meeting the most stringent requirements.

The following pages contain technical information that have been compiled to assist you in selecting and using products from our WHEATON range.

For more information, contact: technical@DWK-LifeSciences.com.

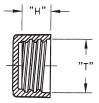
Technical Data

>	Chemical Compatibility Chart	192
>	Closures Rubber Stopper Formulations Screw Closure Liner Guide Screw Thread Size Torque Guide for Screw Closures	173 172 171
>	Common Conversion Factors	191
>	Glass Determining a Glass Container Thread Finis Factors for Selecting Glass Containers General Cleaning of Glassware Glass Joint Specifications Glass Manufacturing Terminology Glass Types Mold Lubricants and Residues Pressure and Vacuum in Glass Vessels Recycling Glass Containers Safety Coated Containers Sterilization of Glass Containers Weathering of Glass Containers	sh 178 177 181 178 175 176 179 180 180 180
>	Plastic Biological Properties of Plastics Determining a Plastic Container Thread Fin Factors for Selecting Plastic Containers Plastic Manufacturing Terminology Plastic Resins Resin Identification Codes Sterilization of Plastics Typical Properties of Various Plastics	185 ish185 184 182 183 188 186 183
		100 100

> Plug Styles	189-190
---------------	---------



Closure Size & Thread Style Guide



The screw closure industry has not standardized dimensions to the extent that the container industry has, thus it is advantageous to buy both container and screw closure from the same supplier when possible. Similar to the container industry, when a closure finish is designated as 33-400, it means that the nominal diameter measured across the inside of the closure at the opening is approximately 33mm. (See 'T' dimensions on illustration.) The 400 ('H' dimension) designates a specific style of thread. The thread finish of the closure and container must be the same. A container with a 33-400 thread finish should be used with a closure that has a 33-400 thread finish.

Determining Closure Size ('T' Dimension)

To determine closure size, measure the closure opening from one side of the inner wall to the opposite side of the inner wall. Compare this number to the numbers found in the 'T' dimension columns in Table 1. Once this number is found in the table, follow the row to the far left to find the "Nominal Diameter" of the closure (33 in the above example).

Determining Thread Style ('H' Dimension)

To determine the specific thread style, measure the depth of the screw closure from the liner surface to the outside edge of the closure. Compare this number to the numbers found in the 'H' dimension columns in Table 1 that appear in the same row as the Nominal Diameter of the closure. Once this number is found in the table, follow the column to the top to find the specific style number (400 in the above example). The dimensions in the table are approximate and will probably be slightly different from what is measured (especially the 'H' dimension due to variations in liner thickness), but should be close enough to allow for the proper determination of the closure size.

Table 1. Closure Thread Finish Dimensions (Dimensions are in millimeters)

Nominal Dia (mm)	'T'	400 'H'	۲ <i>۲</i>	410 'Н'	'T'	15 'H'	4 ۲'	25 'H'	'T'	430 'H'
8	_	_	_	_	_	_	9.14	6.22	_	_
10	_	_	_	_	_	_	10.54	6.48	_	_
13	_	_	_	_	13.21	10.92	13.21	7.11	_	_
15	_	_	_	_	14.86	13.59	14.86	7.11	_	_
18	18.03	9.14	18.03	12.70	18.03	15.11	_	_	18.03	15.37
20	20.07	9.14	20.07	13.46	20.07	18.29	_	_	20.07	15.37
22	22.10	9.14	22.10	14.22	22.10	20.70	_	_	22.10	15.37
24	24.00	9.91	24.00	15.75	24.00	23.75	—	—	24.00	16.51
28	27.81	9.91	27.81	17.40	27.81	26.92	—	—	27.81	18.42
30	28.70	9.91	_	_	_	_	_	_	28.70	19.30
33	32.26	9.91	_	_			_		32.26	19.69
35	34.80	9.91	_	_	_	_	_	_	_	
38	37.59	9.91	_	_	_	—	_	_	37.59	23.88
40	40.39	9.91	_	_	_	_	_	_	_	
43	42.16	9.91	_	_	_		_	_	_	
45	44.45	9.91	_	_	_	_	_	_	_	_
48	47.63	9.91	_	_	-	—	-	—	—	
51	50.16	9.91	_	_	_		_	_	_	
53	52.71	9.91	—	—	—		_	—	—	
58	56.64	9.91	_	_	_	_	_	_	_	_
60	59.69	9.91	—	—	—	—	—	—	—	—
63	62.74	9.91	_	_	_	_	_	_	_	_
66	65.53	9.91	—	—	—	—	—	—	—	—
70	69.72	9.91	_			_		_		
75	74.17	9.91	—	—	—	—	—	—	—	
77	77.22	11.94	_	_		_		_	_	
83	83.19	11.94	—	—	—	_	—	—	_	
89	89.41	13.08	_	_	_	_	_	_	_	
100	100.20	14.73	_	_	_	_	_	—	_	
110	110.23	14.73	_	_	_	_	_	_		
120	120.27	17.14	_	_	_	_	_	_	—	—

Closure Liner Guide

Usually the smallest component part of the package and usually overlooked is the selection of the closure liner. The liner must not alter or be altered by the product. It must withstand repeated applications and removals against the container surface while maintaining the integrity of the sealing surface. Below is information that may help in choosing the right liner from the WHEATON product offering.

Pulp / Poly-Vinyl	One mil poly-vinyl film bonded to one mil HDPE on a #30 white pulp paper backing. Superior to plain pulp paper because it provides an excellent moisture barrier.	General purpose: Suitable for wide range of applications. Chemical resistance: Good for mild acids, alkalis, solvents, alcohols, oils and aqueous products. Poor for active hydrocarbons and bleaches.
PTFE Faced Foamed Polyethylene (PTFE / PE Foam)	PTFE faced foamed polyethylene liner offers the excellent chemical resistance of PTFE with the compressibility and sealing properties of polyethylene foam.	Typical applications: analytical lab samples, high purity chemicals, strong acids, solvents. Excellent for environmental samples, pharmaceuticals and diagnostic reagents.
Polyethylene Cone (PE Cone)	Manufactured from polyethylene (LDPE). The unique cone design provides a wedge type seal that not only seals across the top but also across the inside diameter.	Unique problem solving type of liner. This liner is stress crack resistant and offers superior torque retention and excellent sealing characteristics. It is recommended that this liner be tested prior to use for leak seal.
Styrene-Butadiene Rubber (14B)	The 14B white rubber lining material consists of homogeneous sulfur cured styrene-butadiene rubber. FDA Status complies with 21CFR 177.26, "Rubber articles intended for repeated use."	Excellent properties of resilience, resistant to moisture vapor. Satisfactory for most moderate chemicals. Not good for oils, strong acids and hydrocarbons. Not a natural rubber. Autoclavable.
Styrene-Butadiene Rubber / 0.005 PTFE (PTFE / Styrene- Butadiene)	The white rubber / 0.005" PTFE liner consists of virign PTFE bonded to the white sulfur cured styrene-butadiene rubber. Complies with the FDA 21CFR 177.1550.	Designed for the ultimate in product safety. PTFE provides a totally inert inner seal and surface facing the sample or product. Autoclavable.
Foamed Polyethylene (PE Foam)	A one piece, three ply coextruded liner consisting of both foamed and solid LDPE. The foam core is sandwiched with solid clear PE.	General Purpose: Broad applications base. Chemical resistance- good for acids, alkalis, solvents, alcohols, oils, household cosmetics and aqueous products. Poor for hydrocarbon solvents. Liner provides tight seal.
PTFE Faced Silicone Rubber (PTFE / Silicone)	The liner consists of 0.005" thick PTFE bonded to 0.055" thick silicone rubber.	Ideal for low temperature storage applications. PTFE facing provides excellent chemical barrier. Autoclavable
Pulp / Metal Foil	Aluminum foil bonded to pulp board.	Good barrier properties, good resistance to hydrocarbons, oils, ketones and alcohols. Not good for acids or alkalis.
Low Density Polyethylene (LDPE) Disk	Manufactured from polyethylene.	Good for distilled water, analytical standards and reagents.

Note: Closures and liners are designed for a variety of applications. Product performance can vary depending on conditions. It is recommended that proper tests be performed to determine the best liner for the application.

Torque for Screw Closures

The integrity of the closure-to-container seal is dependent upon a number of variables, such as the materials of the closure, liner, and container, the sealing surface of the container, and the application torque applied to the closure. The most important of these is the application torque. If the closure is applied too loosely, the contents could leak, especially during shipping. If the closure is applied too tightly, it may be too difficult to remove, or the container could break during application.

Table 2 offers some suggested torques that should provide an adequate seal for most applications. It is recommended that proper tests be performed to determine the optimum torque for the application. The most practical way to check the tightness is to measure the removal torque after the closure has been on the container for about 5 minutes. The removal torque should closely approximate the application torque. The minimum removal torque noted in the table should be maintained after a 24 hour period.

Table 2. Suggested Torques for Closures (in-lb)

	Phenoli	c / Urea Closure	Phenolic /	Urea Closure	PP / PE	Closure	PP / F	PE Closure
	on Glas	ss Container	on Plastic	c Container	on Glass	Container	on Plasti	c Container
Closure mm	Application Torque	Min Removal Torque						
15	8	4	6	3	12	7	8	4
18	9	5	7	4	13	8	9	5
20	10	5	8	4	15	9	10	5
22	11	6	9	5	17	10	11	5
24	12	6	10	5	18	11	12	6
28	14	7	12	6	21	12	14	7
33	18	9	15	7	24	14	17	8
38	20	10	17	7	29	17	19	9
43	22	11	18	9	33	20	22	11
48	24	12	20	10	36	22	24	12
58	28	14	24	12	44	26	29	14
70	35	18	28	14	52	32	35	17
89	45	22	36	18	65	40	45	22
100	50	25	40	20	75	45	50	25

Although the information in this chart was acquired from reputable sources, it should only be used as a guide in determining the proper application torque. DWK Life Sciences accepts no responsibility for the accuracy of this data or for any consequences resulting from its use.

Rubber Stopper Formulation Descriptions

Listed below are the primary stopper formulations with general descriptions that are supplied by DWK Life Sciences.

Gray Bromobutyl / 39 with Complete Coat 🗛 🖪 🕻

Pros: Low gas and vapor permeability, good for multiple piercing applications, compatible with most cephalosporin's, resistant to animal, vegetable, and mineral oils, good resistance to aliphatic, aromatic and chlorinated solvents

Cons: Not recommended for use with ketones.

Gray Bromobutyl / 46 🛛 🖪 🖸 D

Pros: Low gas and vapor permeablilty, good for multiple piercing applications, excellent moisture absorption and desorption properties following autoclave and lyophilization drying cycles.

Cons: Poor resistance to mineral oil, aliphatic, aromatic, and chlorinated solvents.

Gray Bromobutyl / 47 🔥 🕒 🕞 🕞

Pros: Low gas and vapor permeablilty, great for multiple piercing applications after gamma irradiation, ultra low extractable compound, compatible with most cephalosporin's, very good moisture absorption and desorption properties following autoclave and drying cycles, compatible with WFI applications.

Cons: Poor resistance to mineral oil, aliphatic, aromatic, and chlorinated solvents.

Gray Bromobutyl / 50 🛛 🖪 🗖

Pros: Low gas and vapor permeability, very good properties regarding ozone, animal and vegetable oil.

Cons: Not good for multiple piercing applications, poor resistance to mineral oil, aliphatic, aromatic and chlorinated solvents.

Gray Bromobutyl / 52 🛛 🖪 🚺

Pros: Low gas and vapor permeablilty, very good properties regarding ozone, animal and vegetable oil.

Cons: Not good for multiple piercing applications, poor resistance to mineral oil, aliphatic, aromatic, and chlorinated solvents.

Gray Chlorobutyl / 46 🛛 🗛 🕒 🖸 🖸

Pros: Low gas and vapor permeability, good for multiple piercing applications, resistant to animal and vegetable oils, good for lyophilization applications. Cons: Poor resistance to mineral oil, aliphatic, aromatic, and chlorinated solvents.

Gray Chlorobutyl / 49 🛛 🕞 🕞

Pros: Low gas and vapor permeablilty, resistant to animal and vegetable oils. Cons: Poor resistance to mineral oil, aliphatic, aromatic, and chlorinated solvents.

Gray Chlorobutyl / 50 🕒 🖸 D

Pros: Low gas and vapor permeability, resistant to animal and vegetable oil, good for lyophilization applications.

Cons: Poor resistance to mineral oil, aliphatic, aromatic, and chlorinated solvents.

Gray Chlorobutyl / 55 🕒 🖸

Pros: Low gas and vapor permeability, resistant to animal and vegetable oil, good for lyophilization applications.

Cons: Poor resistance to mineral oil, aliphatic, aromatic, and chlorinated solvents.

Gray Chlorobutyl / Isoprene Blend / 40 🛛 A 🕒 🖸

Pros: Good coring characteristics, fair resistance to gas and moisture transmission compared to red isoprene.

Cons: Contains dry natural rubber.

Gray Chlorobutyl / Isoprene Blend / 40 with FEP Facing 🔼 🖪

Pros: Barrier properties of FEP, good coring characteristics, fair resistance to gas and moisture transmission compared to red isoprene.

Cons: Contains dry natural rubber.

Gray Chlorobutyl / Isoprene Blend / 50 🔺 🖪 🖸

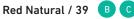
Pros: Good coring and reseal characteristics, fair resistance to gas and moisture transmission compared to red isoprene, good for lyophilization applications. Cons: Contains dry natural rubber.

Black FKM / 55 🕒

Pros: Low gas and vapor permeability, resistant to animal, vegetable and mineral oil, aliphatic, aromatic, and chlorinated solvents, good for high heat applications. Cons: Not recommended for ketones.

Pink Natural / 48 🛽 🕒 🖸

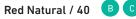
Pros: Good coring and very good reseal characteristics. Cons: Contains dry natural rubber, not good for use with solvents.



Pros: Good reseal characteristics.

Cons: Contains dry natural rubber, not good for use with solvents.





Pros: Good reseal characteristics.

Cons: Contains dry natural rubber. Not good for use with solvents, not appropriate for products that require an inert gas blanket.



Pros: Good reseal characteristics.

Cons: Contains dry natural rubber. Not good for use with solvents, not appropriate for products that require an inert gas blanket.

Red Natural / 45 🛛 🕞 🖸

Pros: Good reseal characteristics.

Cons: Contains dry natural rubber. Not good for use with solvents, not appropriate for products that require an inert gas blanket.

Red Natural / 455 B C D

Pros: Good reseal characteristics.

Cons: Contains dry natural rubber. Not good for use with solvents, not appropriate for products that require an inert gas blanket.

Natural Silicone / 55 🛛 🕒 🖸

Pros: Good for high heat applications, can withstand multiple steam autoclaves.

Cons: Very poor barrier to gas and vapor transmission, not appropriate for products that require an inert gas blanket.

A Meets the requirements for Type I closures as specified in USP<381> and EP 3.2.9

B) Can be steam autoclaved at 121 degrees C

C Can be irradiated at 25 kGy

D Siliconized



Glass Manufacturing Terminology

Annealing Point

The temperature at which internal stresses in glass are significantly reduced. In the annealing operation, glass is gradually cooled from above the annealing point temperature to below the strain point temperature. This slow cooling relieves residual thermal stresses that would develop if the glass were allowed to cool in an uncontrolled manner.

Batch

The mixed raw materials used in manufacturing glass that have been blended and proportionally mixed for delivery to the glass furnace.

Blank

Usually refers to a glass parison that is formed during the first step of glass molding. The piece is then transferred to a lamp worker or glass blower for final shape configuration.

Blister

A gaseous inclusion or bubble in the glass.

Blow Mold

Usually a metal mold used to form a piece of glass from a hot gob.

Borosilicate Glass

A high silicate glass that has at least 5% boron oxide.

Contraction Coefficient

The fractional change in length of a piece of glass per degree change in temperature on cooling from the annealing point to ambient temperature.

Cullet

Waste or broken glass. Clean cullet is always used in the batch.

Density

Mass per unit volume measured in grams per cubic centimeter.

Distribution

The wall thickness or the evenness of the glass distribution throughout the container.

Etch

To attack the glass surface with a strong chemical agent, usually hydrofluoric acid. Usually used in decorating glass.

Finish

The part of a bottle which holds the stopper or closure. The area that has the threads (generally a shortened term for thread finish). The first part made on an automatic machine, but the last part (or finish) to be made when bottles were hand blown. On labware, may refer to an interchangeable ground joint.

Forming

The shaping of hot glass.

Glassblowing

The shaping of glass using air pressure.

Gob

A portion of hot glass that is delivered from the furnace for forming.

Hard Glass

A glass with a high softening point or high viscosity (usually borosilicate).

Hot End

A manufacturing term for the area of a glass manufacturing plant where molten glass is processed.

Lampworking

Flame re-working of a blank or tubing cane, typically on a lathe.

Lehr

A long belt-fed, tunnel-shaped oven used to heat glass to the annealing point and then slowly cool it to room temperature to remove any residual thermal stresses in the glass. Can also be a large oven where glass is manually loaded and unloaded (batch lehr).

Linear Coefficient of Expansion

The fractional change in length of a piece of glass per degree change in temperature. The coefficient of expansion generally indicates the thermal endurance of the glass. Glasses with a low linear coefficient of expansion can be subjected to greater rapid temperature changes with less chance of fracture than glasses with a high coefficient of expansion. (Generally, Type I glass has a lower COE than Type III).

Melt

The amount of glass that is melted at one time.

Mold Mark

The mark in the bottom of the container that denotes the manufacturer.

Pressed Glass

Glassware that is formed by pressing a gob between a mold and a plunger.

Soda-Lime (or Soft) Glass

A glass with a substantial portion of lime in the formula.

Softening Point

Temperature at which a thread or rod of glass rapidly deforms under its own weight.

Strain Point

The temperature at which thermal residual stresses become permanent upon cooling. Temperatures above the strain point will introduce permanent stresses that can cause or contribute to fracture. At temperatures below the strain point, the glass can be temporarily heated and cooled without introducing permanent stress. The strain point can be considered the maximum service temperature.

Tank

The furnace that melts the raw materials into molten glass. Temperatures in the tank vary depending on the glass type being melted, but are typically in excess of 1200°C.

Temper

The degree of residual stress in annealed glass as measured using polarized light techniques.

Weathering

The attack on glass surface by atmospheric elements.

WHEATON Glass Types

The glass products in this catalog are made from many different glass formulations. Following are brief definitions of these glass types and descriptions of their characteristics.

- 180 Glass: An exceptionally clear borosilicate glass of high chemical durability, which has been especially formulated for the lowest background count. Great care has been taken to select only those ingredients for the batch that would not cause unwanted background count or color. Potassium as a separate element has been excluded from the batch to minimize K40. Special controls assure high quality and batch-to-batch uniformity. This glass type is used in the manufacture of specialty tubing containers.
- 200 Glass: Also referred to as 33 expansion low extractable borosilicate glass, is a clear borosilicate glass with exceptional thermal endurance that meets the requirements for ASTM Type I, Class A. This glass also meets USP Type I Glass Grains, USP Arsenic, EP Type I Glass Grains (Test B), and EP Arsenic, as specified in the current revisions of the U.S. Pharmacopeia and European Pharmacopeia. This glass type is used in the manufacture of tubing containers and laboratory glassware. Some containers may also be tested for compliance to the current USP Type I Surface Test and EP Type I Surface Test (Test A). Compliance to these tests will be noted on the certificate of compliance for that item.
- 300 Glass: A chemically resistant clear borosilicate glass that meets the requirements for ASTM Type I, Class B. This glass also meets USP Type I Glass Grains, USP Arsenic, EP Type I Glass Grains (Test B), and EP Arsenic, as specified in the current revisions of the U.S. Pharmacopeia and European Pharmacopeia. This glass type is used in the manufacture of tubing containers. Some containers may also be tested for compliance to the current USP Type I Surface Test and EP Type I Surface Test (Test A). Compliance to these tests will be noted on the certificate of compliance for that item.
- 320 Glass: A similar composition to 300 Glass except amber color for light sensitive applications. Meets UV light protection limits as specified in the current revisions of the U.S. Pharmacopeia and European Pharmacopeia.
- 400 Glass: A clear borosilicate glass that falls well within the limits for USP Type I Glass Grains, USP Arsenic, EP Type I Glass Grains (Test B), and EP Arsenic, as specified in the current revisions of the U.S. Pharmacopeia and European Pharmacopeia. This glass type is used in the manufacture of molded bottles. Some containers may also be tested for compliance to the current USP Type I Surface Test and EP Type I Surface Test (Test A). Compliance to these tests will be noted on the certificate of compliance for that item.
- 500 Glass: Similar to the 400 Glass formulations except amber color for light sensitive applications. Meets UV light protection limits as specified in the current revisions of the U.S. Pharmacopeia and European Pharmacopeia.
- 800 Glass: A superior soda-lime clear glass that meets the requirements for USP Type III Glass Grains, USP Arsenic, EP Type III Glass Grains (Test B), and EP Arsenic, as specified in the current revisions of the U.S. Pharmacopeia and European Pharmacopeia. This glass type is used in the manufacture of molded bottles. Some containers may also be tested for compliance to the current USP Type III Surface Test and EP Type III Surface Test (Test A). Compliance to these tests will be noted on the certificate of compliance for that item.
- 900 Glass: Similar in formulation to 800 Glass except amber color for light sensitive applications. Meets UV light protection limits as specified in the current revisions of the U.S. Pharmacopeia and European Pharmacopeia.

	Glass Type									
		Borosilicate								
	"180"	"200"	"300"	"320"	"400"	"500"	-800-	"900"		
	Tubing Vial Clear	Tubing Vial Clear	Tubing Vial Clear	Tubing Vial Amber	Molded Container Clear	Molded Container Amber	Molded Container Clear	Molded Container Amber		
Strain Point °C	510	505	525	510	530	515	510	496		
Annealing Point °C	560	560	570	560	570	550	548	536		
Softening Point °C	820	820	785	770	750	745	729	713		
Linear Coefficient of Expansion (0-300°C) x 10 ⁻⁷	33	33	55	54	60	61	88	91		
Density g/cm3	2.23	2.23	2.33	2.39	2.41	2.42	2.48	2.50		
ASTM E-438 Glass Type & Class	I A	I A	I B	_	_		_	_		
USP Powdered Glass <660>	Type I	Type I	Type III	Type III						
USP Light Transmission <671>	_	_	_	Yes	_	Yes	_	Yes		
USP Arsenic <211>	Yes	Yes	Yes	Yes	Yes	Yes	Yes	Yes		
EP Glass Grains (Test B) 3.2.1	Type I	Type I	Type III	Type III						
EP Spectral Transmission 3.2.1	_	_	_	Yes	_	Yes	_	Yes		
EP Arsenic 3.2.1	Yes	Yes	Yes	Yes	Yes	Yes	Yes	Yes		

Table 3. Typical Properties of WHEATON Glass

ASTM= American Society for Testing and Materials USP= U.S. Pharmacopeia EP= European Pharmacopeia

Factors for Selecting a Glass Container

Chemical Durability

The U.S. Pharmacopeia classifies pharmaceutical glass containers according to their chemical durability, which is their resistance to water attack. Different types of glass react differently when exposed to solutions and vapors. Reactive substances will leach constituents from the glass surface into the contained product. This reaction can occur with ordinary aqueous, saline and alcohol based solutions. The primary ion removed from the glass surface is sodium; however all elements are subject to leaching. It is not uncommon to experience an increase in product pH as sodium is extracted from the container. Corrosion of the glass occurs over time and is accelerated by moist heat-treating processes like autoclaving.

Containers are classified by the USP as Type I, Type II and Type III. Type I is the most chemically durable glass and Type III is the least durable. Test methods and specification limits are determined by the USP in Chapter <660> Containers. USP Type can be used as a general guide for container selection but should not be the only criteria in the decision making process. A set of criteria has been developed over the years to assist with the selection of glass containers. It is the product manufacturers responsibility to do testing to ensure that the glass container is suitable for the application and contained product.



USP Type I

USP Type I classification is a borosilicate glass with superior chemical resistance. This class of glass represents the least reactive glass containers available. Typically, this glass can be used for most applications, including packaging for parenteral and non-parenteral products. Type I glass may be used to package acidic, neutral and alkaline products. Water for injection, unbuffered products, chemicals, sensitive lab samples and those requiring sterilization are commonly packaged in Type I borosilicate glass. Type I glass can be subject to chemical attack under certain conditions, thus container selection must be made carefully for very low and very high pH applications. Most glass laboratory apparatus are Type I borosilicate glass.

Even though Type I glass has the highest chemical durability, there still may be some sensitivity with certain packaged products. For applications where standard Type I glass does not provide sufficient protection against alkali extraction and pH shifting, internal surface treatment can be used to further improve the chemical durability of the container. This surface enhancement may become especially important for pH sensitive products packaged in small containers because smaller containers have a higher surface area to volume ratio. See the USP Type II description for an explanation of the internal surface treatment process. It should be noted that the USP does not place any additional durability requirements on surface treated Type I glass.

USP Type II

USP Type II glass is soda-lime glass that has been treated with sulfur compounds to de-alkalize the interior surface of the container. This treatment results in a container with high chemical resistance because alkali is removed from the glass surface prior to use. The amount of ions available to leach into the product is reduced, thus the container durability is increased. Extraction salts will be present on the interior surface of new sulfur treated containers, and the containers may require washing prior to use. Type II glass is less chemically durable than Type I glass, but is more chemically durable than Type II glass. It can be used for acidic and neutral parenteral preparations that remain below pH 7 during their shelf life.



USP Type III

USP Type III is a soda-lime glass with moderate chemical resistance. It is typically acceptable for packaging dry powders that will be dissolved into solutions or buffers that are insensitive to alkali.

Type III glass may not be suitable for autoclaved products because the autoclaving process will accelerate the glass corrosion reaction. Dry heat sterilization processes are typically not a problem for Type III containers.

Factors other than USP Type

Handling Considerations

It is important to consider filling and processing steps when choosing a container. Both mechanical and thermal stresses are important factors. For a given thermal expansion range, a typical tubing vial with thin, uniform walls will withstand thermal shock better than a molded glass container.

The physical design of the container will play a part in the amount of thermal and mechanical shock resistance it exhibits. It is often necessary to make a compromise between high resistance to mechanical shock and high resistance to thermal shock.

Light Sensitivity

Light sensitive products must be packaged in amber glass. Amber glass is formulated to absorb light in the Ultra Violet region of the electromagnetic spectrum. Test methods and specification limits for light protection can be found in the U. S. Pharmacopoeia.

Specific Ion Sensitivity

If a product is sensitive to the presence of particular ions, the composition of the glass container should be considered. For example, products that contain sulfate salts may experience the formation of precipitates if packaged in glass with barium or calcium in the formulation. In this example, it would be desirable to avoid glass that contains barium and calcium. A second example is pre-cleaned containers for environmental sampling. Even though the containers are clean, the chemical durability characteristics of the glass have not been altered. Thus, it would not be feasible to test the samples for low levels of sodium, because the sample will extract sodium from the container's surface.

Determining a Glass Container Thread Finish

GPI refers to the Glass Packaging Institute, which is responsible for establishing and issuing uniform voluntary standards regarding the types and finishes produced by American glass manufacturers. When a container finish is designated as 20-400, it means that the diameter across the outside of the threads is approximately 20mm. (See 'T' dimension on illustration.) The 400 designates a specific style of thread. Table 4 shows average dimensions for comparison and to aid in sizing. The actual dimensions may vary slightly, but should be close enough for proper determination of thread finish.

Other Variables to Consider

- 1. Container size and physical design. Narrow mouth vs. wide mouth, tall vs. short, etc.
- Color. Is light sensitivity an issue? Is amber glass needed? 2.
- 3. Shelf life. How long are you planning to store a sample or product in the container?
- Method of fabrication. Molded or tubing based? 4
- 5. Processes the container will undergo. Storage conditions (freezing or heat); washing, sterilization; method of sealing; humidity; hot or cold filling; de-pyrogenation.

- 6. Storage after filling. Time (shelf life needed); heat, cold, moisture; shipping conditions; light exposure
- 7. Product composition. Dry powder; pH; concentration of ions; physico-chemical properties.
- 8. Closure type. Wide mouth vs. narrow mouth; septa lined open top closure; closed closure; liner material; sealing needed; threaded closure orcrimp seal.

Opening Dimension of Glass Containers with Thread Finish

The minimum opening dimension 'I' of a glass container can be found if the containers thread finish is known. If the thread size of the container is 38-400, the 'I' can be determined from Table 4 by looking down the 'T' Dimension column (far left) until you find the number 38. Follow this row to the right, until you come to the 'I' min. column that is listed under the number 400. This number is the minimum opening of the container. The opening can be larger, but it should not be smaller.

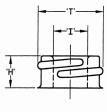


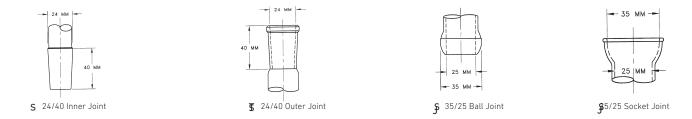
Table 4. Glass Thread	Finish Dimensions	(Dimensions are in millimeters)

'T'	4	00	41	0	415		42	25	43	30
Dim (mm)	'H'	'l' min	Ή'	ʻl' min	'H'	'l' min	ʻH'	ʻl' min	'H'	'l' min
8	_	_		_	_	_	6.53	2.90	_	_
10	_	_	_	_	_	_	6.86	3.76	_	_
13	_	_	_	_	11.23	5.54	7.49	5.54	_	_
15	_	_	_	_	13.89	6.55	7.49	6.55	_	_
18	9.04	8.26	13.03	8.26	15.42	8.26	—	—	15.34	6.86
20	9.04	10.26	13.82	10.26	18.59	10.26	—	_	15.34	7.92
22	9.04	12.27	14.61	12.27	21.01	12.27	—	—	15.34	10.41
24	9.78	13.11	16.15	13.11	24.05	13.11	—	_	16.43	11.68
28	9.78	16.26	17.73	16.26	27.23	16.26	—	—	18.39	13.34
30	9.86	16.59	_	_	_	_	_	_	19.30	14.43
33	9.86	20.09	—	—	—	—	—	—	19.69	17.86
35	9.86	22.23	_	_	_	_	_	_	_	
38	9.86	25.07	_		_	_	_	_	24.03	21.03
40	9.86	27.71	_	_	_	_	_	_	_	
43	9.86	29.59	—	-	_	—	—	—	—	_
45	9.86	31.78	_	_	_	_	_	_	_	
48	9.86	35.08	—	-	_	—	—	—	—	_
51	9.98	37.57	_	_	_	_	_	_	_	
53	9.98	40.08	—	—	—	—	—	—	—	_
58	9.98	44.07	_			_	_	_	_	
60	9.98	47.07	—	—	—	—	—	—	—	
63	9.98	50.09	_			_	_		_	
66	9.98	53.09	_	_	—	_		_	_	
70	9.98	57.07	-	_	_	_		_	_	
75	9.98	61.57	_	_	_	_	_	_	_	
77	11.99	64.67	_	_	_	_		_	_	_
83	11.99	69.93		_	<u> </u>		_	_		
89	13.21	74.12	-	_	_	_	_	_	_	
100	14.78	84.94	—	_	—	—	_	_	_	
110	14.78	94.92	-	-	—	_	-	-	-	
120	17.02	104.93	_		_	_		_	_	—

Glass Joint Specifications

💲 Symbol used to indicate interchangeable joint, stoppers and stopcocks that comply with the requirements of ASTM E676 (taken from commercial standard CS21).

Ş Symbol used to indicate a spherical joint that complies with the requirements of ASTM E677 (taken from commercial standard CS21-58).



Sterilization of Glass Containers

Although most types of glass is sterilizable by either steam or dry heat certain techniques are recommended for specific types of glass. Most Type I borosilicate glass is suitable, when proper techniques are followed, for sterilization and de-pyrogenation. Type III is not recommended for repeated steam sterilization, although this may be appropriate on a single use basis. Recommended autoclave cycles are 121°C @ 15 psi for 20 minutes. Closures should be left loose on the containers. Proper care must be given when venting back to atmosphere or there may be damage to the containers.

Dry heat sterilization can be achieved at a temperature of 160°C for 2 to 3 hours, but glass containers are capable of withstanding sterilization temperatures up to 500°C without noticeable degradation of the glass. Repeated dry heat sterilization of containers containing a fair amount of moisture may be susceptible to glass flaking. Inversion of the container and good ventilation would prevent this from occurring. Inspect glass containers for chips, cracks and scratches before each use and discard if damage is evident, as breakage may occur during sterilization if used. Glass containers may also be sterilized using gas or chemicals. Ethylene oxide (EtO), formaldehyde or peroxide gas is generally used when heat and pressure cannot be used due to material limitations. Chemical disinfectants normally used are quaternary ammonium compounds, iodophors, formalin, benzalkonium chloride and ethanol.

Glass containers may also be sterilized using irradiation, however, the process changes the color of the glass, which may not be acceptable for most applications. There is glass tubing available that will not change color when irradiated. This would be available for those interested in large quantity orders of tubing vials only.

Mold Lubricants and Residues

Modern high-speed mold production of glass containers requires the use of release agents or coatings on the metal mold equipment to prevent sticking and malformation of the bottles in the molding process. A variety of coatings or lubricants are used to provide optimum viscosity and function according to the particular needs of the individual piece of process equipment as well as service conditions.

The coatings are compounded from colloidal graphite and sulfur suspended in hydrocarbon oils and waxes with small amounts of modifiers such as calcium soaps and greases. This "mold dope" is replenished through periodic swabbing of the mold equipment. The hot forming temperature and the subsequent lehr annealing (1000 – 1100°F) process will burn off the volatile sulfur and organic oils and waxes. Portions of carbon can remain since the major component (graphite) is very slowly decomposed and oxidized in the process. Quality control in manufacturing employs a number of devises (both automatic and manual) to eliminate the small percentage of product that has excess graphite spots.

Pressure and Vacuum in Glass Vessels

Because the conditions under which glassware is used vary widely, there is no guarantee against breakage. Always exercise care to protect personnel and property when using any vessel with vacuum or pressure. Never subject glassware showing visible signs of damage (chipped, cracked or scratched) to pressure or vacuum.

Weathering of Glass Containers

When glass containers are formed, the surface of the glass is enriched in alkali. The annealing process further enhances this effect. This phenomena is usually of no practical consequence and goes unnoticed, but in certain circumstances, it interferes with further processing of the container. As glass is exposed to the atmosphere, a complex reaction occurs on the surface between the alkali on the glass and gasses in the air. These reactions are commonly known as weathering. The reaction produces salts, which can absorb water from the air. It is these salts that are the

source of surface related decorating problems. Weathering salts are composed of a mixture of various hydrates of sodium carbonate and sulfate along with minor amounts of similar calcium salts. Weathering is a normal condition and such salts are always found on glass surfaces as they are exposed to the atmosphere. The quantity and crystal appearance will vary depending upon time, humidity and temperatures of storage. These salts are easily removed by water rinsing.

All glass weathers, but some are more resistant than others. Borosilicate glass is most resistant, followed by durable soda-lime, and common soda lime. Since glass containers can be decorated in a myriad of ways, the weathering of glass must be considered in selecting a method that is effective and trouble free. Below is a weathering chart to be used as is a rough guide to decorating and labeling of glass.

The surface treatments used to remove weather salts or remove the alkali that cause weathering are somewhat limited. Since the salts are water soluble, a simple wipe with a wet cloth or washing prior to decoration or pressure sensitive labeling is effective in most cases.

Heat and humidity cycling or storing glass in a confined space promotes weathering. Keeping the glass under constant low humidity is effective in slowing weathering as it keeps the surface dry and reduces the salt buildup. Dry heating the container just prior to decorating or pressure sensitive labeling is sometimes successful.

A layer of absorbed moisture on the glass prevents good adhesion of pressure sensitive labels. Water based adhesives, however, would be no problem. Several possible solutions to the problem can be suggested:

- 1. Simply storing the containers in an area of low humidity for several days may solve the problem.
- 2. Washing or wiping the ware with warm water. This removes the weathering salts and allows the achievement of a moisture-free surface.
- 3. Heating the ware will dry the surface and allow good adhesion of the labels. Heating will not remove the salts so the heating must be accomplished shortly before labeling.

The presence of dry salts on the ware will not cause a problem, but the salts can again, rapidly absorb moisture.

Weathering Chart

Very slow (months)	Slow under low humidity Rapid under high humidity (typically weeks)
\checkmark	√ Success varies with amount of weathering
\checkmark	\checkmark
\checkmark	\checkmark
\checkmark	\checkmark
\checkmark	\surd If not severely weathered
	Very slow (months)

(√ = 0.K.)



Safety Coated Containers

A plastisol coating was developed to contain glass fragments and allow for a controlled release of the contents in the event of container breakage. The coating:

- Adds impact, thermal shock and slip resistance
- Contains glass prevents flying fragments and cuts
- Contains contents reduces risk of chemical exposure and inhalation. Allows time for proper disposal.

The coating material is plastisol, which is a dispersion of a fine particle size PVC resin (polyvinyl chloride) in a plasticizer where stabilizers, fillers, modifiers, colorants and other compounding ingredients may be added. When the plastisol is heated, the suspended PVC particles begin to swell and absorb the surrounding liquid plasticizer. When the temperature is increased to over 300°F, fusion of the particles occurs and the particles coalesce into a homogeneous mass. The coating process is a heat-and-time related process that determines coating weight and thickness and is controlled by machine line speeds and oven temperatures. The more heat, the heavier the coating, and the slower the line, the heavier the coating.

Non-autoclavable coated containers can be used successfully at 121°C (250°F) and below. Do not use above 300°F or over direct heat or flame. The coating is not dry heat sterlizable. Coating will yellow and burn with high heat exposure but will continue to protect until black.

Labeling Adhesives for Coated Glass Containers

Labeling of plastisol coated glass containers has always been somewhat of a problem. It is important to select a face stock and adhesive combination with the proper performance characteristics for the intended product and application. It is recommended that prior to the selection of any adhesive, the customer contact the adhesive manufacturer or supplier and discuss the application requirements.

For on-line and pressure sensitive labeling of plastisol coated glassware, an acrylic based adhesive with low rubber and vinyl content is recommended. Other label adhesives will usually extract the plasticizer from the coating, become soft, bleed through the label and eventually lose adhesion. Acrylics block the plasticizer extraction and allow the initial adhesion to remain undisturbed. There are, however, many variations of acrylic based adhesives and some are more effective than others. Adhesives are usually formulations of several chemicals that are combined in a variety of ratios and available in many forms. It is for these reasons, that accelerated age testing is advisable.

When selecting an adhesive for a specific application, consideration should be given to the necessary bond strength and duration, moisture, UV, heat and solvent resistance. There is no substitute for proper testing of the proposed materials under actual usage conditions. The final decision should be made by the customer to choose the label / adhesive combination that meets the requirements of the specific use.

Autoclave Sterilization Recommendations for Autoclavable Coated Containers

The suggested conditions for steam sterilization are 121°C (250°F) (a) 15 psi for 20 minutes. Portions of the coating may absorb a small amount of water vapor and appear cloudy after autoclaving, however, the cloudiness will disappear as the coating dries. To speed clearing, glassware can be dried in an oven at 49 - 66°C (120 - 150°F). Autoclaving effects on the coating will vary slightly due to equipment, container size and configuration, procedure and frequency of procedure. It is recommended that containers not be autoclaved touching each other to avoid possible sticking problems. Also, it is recommended that the autoclave pressure be allowed to return to zero before removing glassware. A sudden release of pressure may cause the coating to separate from the glass and produce air pockets under the coating.

Evaluation of a sample is the best way to determine if the safety coating will work for your application.

Recycling Safety Coated Containers

For after-use disposal, PVC safety coated containers create a unique situation in that they are a composite package of glass and plastic. Depending on the application, there are four ways to handle the disposal of coated containers:

Reuse

In the laboratory or industrial setting, coated containers can be washed, dried and reused, perhaps for the collection of hazardous waste in the laboratory.

Recycle

For consumer pharmaceutical and cosmetic applications, coated glass containers should be able to go into residential glass recycling collection. Coated glass makes up such a small percentage of total glass collected that it should not present any recycling problems (variations in state and county recycling programs make it difficult to generalize).

For large quantity industrial or laboratory applications, recycling coated glass containers, as a whole, can create two problems: the grinding of the coated glass into cullet could be difficult, and the PVC in the glass furnace might create organic chlorides in the glass mixture that would affect the final pH of the glass. Also, if a hazardous material was packaged in the containers, many recyclers do not want to accept the glass.

The plastic coating can be cut and peeled from the container and the glass and the plastic jacket recycled, but for safety reasons this is not recommended. Both glass and PVC are recyclable materials. Stripped coatings are recycled into garden hoses and floor mats.



Recycling Safety Coated Containers (Cont.)

Landfill

Coated containers can be crushed and safely landfilled. The plastic jacket is made of PVC material, which is very chemically stable and does not leach out harmful chemicals into groundwater. In fact, PVC is often used to make liners for landfill sites.

Incinerate

Coated containers can be incinerated. PVC is often blamed for the release of toxic dioxins and hydrochloric acid (HCL). However, research has shown that dioxins and hydrochloric acid are generated no matter what amount of PVC is present in the waste. Incinerator operating conditions and temperatures determine the amounts produced. Hydrochloric acid, which can cause acid rain, can be controlled in a modern incinerator equipped with a proper scrubber.

The safety coating was developed to contain the glass fragments and allow for a controlled release of the contents in the event of container breakage. In addition, the coating adds impact, thermal shock and slip resistance, prevents flying fragments and cuts and reduces risk of chemical exposure and inhalation. Few, if any, alternative-coating materials have been found that perform as well or better than PVC plastisol.

Recycling Glass

Most household glass containers are manufactured from soda-lime glass. All of our soda-lime glass may be recycled in the same manner after performing any necessary decontamination procedures. Borosilicate glass must not be mixed and recycled with soda-lime glass.

General Cleaning of Glassware

Handle glassware carefully. Most damage to glassware occurs during cleaning. Glassware should be washed as soon as possible after use to avoid caking of residue. It is important not to let soiled glassware dry out. If immediate cleaning is not possible, the glassware should be put to soak in water. Use of a cleaning agent is recommended. Glassware should not to be cleaned with harsh or abrasive cleaners. It is recommended that a mild detergent or non-abrasive cleaner be used. Hard utensils, wire brushes or bottle brushes with wire cores, should not be used for cleaning. It is recommended that a sponge brush that is soft and flexible be used. Scratched glassware is prone to breakage during freezing or heating.

After washing, the glassware should be rinsed with tap water to remove any cleaning agent residue. After the tap water rinse, the glassware should be rinsed with distilled or deionized water. Dry the glassware inverted on racks or pegboards. Inspect the glassware for chips, cracks and scratches on the inside and outside. Do not use glassware with visible signs of damage.

Plastic Manufacturing Terminology

Blow Mold

Cavity that receives the Preform, which will be blown into the desired shape.

Blow Pin

Used in Extrusion Blow Molding. Hollow tube that pierces Preform and introduces air to blow Preform into shape of Blow Mold.

Cavity

That part of the mold that contains the reverse image of the product being formed.

Cold Runner

Flow channel for heat-softened polymer that goes from the Plastifier to the mold cavities. Polymer in the flow channel is cooled with shaped parts in cavities and is later removed, reground, and reused.

Core

That part of a mold that allows the internal shaping of a product such as the internal threads of a closure.

Core Rod

Used in Injection Blow and Injection Stretch Blow Molding. Used in conjunction with a Preform Mold to manufacture a Preform. The Preform is formed around the Core Rod creating a hollow tube, which will then be transferred to a Blow Mold where air will be introduced forcing the Preform to take the shape of the Blow Mold cavity.

Extrusion Blow Molding

A molding process whereby heat-softened polymer is forced into the shape of a hollow tube. While still soft, a mold closes around the tube, pinching the top and bottom of the tube closed. A Blow Pin is introduced, and air is forced through the pin forcing the tube to take the shape of the Blow Mold cavity.

Flame Treating

A method of rendering inert thermoplastic objects receptive to inks, lacquers, paints, adhesives, etc. in which the object is bathed in an open flame to promote oxidation of the surface of the article. Polyolefins (HDPE, LDPE, PP, etc) are primarily those polymers that are flame treated.

Flash

Extra plastic attached to molded ware along the parting line, which must be removed before the part can be considered finished.

Gate

Used in Injection, Injection Blow and Injection Stretch Blow Molding. The orifice through which the heat-softened polymer enters the cavity.

Hot Runner

Flow channel for heat-softened polymer, which goes from the Plastifier to the mold cavities. Polymer in the flow channel is kept softened so there is no runner material to grind up and reuse.

Hopper

Conical feed reservoir into which polymer pellets are loaded. These pellets then fall into a heated barrel (Plastifier), sometimes through a metering device.

Injection Blow Molding

A molding process in which heat-softened polymer is injected from a Plastifier into a mold cavity creating a Preform, which is then transferred to a Blow Mold where air is blown into the Preform, forcing it to take the shape of the Blow Mold cavity.

Injection Molding

A molding process whereby a heat-softened polymer is injected from a Plastifier into a relatively cool cavity, which gives the article the desired shape.

Injection Stretch Blow Molding

A molding process whereby Preforms are introduced into a cavity, stretched axially by a Stretch Rod, and then blown circumferentially to the shape of the Blow Mold cavity.

Melt Index

The amount, in grams, of a thermoplastic resin, which can be forced through a 0.0825 inch orifice when subjected to 2160 gms. force in 10 minutes at 190° C.

Mold

Contains the cavity or cavities of a desired part in which a heat-softened polymer is shaped.

Mold Seam

A line formed at the point of contact of the Mold halves.

Neck Ring

Part of the mold assembly that forms the neck and finish of a container.

Nozzle

Hollow cored orifice that is screwed into the extrusion end of the Plastifier. The nozzle is designed to form a seal under pressure between the Plastifier and the Mold or Runner system. The front end of a nozzle may be either flat or spherical in shape.

Plastifier

Assembly whereby polymer pellets are fed from a Hopper into a barrel where they drop onto a turning screw which forces the pellets forward. Heater bands wrapped around the barrel melt the pellets as they are forced forward along the inside of the barrel. The molten polymer is then forced out the end of the barrel through the nozzle.

Preform

Used in Blow Molding processes. Heat-softened polymer is formed into a shape similar to a thick test tube with neck threads. This tube is subsequently inflated while inside a Blow Mold to create the shape of the desired article.

Regrind

A thermoplastic from a processor's own production that has been reground or re-pelletized after having been previously processed by molding.

Release Agent

A lubricant that facilitates molding.

Stretch Rod

Used in Injection Stretch Blow Molding. A rod that is introduced into the Preform to stretch it in an axial direction prior to the Preform being blown into the shape of the cavity.

Swingplate Injection Molding

A molding process where a heat softened polymer is injected through a stationary plate and then through a second metal plate or "swingplate", through cores mounted on the other side of the swingplate, and into cavities in a third plate. The polymer flows out of and around the cores and filles the cavities. Once the cavities are filled, the third plate moves away from the cores, leaving the molded parts on the cores. The swingplate then swings over to a secondary station where the cold runner and molded parts are removed. While this is happening, another swingplate moves from the secondary station to the first station and new parts are molded.

Thermoplastic

Material that will repeatedly soften when heated and harden when cooled.

Plastic Resins

Listed below are the primary resins used in the manufacture of our products. Following are some of the characteristics and features of these resins. Also listed is the Society of the Plastic Industry (SPI) resin identification code number.

High Density Polyethylene (HDPE)

Flexible but more rigid than LDPE. Natural color is milky white, semitranslucent depending on density. Good impact strength and stress crack resistance. Good chemical resistance. Good vapor barrier but poor gas barrier. Sterilizable via EtO or gamma radiation.

Low Density Polyethylene (LDPE)

Very flexible, natural milky color, translucent with high impact strength. Excellent for mild and strong buffers, good chemical resistance. Good water vapor and alcohol barrier properties. Poor gas barrier, sterilizable with EtO or gamma radiation. Good stress crack and impact resistance.

Linear Low Density Polyethylene (LLDPE)

Very flexible, natural milky color, translucent with high impact strength. Excellent for mild and strong buffers, good chemical resistance. Good water vapor and alcohol barrier properties. Poor gas barrier, sterilizable with EtO or gamma radiation. Good stress crack and impact resistance.

Polybutylene Terephthalate (PBT)

Good chemical resistance, clear color, resistant to water, weak acids and bases at room temperature. Can be sterilized by EtO and autoclaving, at temperatures up to 180°C.

Polycarbonate (PC)

Rigid and strong, excellent clarity. High impact strength. Poor barrier properties.

Polyethylene Terephthalate (PET)

Semi-rigid to rigid depending on wall thickness. Natural color — clear and transparent. Good alcohol and solvent barrier: good gas and fair moisture barrier. Good to fair chemical barrier; not good for strong acids or bases. Good moldability. Sterilizable through EtO and gamma radiation. Good stress crack and impact resistance at room temperature and above.

Table 5. Typical Properties of Plastics

Polyethylene Terephthalate Glycol (PETG)

Semi-rigid to rigid depending on wall thickness. Natural color - clear and transparent. Good alcohol and solvent barrier; fair gas and good moisture barrier. Good to fair chemical barrier; not good for strong acids or bases. Good moldability. Sterilizable through EtO and gamma radiation. Good stress crack and impact resistance at room temperature and above.

Polypropylene (PP)

Rigid, solid, durable in container or closure forms. Opaque, natural grayish yellow in natural form. Excellent stress crack and impact resistance. Excellent moisture barrier, good oil and alcohol barrier, poor gas barrier properties. Good chemical resistance. Sterilizable with EtO or autoclaving.

Polystyrene (PS)

PS is a transparent, rigid and glass-like polymer. Good resistance to inorganic chemicals. Light and heat stable, biologically inert and nontoxic. Poor impact and stress crack resistance, poor barrier properties. EtO or Gamma sterilizable.

Polyvinyl Chloride (PVC)

Flexible to rigid. Good for coatings; fair water and good oxygen barrier. Transparent to yellowish color in natural state. Good chemical resistance. Sterilizable by EtO. Good impact and some stress crack resistance. Poor recycling due to chloride residues.

PTFE, FEP, PFA

Polytetraflouroethylene, fluorinated ethylene propylene, perfluoralkoxy. autoclavable, heat, and gas sterilizable.

All fluoropolymers feature opaque characteristics, excellent chemical resistance, good heat stability and thermal shock resistance. All are

120 80 50 135 60 70 135 Max. Temp °C Transp Transparency Transl Transl Transl Transp Transp Trans Sterilization** Autoclave No No No Yes No No Yes Gas Yes Yes Yes Yes Yes Yes Yes

HDPE LDPE PC PS PVC PTFE LLDPE PE1 PETG PP 70 70 240 Transp Transl Opaq No No Yes Yes Yes Yes Dry Heat No No No No No No No No No Yes Yes No Yes No Radiation Yes Yes Yes Yes Yes No Disinfectants Yes Yes Yes Yes Yes Yes Yes No Yes Yes 0.90 1.34 Density G/Cm³ 0.95 0.92 0.92 1.19 1.33 1.27 1.06 2.15 Rigid Flexibility Flex Semi Semi Rigid Rigid Semi Flex Rigid Rigid Brittleness Temp °C <-75 <-75 -76 -135 -10 -40 0 +20 -30 -110 Tensile Strength, Psi 4000 2400 2000 9000 8000 7500 5000 6000 5000 4000

**Depends on thickness and relates to containers and closures. Because there are many grades of resins and processing methods, the above information should be used as a general auideline only.

Table 6. Permeability of Plastics

		HDPE	LDPE	LLDPE	PC	PET	PETG	PP	PS	PVC	PTFE
N ₂	See Note 1	42	180	_	50	0.8	10	44	50	2	_
02	See Note 1	150	500	_	250	5	25	90-140	185-485	4	_
CO2	See Note 1	580	2700	_	1000	15	125	650	1160	4	_
Moisture	e See Note 2	0.3	1.3	_	7.4	2.0-4.0	0.5	0.3-0.7	8.5	1.0-5.0	_

Note 1: Units are cc x mil / 100 in² x day x atm @ 25°C

Note 2: Units are g x mil / 100 in² x day @ 38°C, 50 - 90% RH


































Factors for the Selection of a Plastic Container

Plastic containers have been developed for a variety of applications across many different industries over the years. There are many different types of polymers used in the creation of these containers to help fill the demands for the various applications. Polymers offer a variety of properties, each having different levels of importance with different users depending on the application. Some users may have flexibility within their product formula or filling process thus focus on economical containers while others may need containers that are stronger, autoclavable, transparent, sterilized, etc.; therefore requiring more specifications. DWK Life Sciences can help with polymer selection through comprehension of the customer's product, goals, and adaptability. Several questions should be posed to gather this understanding.

Some Examples Include:

- What is the container size and physical design. Narrow mouth vs. wide mouth, tall vs. short, etc.?
- Must the package be transparent, translucent, opaque or colored for either marketing or light protection?
- Are there specific shipment and storage conditions such as refrigeration, freezing, exclusion of light, etc.?
- Are there governmental regulations pertaining to the product?
- How is the product going to be dispensed by the user?
- Have any tests been run in plastic? Were they unsuccessful and why? What type of plastics?

Many Things Govern Polymer Suitability for Package Use

These include:

- Permeation / Barrier
- Sorption Characteristics
- Chemical Resistance
- Stress Crack Resistance
- Rigidity / Flexibility
- Impact Resistance
- Sterilizability
- Recyclability
- Temperature Resistance
- Mold Release

Table 7. Packageability of Plastic Containers

Requirement	PC	PE	PET	PETG	PP	PS	PVC
Lightweight	6	2	5	5	1	3	6
Clarity	1	3	1	1	2	1	1
Toughness	3	1	2	1	3	9	8
Water Adsorption	6	2	3	3	2	4	2
Water Vapor Permeability	6	2	5	4	2	5	4
CO ₂ Permeability	7	6	2	3	5	9	3
O ₂ Permeability	7	7	2	3	6	8	2
Resistance: Acids	4	2	4	4	2	4	2
Resistance: Alkalis	7	2	5	5	2	2	2
Resistance: Oils	4	4	2	2	3	4	2
Resistance: Solvents	3	3	2	2	3	6	4
Resistance: High Humidity	6	1	1	1	1	1	1
Resistance: Sunlight	4	4	1	2	4	5	5
Resistance: Heat (hot fill)	1	3	1	1	2	5	1
Resistance: Cold	1	1	2	2	4	5	9

This chart is a generalization to aid in selection; there are many forms, thicknesses and various copolymers and additives available. The lower the number, the better the property. 1=Excellent; 9=Poor. (PE Properties are similar for HDPE & LDPE.)

Biological Properties of Plastics

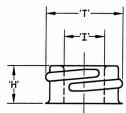
Plastic products and containers are considered to be biologically inert. For example polyethylenes, fluoropolymers, polypropylene, polystyrene and polycarbonate are considered to be non-toxic to cell cultures. Distilled water for preparing culture media can be collected and stored in polyethylene containers.

Determining a Plastic Container Thread Finish

When a container finish is designated as 24-410, it means that the diameter across the outside of the threads is approximately 24mm. (See 'T' dimension on illustration.) The 410 designates a specific style of thread. Table 8 shows average dimensions for comparison and to aid in sizing. The actual dimensions may vary slightly.

Opening Dimension of Plastic Containers with Thread Finish

The minimum opening dimension 'I' of a plastic container can be found if the container's thread finish is known. If the thread size of the container is 38-400, the 'I' can be determined from Table 8 by looking down the 'T' Dimension column (far left) until you find the number 38. Follow this row to the right, until you come to the 'I' min. column that is listed under the number 400. This number is the minimum opening



of the container. The opening can be larger, but it should not be smaller.

Table 8. Plastic Thread Finish Dimensions (Dimensions are in millimeters)

'T'	4(00	4	10	41	5	42	5
Dim (mm)	'H'	ʻl' min	Ή'	'l' min	Ή'	'l' min	Ή'	'l' min
13	_	_	_	_	11.48	5.54	7.87	5.54
15	_	_	_	_	14.15	6.55	7.87	6.55
18	9.42	8.25	13.28	8.25	15.67	8.25	_	_
20	9.42	10.26	14.07	10.26	18.85	10.26	_	_
22	9.42	12.27	14.86	12.27	21.26	12.27	_	_
24	10.16	13.11	16.41	13.11	24.31	13.11	_	_
28	10.16	15.59	17.98	15.59	27.48	15.59	—	_
30	10.24	16.59	—	_	—	—	—	_
33	10.24	20.09	—	—	—	—	—	_
35	10.24	22.22	—	—	—	—	—	_
38	10.24	25.07	_	_	_	_	_	_
40	10.24	27.71	_	_	—	—	_	_
43	10.24	29.59	_	_				_
45	10.24	31.77	_			_	_	
48	10.24	35.08			_			
51	10.36	37.57	_	_	_	_	_	
53	10.36	40.08	_	_	_	_	_	_
58	10.36	44.07	_	_	_	_		
60	10.36	47.07	—	_	_	_	_	_
63	10.36	50.09	_	_	_	_	_	
66	10.36	53.09	_	_	_	_	_	
70	10.36	57.07	_			_		
75	10.36	61.57	—	_	_	—	_	_
77	12.37	64.67	_	_	_	_	_	
83	12.37	69.93	_	-	-	_	—	_
89	13.59	74.12	_	_	_	_	_	
100	15.16	84.94	_	-	-	_	—	
<u>110</u>	15.16	94.92	_	_	_	_	_	
120	17.40	104.93	_	_	_	_	—	_

Sterilization of Plastics

There are a variety of plastic materials and methods by which these plastic materials can be sterilized. However, not all plastics can be sterilized by every method. An understanding of sterilization methods, problems that can occur, and terms associated with sterilization is helpful in determining plastic and plastic ware capability and performance. The following is presented to assist in gaining that understanding.

Exposure To Non-Sterile Conditions Causes Non-Sterility

While temperature and time used to melt thermoplastics kills microorganisms, manufactured ware will not remain sterile unless it is made and maintained in a sterile environment. Plastic ware is not "sterile as manufactured" since:

- Ware is not blown with sterile air
- Ware may be exposed to non-sterile conditions immediately after manufacture
- Ware may contact non-sterile atmosphere, bags, boxes, personnel, etc. during packing after ware manufacture or during unpacking at the filling location
- Low particulate does not mean sterile

Producing ware under a shroud and using "particulate-free" or "low particulate" clean room bags does not result in sterile ware. These steps only reduce particulate in and on the ware to a lower level than would be present if ware were produced in an "unshrouded" production situation. In the future, molding may be performed in clean rooms and sterile conditions maintained after ware manufacture, however, until that time, ware cannot be represented as being sterile as molded. Until then, a secondary sterilization process must be performed.

Terms Associated with Sterilization

Bioburden

This is the number of microorganisms (bacteria, virus, fungi, etc.) present. Microbiologists can test for these. When sterilizing ware, it is important to eliminate the bioburden to prevent futher microbical growth.

Pyrogens

A pyrogen, which means fever causing, is a remnant of bacteria that contains chemicals called endotoxins. Endotoxins can cause fever if injected into a mammal. Several tests exist to identify endotoxin contamination. Something may be sterile, but still have pyrogens on it. Glass can be sterilized and de-pyrogenated at the same time. Exposure to high temperature (600°F or higher) will kill microorganisms AND burn up endotoxins. The higher the temperature, the shorter the exposure time needed for de-pyrogenation. Most plastic ware is incapable of being exposed to these high temperatures. Therefore, plastic ware may be sterilized but, if it needs to be de-pyrogenated, it is usually washed with pyrogen free water.

RNase and DNase

Contaminating enzymes; RNase (which breaks down RNA), and DNase (which breaks down DNA), are the most critical substances influencing experimental work in molecular biology. These contaminants are one of the principle causes of failure in the manipulation and analysis of RNA and DNA in the laboratory. These enzymes come primarily from contact with skin (direct and indirect). Pipettors, lab benches, autoclaves, lab ware, doorknobs, etc. are all frequently handled without gloves. All of these items, and virtually everything in a lab setting, are contaminated with these enzymes after contact with skin. Wearing gloves only offers protection until a surface is contacted that has itself contacted skin, at which time the glove becomes contaminated. Because of the resiliency of these enzymes, maintaining a RNase / DNase – free lab is extremely difficult.

Steam autoclaving ware at 121°C for 20 minutes will destroy DNase, but will not destroy RNase. Baking ware in an oven at 300°C for 4 hours will destroy DNase and RNase. However, this method is not possible with most plastic items because of the high temperature. Alternatively, there are decontaminating cleansing solutions available in the marketplace that will destroy both of these enzymes immediately upon contact and can be used with most materials. The solution is simply sprayed onto the surface of the ware, which is then rinsed thoroughly with nuclease-free water.

Sterilization Techniques

Sterilization techniques are designed to kill microorganisms. There are varieties of sterilization methods, however the three basic approaches used to sterilize plastic ware are:

- Ethylene Oxide (EtO) Exposure
- Steam Autoclave
- Radiation (gamma radiation, electron beam radiation)

Tests should always be run on plastic ware to determine suitability for a given sterilization method.

Ethylene Oxide

Ethylene oxide (EtO) is a toxic, cancer causing gas. Technology and worker protection legislation allow continued EtO use. Most plastic can be EtO sterilized. EtO must contact the surfaces to be sterilized. There are several ways EtO sterilization can be accomplished.

Pure Et0

Empty ware in an open bag or ware in a sealed bag with a "breather" window, is placed in a chamber. Air is evacuated and moisture introduced (dry microorganisms are resistant to EtO sterilization).

Pure EtO is flooded into the chamber. Chamber internal pressure is kept lower than external pressure to ensure gas will not leak. Exposure time varies depending on ware and bioburden. After exposure, the chamber is purged with filtered sterile air to eliminate residual EtO.

Dilute Et0

Since it is safer than pure EtO, a 10-15% mixture of EtO with inert gas is used. Empty ware in an open bag or ware in a sealed bag with a "breather window" is placed in a chamber. Air is evacuated, and moisture is introduced (dry microorganisms are resistant to EtO sterilization). Dilute EtO is flooded into the chamber and the chamber's temperature increased up to 60° C (140°F). Exposure time of 4 to 24 hours varies depending on ware, bioburden, and sterilization parameters. After exposure, the chamber is purged with filtered sterile air to eliminate residual EtO.

Most plastic ware is capable of being EtO sterilized. However, zinc stearate process aid, used in injection blow molding, can cause precipitants (particulate) to form in liquid products packaged in EtO sterilized ware.

Therefore, only special LDPE grades and colorants that do not require zinc stearate for injection blow molded ware should be treated by EtO sterilization processes. Additionally, tests should always be run on plastic ware to determine suitability for a given sterilization method.

Steam Autoclave

Autoclaving can sterilize empty OR filled, sealed ware. The effect of temperature AND moisture kills microorganisms. Autoclaving involves exposing ware for a time to steam. The autoclave acts like a pressure cooker, allowing the steam temperature to get above the boiling point of water (100°C=212°F). Typically, autoclaving is done at 15 psi (pounds per square inch) steam being at 121°C (250°F).

Autoclaving Empty Ware

Empty ware must withstand autoclaving temperature for the exposure time. If it does not, parts will distort. Of the common plastics, polypropylene (PP) and polycarbonate (PC) have enough heat resistance to be autoclaved. Generally, PP homopolymer is slightly more heat resistant than PP copolymer. Also, there is a grade of a new transparent plastic material identified as a cyclic olefin copolymer (COC) that is capable of withstanding steam autoclave sterilization.

Steam Autoclave (Cont.)

If empty ware becomes distorted due to autoclave sterilization, it may be due to:

- High stresses molded into the ware during manufacture
- Unusual hot spots in the autoclave
- Use of the wrong plastic

Tests should always be run on plastic ware to determine suitability for a given sterilization method.

Autoclaving Filled, Sealed Ware

Autoclave sterilization of filled, sealed ware, is also known as "Terminal Sterilization". Many companies prefer terminal sterilization IF their product can withstand the rigors. Autoclave temperature must be minimally 121°C (250°F). Of the common plastics, polypropylene (PP) and polycarbonate (PC) have enough heat resistance to be autoclaved. Also, there is a grade of a new transparent plastic material identified as a cyclic olefin copolymer (COC) that is capable of withstanding steam autoclave sterilization. However, autoclaving filled, sealed plastic ware is tricky. Temperature and pressure in the autoclave must be controlled and balanced with temperature and pressure being generated in the filled, sealed ware during autoclave heat up AND cool down. If not, ware could be crushed or ballooned. Special autoclaves are sold to enable this temperature / pressure balancing act.

If filled, sealed containers become distorted during autoclave sterilization. This may be due to:

- Improper balancing of temperature / pressure upon heating or cooling
- High stresses molded into ware at the time of manufacture
- Unusual hot spots within the autoclave chamber
- Use of the wrong plastic

Tests should always be run on plastic ware to determine suitability for a given sterilization method.

Autoclaving Closures

Polypropylene (PP) closures should be capable of withstanding steam autoclave sterilization. However, autoclaving may cause blooming of additives in PP. PP homopolymer is more heat resistant than PP copolymer. Linerless closures (closures with specially molded-in sealing features) may or may not be acceptable for autoclaving dependent on many factors (e.g. as application torque, autoclave conditions, closure design, etc.) If a closure is lined, the liner and the adhesive used to affix the liner inside the closure must also be considered. Lastly, PP closures applied to containers present a special case. Closures are designed with tolerances that cause interference between the closure and container. This interference results in stress. Since all thermoplastics become softer as temperature increases, stress may be relieved or closure dimensions may change upon autoclaving. This can result in closure torque reduction or seal loss.

If closures distort or a torque retention problem results, it may be due to:

- High stresses molded into ware at the time of manufacture
- Unusual hot spots within the autoclave chamber
- Use of the wrong plastic

Due to moisture absorption, pulp liners are NOT anticipated to be acceptable for autoclaving. Tests should always be run on plastic ware and liner / adhesive combinations to determine suitability for a given sterilization method.

Radiation

Ware is exposed to ionizing radiation that knocks electrons off atoms it contacts. Ionizing radiation is lethal to microorganisms because of its destructive effect upon the contents of living cells. There are two common sources of ionizing radiation used for sterilization:

- Cobalt 60 (gamma radiation) OR
- Electron beam or E-beam (high energy electrons)

The amount of radiation from either Cobalt 60 or electron beam is measured in MegaRads (MRads) or KiloGrays (KGy). One MegaRad equals ten KiloGrays. Because gamma sterilization and E-beam both use radiation, packaging materials react similarly in both systems.

Cobalt 60 Gamma Radiation

A gamma radiation sterilization facility consists of a thick walled concrete maze in a room built around a well filled with water. In the well are a number of pencil-sized steel rods impregnated with radioactive Cobalt. Articles to be sterilized are placed on conveyors that bring them through the concrete maze into the room where the radioactive rods are located. The number of rods raised from the well and the exposure time controls the degree of exposure. After exposure, ware is conveyed from the room via the maze.

A radiation dose sufficient to kill bacteria and spores is about 2.5 MRads. To minimize costs plus attain sterilization, bioburden is determined then the minimum dosage plus a safety factor is selected.

Gamma radiation has high penetrating power (about 50 cm or close to 20 inches of the same unit-density material). Thus, many parts can be packed together for sterilization. In this instance, the dosage reaching the center of ware multi-packs is validated. Slightly higher doses occur at the outside edges of multi-packs.

Usually, empty packaging components are sterilized via gamma radiation. Since effects of radiation are cumulative, twice the normal dose is sometimes examined to insure minimal problems.

Listed below are thermoplastic materials that are recognized as capable of being gamma radiation sterilized, although tests should always be run on plastic ware to determine suitability for a given sterilization method:

- Low Density Polyethylene
- Linear Low Density Polyethylene
- High Density Polyethylene (those containing phosphite stabilizers may yellow)
- Polyethylene Terephthalate
- Polystyrene
- Polycarbonate
- Nylon
- Cyclic Olefin Copolymers (a newly emerging group of polymers)
- Polyethylene Naphthalate (a newly emerging group of polymers)

Problems can occur when gamma radiation sterilizing polyvinyl chloride (PVC) or fluoropolymers (PTFE, etc.).

Important Note About Polypropylene Gamma Radiation Sterilization

Normal PP grades yellow noticeably and exhibit long term embrittlement when sterilized via gamma radiation techniques. Special radiation resistant PP grades, having special stabilizers, are available for radiation sterilization. Also, if ware is to be colored, then the concentrate carrier should be a radiation resistant grade of PP. PP copolymers are more radiation resistant than PP homopolymers. Tests should always be run on plastic ware to determine suitability for a given sterilization method.

Electron Beam (E-Beam) Radiation

An E-beam radiation sterilization facility consists of a protective maze built around an E-beam generator. The E-beam generator delivers a high dose of electrons focused in a narrow beam at the items to be sterilized. After exposure, ware is conveyed from the maze.

A radiation dose sufficient to kill bacteria and spores is about 2.5 MRads. To minimize costs and attain sterilization, bioburden is determined and the minimum dosage plus a safety factor is selected.

Electrons from the E-beam generator have limited penetrating power (a 10-MeV E-beam will penetrate only about 5 cm or 2 inches of a unitdensity material). Thus, a limited number of parts can be packed together for sterilization. The dosage reaching the center of a ware multi-pack is validated. Higher dosages will occur at the outside edges of ware multi-packs.

Usually, empty packaging components are sterilized via E-beam. Since effects are cumulative, twice the normal dose is sometimes examined to insure minimal problems.

Listed below are thermoplastic materials that are recognized as capable of being electron beam radiation sterilized, although tests should always be run on plastic ware to determine suitability for a given sterilization method:

- Low Density Polyethylene
- Linear Low Density Polyethylene
- High Density Polyethylene (those containing phosphite stabilizers may yellow)
- Polyethylene Terephthalate
- Polystyrene
- Polycarbonate
- Nylon
- Cyclic Olefin Copolymers (a newly emerging group of polymers)
- Polyethylene Naphthalate (a newly emerging group of polymer)

Problems can occur when E-beam sterilizing polyvinyl chloride (PVC) or fluoropolymers (PTFE, etc.)

Important Note About Polypropylene E-Beam Sterilization

Normal PP grades yellow noticeably and exhibit long term embrittlement when sterilized via E-Beam. Special PP grades, having special stabilizers, are available for E-beam sterilization. Also, if ware is to be colored, then the concentrate carrier should be a radiation resistant grade of PP. PP copolymers are more radiation resistant than PP homopolymers. Tests should always be run on plastic ware to determine suitability for a given sterilization method.


DISCLAIMER: The data and information contained herein are limited to illustrative examples that are based on limited testing procedures. However, due to variable conditions of use and methods processing, NO GUARANTEES OR WARRANTIES ARE EXPRESSED OR IMPLIED INCLUDING ANY IMPLIED WARRANTY OF MERCHANTABILITY OR FITNESS FOR A PARTICULAR PURPOSE. DWK Life Sciences does not recommend any use that infringes patents. This data and information, and the products and processes described, are subject to change at any time without notice. Please contact your DWK Life Sciences representative with your specific packaging needs.



Resin Identification Codes

DWK Life Sciences follows the Society of the Plastics Industry (SPI) guidelines for marking plastic containers with the appropriate resin identification code numbers as shown below:

DWK Life Sciences mold-marks our containers on the bottom with the appropriate resin identification code. These codes are to assist in identifying material used to manufacture ware to aid in recycling efforts.



- 1 = PETE (polyethylene terephthalate) (PET)
- 2 = HDPE (high density polyethylene)
- 3 = V (vinyl / polyvinyl chloride) (PVC)
- 4 = LDPE (low density polyethylene)
- 5 = PP (polypropylene)
- 6 = PS (polystyrene)
- 7 = Other

Plug Styles

Country Afghanistan Algeria American Samoa Angola Anguila (U.K.) Antigua Argentina Armenia Aruba Australia	Primary Plug Code C C F C D D U	Voltage 220 220 220 220 220 240	Alt. Plug Code — — — A	Voltage — — 120
Algeria American Samoa Angola Anguilla (U.K.) Antigua Argentina Armenia Aruba Australia	C F C D D	220 220 220	— A	
American Samoa Angola Anguilla (U.K.) Antigua Argentina Armenia Aruba Australia	F C D D	220 220	A	120
Anguilla (U.K.) Antigua Argentina Armenia Aruba Australia	D D			
Artigua Argentina Armenia Aruba Australia	D	240		
Argentina Armenia Aruba Australia		240	_	_
Armenia Aruba Australia	*	240	A	120
Aruba Australia		220		
Australia	С	220		
	A	127	С	220
	F	230	_	
Austria	C	230	—	
Azores (Portugal)	C	230	_	
Bahamas	A D	120 230/240		-
Bahrain Bangladesh	J	230/240	D	230/240 230
Barbados	A	115		230
Belarus	C	220		
Belgium	C	230	_	
Belize	A	110	J	220
Benin	С	220	_	_
Bermuda	А	120	—	_
Bolivia	С	230	—	-
Bosnia-Herzegovina	С	220	_	
Botswana	D	230	J	230
Brazil	A	127		-
Bulgaria	С	220		-
Burkina Faso	J	220/230	D	220/230
Burundi	С	220	-	
Cambodia	C	220	_	
Cameroon	C	220-260	_	
Canada Canary Islands	A C	120 220		
Cape Verde, Rep. of	C C	220		_
Cayman Islands	A	120	_	
Central African Rep.	С	220	_	_
Chad	C	220	_	-
Channel Islands	D	240	-	_
Chile	G	220	_	_
China, People's Rep.	F	220	—	-
Christmas Is.	F	240	_	
Cocos Is. (Australia)	F	240	_	-
Colombia	A	120	_	
Congo, Rep. of	С	220-240	_	-
Cook Is. (N.Z.)	F	240	_	-
Costa Rica	D	240	A	120
Croatia	C	230		-
Cuba	A	115	С	230
Curacao Is. Cyprus	A D	110 230	C	220 230
Czech, Rep. of	C	230		
Denmark		230		_
Djibouti, Rep. of	C	220	_	-
Dominica	D	230	J	230
Dominican Rep.	A	120	_	
Ecuador	A	110	-	-
Egypt	D	220	С	220
El Salvador	А	120	_	_
England	D	230	J	230
Equatorial Guinea	*	220	_	-
Estonia	С	220-230	_	-
Ethiopia	G	230	_	
Fiji	F	240	_	-
Finland	C	230	—	
France	C	230	_	-
French Guiana	C C	220	-	
Gabon	D	220		220
Gambia Germany	C	220 230	J	220
Ghana	D	230		220
Gibraltar	D	220	J	240

Country	Primary Plug Code	Voltage	Alt. Plug Code	Voltage
Greece	C	230	_	_
Greenland (Den-		230	_	_
mark)				
Grenada	D	230	J	230
Guadeloupe	С	220	—	—
Guam	A	120		_
Guatemala	A	110		
Guinea	С	220		
Guinea-Bissau	С	220	_	_
Guyana	D	240	J	240
Haiti	A	110	-	_
Honduras	A	110	_	_
Hong Kong	D	220	J	220
Hungary	C	230	—	
Iceland	С	230	_	_
India	J	230		_
Indonesia Iran	C C	220 220	_	_
	D	220	-	
Iraq	D	230	C, J	220
Ireland, Rep. of (S.) Israel	K	230		
Italy	G	230		_
Ivory Coast	C	230	_	_
Jamaica	A	110	_	
Japan	B	100	_	_
Jordan	D	230	C	230
Kenya	D	240	J	240
Kuwait	D	230	J	230
Kyrgyzstan	C	220	_	_
Laos	C	220	_	_
Latvia	C	220	_	_
Lebanon	D	220	C, J	220
Lesotho	D	220	J	220
Liberia	С	220-230	_	_
Libya	J	220	С	220
Liechtenstein	L	230	—	—
Lithuania	С	230	—	—
Luxembourg	С	230	_	_
Масао	J	220	D	220
Madagascar	С	220	_	_
Malawi	D	230	J	230
Malaysia	D	240	J	240
Maldives	D	220	J	220
Mali, Rep. of	С	220	_	—
Malta	D	230	_	-
Martinique Mauritania	C	230	—	—
	C	220	_	
Mauritius	D	230	J	230
Mexico Moldova	A C	127 220	_	_
Monaco	C	220		
Mongolia	C	220		
Montseurrat	D	230	_	_
Morocco	C	220	_	_
Mozambique	J	220	С	220
Myanmar	D	230	J	230
Namibia (W.S. Africa)	D	220	J	220
Nepal	J	220	_	_
Neth. Antilles	A	115-127	С	220
Netherlands	С	230	_	_
New Caledonia	С	220	_	_
New Zealand	F	230	_	—
Nicaragua	А	120	—	—
Niger	С	220	_	_
Nigeria	D	230	J	230
No. Ireland	D	230		_
North Korea	С	220	—	_
Norway	С	230	-	
Oman	D	240	C, J	240
Pakistan	J	230	_	_
Panama			_	_

Country	Primary Plug Code	Voltage	Alt. Plug Code	Voltage
Papua New Guinea	F	240		
Paraguay	C	220	_	_
Peru	C	220		
Philippines	*	220		
Pitcairn Is. (U.K.)	* 	240		
Poland	C			
	C	230	_	
Portugal		230	_	—
Puerto Rico	A	120		-
Qatar	D	240	J	240
Romania	С	230	_	
Russian Federation	С	220	—	_
Rwanda	С	220	L	220
Saudi Arabia	A	127	C, D, J	220
Scotland	D	230	_	
Senegal	J	220	С	220
Seychelles	D	230	J	230
Sierra Leone	D	230	J	230
Singapore	D	230	J	230
Slovakia	С	230	_	_
Slovenia	С	220	_	_
Somalia	J	220-230	-	
South Africa	J	220-250	D	220-250
South Korea	A	120	C	220 200
Spain	С	230	_	
Sri Lanka	J	230	D	230
St. Kitts & Nevis	D	230	J	230
St. Lucia	D	240	5	230
St. Pierre &	A	115		
Miguelon	A	115	_	-
St. Vincent	D	230		
Sudan	D	230	J	240
	A	127	C	220
Suriname			L	220
Svalbard (Norway)	С	220	_	
Swaziland	D	230	J	230
Sweden	С	230	—	
Switzerland	L	230	—	
Syria	С	220	_	
Tahiti	С	220	A	110-127
Taiwan	A	110	F	220
Tanzania	D	230	J	230
Thailand	С	220		
Togo	С	230	_	-
Tonga	F	240	_	_
Trinidad and Tobago	A	115	_	
Tunisia	С	220	_	_
Turkey	С	220	D, J	220
Uganda	D	240	J	240
Ukraine	C	220	_	_
United Arab Emir-	D	220-240	J	220-240
ates		2.13		
United Kingdom	D	230	J	230
United States	A	120	_	
Uruguay	С	220	G	220
Venezuela	A	120	_	
Vietnam	C	220	_	
Virgin Islands	A	120		_
	D	1		
Wales		230		230
Western Samoa	F	230		
Yemen	D	250	J	250
Yugoslavia	С	230	_	
Zaire, Rep. of	С	220-240	-	-
Zambia	D	230	J	230
Zimbabwe	D	220-230	J	220-230

* Additional plug styles may be available through special order. Please contact DWK Life Sciences Technical Services for additional information.

Plug Style Codes

Plug Code "A": North America Plug



Plug Code "C": Continental Europe Plug



Plug Code "F": Australia/China Plug





Plug Code "I": Denmark Plug



Plug Code "K": Israel Plug LO



Plug Code "D": United Kingdom Plug



Plug Code "G": Italy/Chile Plug \bigcirc



Plug Code "J": India Plug



Plug Code "L": Switzerland Plug (° °)



Common Conversion Factors

Convert From	Convert Into	Multiply By
Angstrom units	Centimeter Inches Microns Millimeters Mils	$\begin{array}{c} 1.0 \times 10^{-8} \\ 3.9370 \times 10^{-9} \\ 0.0001 \\ 1.0 \times 10^{-7} \\ 3.9370 \times 10^{-6} \end{array}$
Atmospheres (std.)	Bars Inches of Hg @ 32°F Millibars Mm of Hg @ 0°C Torr	1.01325 29.9213 1013.25 760.0 760.0
Bars	Atmospheres (std.) Inches of Hg @ 32°F Millibars Mm of Hg @ 0°C Torr	0.98692 29.5299 1000.00 750.062 750.062
Centimeters	Angstrom units Inches Microns Millimeters Mils	1.0 x 10 ⁸ 0.39370 1.0 x 104 10.0 393.701
Cubic Centimeters	Cubic Inches Drams (fluid) Gallons (UK liquid) Gallons (US liquid) Liters Milliliters Ounces (UK liquid) Ounces (US liquid)	$\begin{array}{r} 0.06102\\ 0.27051\\ 2.1997\times10^{-4}\\ 2.6417\times10^{-3}\\ 1.0\times10^{-3}\\ 1.0\\ 0.03519\\ 0.03381\end{array}$
Cubic Inches	Cubic Centimeters Drams (fluid) Gallons (UK liquid) Gallons (US liquid) Liters Milliliters Ounces (UK liquid) Ounces (UK liquid)	$\begin{array}{c} 16.3871 \\ 4.43290 \\ 3.6046 \times 10^3 \\ 4.3290 \times 10^{-3} \\ 0.01639 \\ 16.3871 \\ 0.57674 \\ 0.55411 \end{array}$
Drams (fluid)	Cubic Centimeters Cubic Inches Gallons (UK liquid) Gallons (US liquid) Liters Milliliters Ounces (UK liquid) Ounces (US liquid)	3.69672 0.22559 8.1316 x 10 ⁻⁴ 9.7657 x 10 ⁻⁴ 3.6967 x 10 ⁻³ 3.69672 0.13011 0.12500
Gallons (UK liquid)	Cubic Centimeters Cubic Inches Drams (fluid) Gallons (US liquid) Liters Milliliters Ounces (UK liquid) Ounces (US liquid)	4546.09 277.419 1229.76 1.20095 4.54609 4546.09 160.0 153.722
Gallons (US liquid)	Cubic Centimeters Cubic Inches Drams(fluid) Gallons (UK liquid) Liters Milliliters Ounces (UK liquid) Ounces (US liquid)	3785.41 231.0 1023.99 0.83267 3.78541 3785.41 133.228 128.0
Grams	Kilograms Ounces (avdp) Ounces (troy) Pounds (avdp) Pounds (troy)	$\begin{array}{c} 1.0 \times 10^{-3} \\ 0.03527 \\ 0.03215 \\ 2.2046 \times 10^{-3} \\ 2.6791 \times 10^{-3} \end{array}$
Inches	Angstrom units Centimeters Microns Millimeters Mils	2.540 x 10 ⁸ 2.54 25400.0 25.40 1000.0
Inches of Hg @ 32°F	Atmospheres (std.) Bars Millibars Mm of Hg @ 0° Torr	0.03342 0.03386 33.8639 25.4000 25.4000
Kilograms	Grams Ounces (avdp) Ounces (troy) Pounds (avdp) Pounds (troy)	1000.00 35.2739 32.1505 2.20462 2.67921
Temperature	°C = (°F - 32) x 0.56 °F = (°C x 1.8) + 32	
Power	Amperage = Wattage / Vo Voltage = Wattage / Amper Wattage = Voltage x Ampe	erage

Convert From	Convert Into	Multiply By
Liters	Cubic Centimeters Cubic Inches Drams (fluid) Gallons (UK liquid) Gallons (US liquid) Milliliters Ounces (UK liquid) Ounces (US liquid)	1000.03 61.0237 270.510 0.21997 0.26418 1000.03 35.1951 33.8149
Microns	Angstrom units Centimeters Inches Millimeters Mils	10000.0 1.0 x 10-4 3.9370 x 10-5 1.0 x 10-5 0.03937
Millibars	Atmosphere (std.) Bars Inches of Hg @ 32°F Mm of Hg @ 0°C Torr	9.8692 x 10-4 1.0 x 10-3 0.02953 0.75006 0.75006
Milliliters	Cubic Centimeters Cubic Inches Drams (fluid) Gallons (UK liquid) Gallons (US liquid) Liters Ounces (UK fluid) Ounces (US fluid)	1.0000 0.06102 0.27051 2.1997 x 10-4 2.6417 x 10-4 1.0 x 10-3 0.03519 0.03519
Millimeters	Angstrom units Centimeters Inches Microns Mils	1.0 x 10 ⁷ 0.10 0.03937 1000.0 39.3701
Millimeters Hg @ 0°C	Atmospheres (std.) Bars Inches of Hg @ 32°F Millibars Torr	1.3158 x 10-3 1.3332 x 10-3 0.03937 1.333221 1.0
Mils	Angstrom units Centimeters Inches Microns Millimeters	254000.0 2.540 × 10-3 1.0 × 10-3 25.40 0.0254
Ounces (avdp)	Grams Kilograms Ounces (troy) Pounds (avdp) Pounds (troy)	28.3495 0.02835 0.91146 0.06250 0.07596
Ounces (troy)	Grams Kilograms Ounces (avdp) Pounds (avdp) Pounds (troy)	31.1035 0.03110 1.09714 0.06857 0.08333
Ounces (UK liquid)	Cubic Centimeters Cubic Inches Drams (fluid) Gallons (UK liquid) Gallons (US liquid) Liters Milliliters Ounces (US liquid)	28.4131 1.73387 7.68603 6.250 × 10 ⁻³ 7.8125 × 10 ⁻³ 0.02841 28.4131 0.96076
Ounces (US liquid)	Cubic Centimeters Cubic Inches Drams (fluid) Gallons (UK liquid) Gallons (US liquid) Liters Milliliters Ounces (UK liquid)	29.5735 1.80469 8.0 6.5053 × 10 ⁻³ 7.8125 × 10 ⁻³ 0.02957 29.5735 1.04084
Pounds (avdp)	Grams Kilograms Ounces (avdp) Ounces (troy) Pounds (troy)	453.592 0.45359 16.0 14.5833 1.21528
Pounds (troy)	Grams Kilograms Ounces (avdp) Ounces (troy) Pounds (avdp)	373.242 0.37324 13.1657 12.0 0.82286
Torr	Atmospheres (std.) Bars Inches of Hg @ 32°F Millibars Mm of Hg @ 0°C	1.3158 x 10 ⁻³ 1.3332 x 10 ⁻³ 0.03937 1.33322 1.0

Chemical Compatibility

AcetoneAIAcetonitrileAIAcrylonitrileAIAmmonium SulfideAIBenzeneAIBleachAIBoric AcidAIChlorobenzeneAIChlorobenzeneAIDichloromethane (DCM)AIDimethyl Formamide (DMF)AIDimethyl Sulfoxide (DMSO)AIDioxaneAIEtherAIEthyl AcetateAIEthyl AcetateAIEthylene GlycolAIGlycerineAIHeptaneAIHydrochloric Acid (HCL) 50%AIHydrogen Peroxide 50%BIIodineAIMethyl Ethyl Ketone (MEK)AIMethyl Ethyl Ketone (MEK)AIPerchloric Acid 50%BIHethyl Ethyl Ketone (MEK)AIMethyl Ethyl Ketone (MEK)AIMethyl Ethyl Ketone (MEK)AIMethyl Ethyl Ketone (MEK)AIPerchloric Acid 50%BIPerchloric Acid 50%BIActor Acid 50%AIActor Acid 50%BIActor Acid 50%BIActor Acid 50%AIActor Acid 50%BIActor Acid 50%BIActor Acid 50%AI <th>DPE L A A A A A A A A A C C C C C C C C C C</th> <th>LDPE B A A A A A A A A C C A A C C C C C C C</th> <th>PC C C C C C C C C C C C C C C C C C C</th> <th>PET A A B B C C A A A A A A A A A A A A A A</th> <th>PETG C D C - - - - - - - - - - - - -</th> <th> PP A B A B A C C B A A C C B A A C C</th> <th>AL Foil A A B D B D D D D B A A A A A A A A B B B B</th> <th>LDPE B A A A A C C C C C C C C C C C C C</th> <th>Poly- Viny 1 </th> <th>PTFE A A A A A A A A A A A A A A A A A A A</th> <th>SBR C D C C C C C C C C C C C C C</th> <th>Silicone B D D A D B A A D D D D D D B B B D</th> <th>РВТ F С — — — — — — — — — — — — — — — — — —</th> <th>A A A A A A A A A A A A A A A A A A A</th> <th>PP A B A B A C C C C C C C C C C C C C C C</th> <th>Urea D A - C A A - - - - - - - - - - - - - - -</th> <th>Butyl Rubber B D D A D A A A A A D D D D D B B</th> <th></th> <th>Natural Rubber B D D D A A D C D C D C D C C C C C C C C</th> <th>PTFE S A A A A A A A A A A A A A A</th> <th>B D D A A B A A A D D D D D D D B</th> <th>B D D B D A B D D D D D D D</th>	DPE L A A A A A A A A A C C C C C C C C C C	LDPE B A A A A A A A A C C A A C C C C C C C	PC C C C C C C C C C C C C C C C C C C	PET A A B B C C A A A A A A A A A A A A A A	PETG C D C - - - - - - - - - - - - -	 PP A B A B A C C B A A C C B A A C C	AL Foil A A B D B D D D D B A A A A A A A A B B B B	LDPE B A A A A C C C C C C C C C C C C C	Poly- Viny 1 	PTFE A A A A A A A A A A A A A A A A A A A	SBR C D C C C C C C C C C C C C C	Silicone B D D A D B A A D D D D D D B B B D	РВТ F С — — — — — — — — — — — — — — — — — —	A A A A A A A A A A A A A A A A A A A	PP A B A B A C C C C C C C C C C C C C C C	Urea D A - C A A - - - - - - - - - - - - - - -	Butyl Rubber B D D A D A A A A A D D D D D B B		Natural Rubber B D D D A A D C D C D C D C C C C C C C C	PTFE S A A A A A A A A A A A A A A	B D D A A B A A A D D D D D D D B	B D D B D A B D D D D D D D
Acetic acid, GlacialAAcetoneAAcetonitrileAAcrylonitrileAAmmonium SulfideABenzeneABleachABoric AcidAChlorobenzeneAChloroformADichloromethane (DCM)ADimethyl Formamide (DMF)ADimethyl Sulfoxide (DMSO)ADioxaneAEtherAEthyl AcetateAEthyl AcetateAGlycerineAHeptaneAHydrochloric Acid (HCL) 50%AHydrogen Peroxide 50%BIodineAMethyl AlcoholAHydrogen Peroxide 50%ABiopropyl AlcoholAMethyl Ethyl Ketone (MEK)AMethyl Ethyl Ketone (MEK)APentaneAMethyl Ethyl Ketone (MEK)AMethyl Ethyl Ketone (MEK)A	A A A A A A A A C C C C C C C C C C C C	B A A A D B A A D C D C D C D C D C C D C C D C A A B B A A B B A A B C C C C C C C C	C D D D D D D D D D D D D D D D D D D D	A B B C C C A A B D D D C B B B A A A A A A	C D C D C A A C C C C C C C A A A C C C A A A A C C C C A A A A C	A B A B A A A C C C B A A C C B A A D D C C	A A B D D D D B A A A D A A B	B D A A D B A A C D C C D C C D C A A A A A	B D D A A A A A A A D D D D D D D D D D	A A A A A A A A A A A A A A A A	C D C D D D C C C D C D C D C D C C C C	B D D A D B A A A D D D D B B	C D - A C A B B D D D -	A A D A A D B - A A C C	A B A A D B A A A C C D C C B	D A - C A - - - B A B A B	B D D A D A A A D D D D	D D C A A A A A A A A A C	B D D A D A A A D D D D D D B	A A A A A A A A A A A A A	B D D A A B A A A D D D D D D D B	B D D B D A B D D D D D D D
AcetonitrileAAcrylonitrileAAcrylonitrileAArrylonitrileAAmmonium SulfideABenzeneABleachABoric AcidACarbonic AcidAChlorobenzeneAChloroformADichloromethane (DCM)ADimethyl Formamide (DMF)ADimethyl Sulfoxide (DMSO)ADioaneAEtherAEthyl AcetateAEthyl AcetateAEthyl AcetateAGasolineAGlycerineAHeptaneAHydrochloric Acid (HCL) 50%AHydrogen Peroxide 50%BIodineAMethyl AlcoholAHothyl Lthyl Ketone (MEK)AMethyl Lthyl Ketone (MEK)AMethyl Ethyl Ketone (MEK)APentaneAMethyl Ethyl Ketone (MEK)APentaneAPerchloric Acid 50%BPerchloric Acid 50%BPerchloric Acid 50%B	A A A A A C C C C C C C C C C C C C C C	A A D A A D C D D A A A B B A A A B A A B C C C C C C C C	D D D A A A A D D D D D D D	B - - - - - - - - - - - - -	C - D C A A C C C C C A A C A A A C A A A A A C C C C C C C C C C C C C	A B A B A A C C D C C B A A A C D C C C C C C C C C C C C C C C	A B D D B A A A A A A A B B	A A D B A A C C D D C C D A A A B	D A A A A D D D D D D D	A A A A A A A A A A A A	B D D A D D D D B B	D A D A A A D D D D B B	– – A C A B B D D	A D A D B - A A C	A B D A A C D C B	- C A - - B A B -	D D A D A A A D D D D D	D C A A A A A A B C	D A D A A A D D D D D B	A A A A A A A A A A	D A D A A A D D D D B	D B D A B D D D D D D D
Acrylonitrile A Ammonium Sulfide A Benzene A Bleach A Boric Acid A Carbonic Acid A Chlorobenzene A Chloroform A Dichloromethane (DCM) A Dimethyl Formamide (DMF) A Dimethyl Sulfoxide (DMSO) A Diotane A Ether A Ethyl Acctate A Ethyl Acctato A Formic Acid 50% A Gasoline A Heptane A Hydrochloric Acid (HEL) 50% B Hydrogen Peroxide 50% B Methyl Alcohol A A A Hydrogen Peroxide 50% A Methyl Alcohol A A A Hydrogen Peroxide 50% B Methyl Alcohol A A A Hydrogen Peroxide 50% B Methyl Alcohol A A A Hotine A A A Hydrogen Peroxide 50% B Methyl Lichohol A A A Meth	A A A A C C C C C A A B C A A A A A A C	A D B A D C D D A A B B A A A B B A A A A A A A A A	D D A A A D D D D D D D D D D D D A A A A A B	B C C A A D D C B A B A A A A A A	- D C A A C D D C C C C C A A A C A A A A	B A D B A A C C C B A A A A D D C C	B D D B A A A A A A A B B	A D B A A C C D D C C D A A B	D A A A D D D D D D D D	A A A A A A A A A A A A A	C B D A B D D B B D	D A D A A D D D B B	– A C A B D D	D A D B - A A C	B D A A C D C B	C A - - B A B -	D A D A A A D D D D	D A A A A A B C	D D D A A D D D D B	A A A A A A A A	D D A A D D D D B	- B A D D D D D D -
Ammonium SulfideABenzeneABenzeneABleachAACBoric AcidACarbonic AcidAChlorobenzeneAChloroformADichloromethane (DCM)ADiethylamineADimethyl Formamide (DMF)ADimethyl Sulfoxide (DMSO)ADioxaneAEtherAEthyl AcetateAEthylene GlycolAFormic Acid 50%AGasolineAHeptaneAHodrochloric Acid (HCL) 50%AHydrogen Peroxide 50%BIsopropyl AlcoholAMethyl Ethyl Ketone (MEK)AMethyl LlcoholAPentaneAMethyl StrongAMethyl AlcoholAPentaneAPentaneAMethyl AlcoholAMethyl AlcoholAPentaneAMethyl Ethyl Ketone (MEK)APentaneAPentaneAPentaneAPentaneAPentaneAPentaneAPentaneAPentaneAPentaneAPentaneAPentaneAPentaneAPentaneAPentaneAPentaneAPentaneAPentaneAPentaneAP	A D A A C C C C C A A B C B A A A A A C	A B A D C D A A B B A A A A A A A A A A A A A A A	D D A A D D D D D D D D D D A A A A A A A A A A A A A	 C A B D B B B A A A A A A A	- C A A C D D C C C A A A C A A A A	A B A C C D C B A A A D D C C	D B D B A A A A A A A B B	A B A D C D D A A B	A D A D D D D D D D	A A A A A A A A A A	B D A D D D B B D	A D A A D D D B B	– A C B D D	A D B - A A C	A D A A C D C B	C A - - B A B -	A D A A D D D D	C A A A A A B C	A D A A D D D D B	A A A A A A A	A D A A D D D B	B A D D D D D
Benzene A I Bleach A A Boric Acid A A Carbonic Acid A A Chlorobenzene A A Dichloromethane (DCM) A A Diethylamine A A Dimethyl Formamide (DMF) A A Dimethyl Sulfoxide (DMSO) A A Dioxane A A Ether A A Ethyl Acetate A A Formaldehyde A A Formic Acid 50% A A Heptane A A Hydrogen Peroxide 50% B A Idoine A A Methyl Alcohol A A Hydrogen Peroxide 50% B A Isopropyl Alcohol A A Methyl Ethyl Ketone (MEK) A A Methyl Licholi A A Methyl Licholi A A Methyl Ethyl Ketone (MEK) A Pentane A A Pentane A A	D A A C C C C C A A B C B A A A A A A C	D A A D C D A A A B A A A A A A A A A A A A A A A	D A A D D D D D D D D D D D D D	C A B D B B A A A A A A A	D C A C D D C C C C A A A C A A A	D B A C D C B A A A D D C	B D B A D A A A A D B	D A A D C D D A A A B	D A A D D D D D D D	A A A A A A A A A A	D A B D D D B B	D A A D D D B B	A C A B D D D	A D A A C	D A A C D C B	A B A B 	D A A D D D	A A A A A B C	D A A D D D B	A A A A A A	D A A D D D B	D B D D D D
Bleach A A Boric Acid A A Carbonic Acid A A Chlorobenzene A A Chloroform A A Dichloromethane (DCM) A A Diethylamine A A Dimethyl Formamide (DMF) A A Dimethyl Sulfoxide (DMSO) A A Dioxane A A Ether A A Ethyl Acetate A A Formaldehyde A A Formic Acid 50% A A Gasoline A A Heptane A A Hydrochloric Acid (HCL) 50% A A Hydrogen Peroxide 50% B A Iodine A A Methyl Alcohol A A Methyl Lthyl Ketone (MEK) A A Methyl Icohol A A Methyl Ethyl Ketone (MEK) A A Pentane A A Pentane <	A A C C C C A A B C B A A A A A C	B A D C D A A B B A A A A A A A A A A A A A A A	B A D D D D D D D D 0 0 0 0 0 0 0 0 0 0 0	C A B D D A B A A A A A	C A C D D C C C A A C A A A A	B A C D C B A A A D D C	D B A D A A A A D B	B A D C D A A B	A A D D D D D D D D	A A A A A A A A A	D A D D D B D	B A D D D B B	C A B D D -	D A C 	B A C D C B	- - B A B -	A A D D D	A A A A B C	D A D D D B	A A A A A	B A D D D B	A D D D D D
Boric Acid A A Carbonic Acid A A Chlorobenzene A A Chloroform A A Dichloromethane (DCM) A A Diethylamine A A Dimethyl Formamide (DMF) A A Dimethyl Sulfoxide (DMSO) A A Dioxane A A Ether A A Ethyl Acetate A A Formaldehyde A A Formic Acid 50% A A Gasoline A A Heptane A A Hydrochloric Acid (HCL) 50% A A Hydrogen Peroxide 50% B A Iodine A A Methyl Alcohol A A Methyl Lthyl Ketone (MEK) A A Methyl Icholol A A Methyl Icholol A A Methyl Icholol A A Methyl Icholol A A Methylene Chlor	A C C C C A A B C B A A A A A C	A D C D A A B B A A A A A A A A A A A A A A A	A D D D D D D D D D 0 0 0 0 0 0 0 0 0 0	A D B A A A A A A	A A D D C C C A A A C A A	A C D C B A A D D C	D A A D A A A A D B	A D C D A A B	A D D D D D D D	A A A A A A A	A D D D B D	A D D D B B	A B D D	B - A C -	A C D C B	– B A B	A D D	A A A B C	A D D D B	A A A A A	A D D D B	B D D D
Carbonic AcidAChlorobenzeneAChloroformADichloromethane (DCM)ADichloromethane (DCM)ADimethylamineADimethyl Formamide (DMF)ADimethyl Sulfoxide (DMSO)ADimethyl Sulfoxide (DMSO)ADimethyl Sulfoxide (DMSO)ADimethyl AcetateAEtherAEthyl AcetateAEthyl AcetateAGasolineAGlycerineAHexaneAHydrochloric Acid (HCL) 50%AHydrogen Peroxide 50%BIodineAMethyl AlcoholAMethyl AlcoholAMethyl AlcoholAPorraid 60%APentaneAMethyl Ethyl Ketone (MEK)AMethyl Ethyl Ketone (MEK)APentaneAPentaneAPentaneAPerchloric Acid 50%BPerchloric Acid 50%B	A C C C C A A B C B A A A A A C	A D D A A B B A A A A A A A A A A A A A	A D D D D D D D D D 0 0 0 0 0 0 0 0 0 0	 D D B A A A A A A	A C D C C C A A C A A A	A C D A A A D C	B A D A A A D B	A D D A A B	A D D D D D D D	A A A A A A	B D D B D	A D D B B	B D D	– A A C	A C D C B	– B A B	A D D D	A A B C	A D D D B	A A A A	A D D D B	D D D D
Chlorobenzene A Chloroform A Dichloromethane (DCM) A Diethylamine A Dimethyl Formamide (DMF) A Dimethyl Sulfoxide (DMSO) A Dimethyl Sulfoxide (DMSO) A Dionane A Ether A Ethyl Acetate A Ethyl Acetate A Formaldehyde A Formaldehyde A Gasoline A Heptane A Hydrochloric Acid (HCL) 50% A Hydrogen Peroxide 50% B Isopropyl Alcohol A Methyl Ethyl Ketone (MEK) A Methyl Ethyl Ketone (MEK) A Pentane A Pentane A	C C A A A B C B A A A A A C	D D D A A B D B A A A A A A B C A C C C C C C C C C C	D D D D D D D D 0 0 0 0 0 0 0 0 0 0 0 0	B D - B A A A A A A	C D C C A A C A A A	C D A A D D C	A D A A A D B	D C D A A B	D D D D D	A A A A A	D D B D	D D B B	B D D	A C -	C D C B	A B -	D D D	A A B C	D D D B	A A A	D D D B	D D D
Chloroform A Dichloromethane (DCM) A Diethylamine A Dimethyl Formamide (DMF) A Dimethyl Formamide (DMSO) A Dimethyl Sulfoxide (DMSO) A Dioxane A Ether A Ether A Ethyl Acetate A Ethyl Acetate A Formaldehyde A Formaldehyde A Formic Acid 50% A Glycerine A Heptane A Hydrochloric Acid (HCL) 50% A Hydrogen Peroxide 50% B Iodine A Methyl Alcohol A Methyl Ethyl Ketone (MEK) A Methyl Ethyl Ketone (MEK) A Pentane A Pentane A Pentane A	C C A A B C B A A A A A C	C D A A B D A A A A A B D	D D D D D D 0 0 0 0 0 0 0 0 0 0 0 0 0 0	D B A A B A A	D - C C A A C A A A	D C B A D D C	A D A A D B	C D A A B	D D D D	A A A A	D D B D	D D B B	D D -	A C -	D C B	A B -	D	A B C	D D B	A A	D D B	D D
Chloroform A Dichloromethane (DCM) A Diethylamine A Dimethyl Formamide (DMF) A Dimethyl Formamide (DMSO) A Dimethyl Sulfoxide (DMSO) A Dioxane A Ether A Ether A Ethyl Acetate A Ethyl Acetate A Formaldehyde A Formic Acid 50% A Gasoline A Heptane A Hydrochloric Acid (HCL) 50% A Hydrogen Peroxide 50% B Iodine A Methyl Alcohol A Methyl Ethyl Ketone (MEK) A Methyl Ethyl Ketone (MEK) A Pentane A Pentane A	C A A B C B A A A A C	D A A B D B A A A A B B C	D D D D D D 0 0 0 0 0 0 0 0 0 0 0 0 0 0	D B A A B A A	D - C C A A C A A A	D C B A D D C	A D A A D B	C D A A B	D D D D	A A A A	D D B D	D D B B	D D -	A C -	D C B	A B -	D	A B C	D D B	A A	D D B	D D
Dichloromethane (DCM) A Diethylamine A Dimethyl Formamide (DMF) A Dimethyl Sulfoxide (DMS0) A Dimethyl Sulfoxide (DMS0) A Dioxane A Ether A Ether A Ethyl Acetate A Ethyl Acetate A Ethyl Acetate A Formaldehyde A Formic Acid 50% A Gasoline A Heptane A Hydrochloric Acid (HCL) 50% A Hydrogen Peroxide 50% B Iodine A Methyl Alcohol A Methyl Alcohol A Methyl Alcohol A Methyl Ethyl Ketone (MEK) A Methyl Ethyl Ketone (MEK) A Pentane A Pentane A	C A B C B A A A A C	D A A B D B A A A A B B C	D D D D D 0 4 4 4 4 8	D B B A A B A A	D - C A A C A A	C B A D D C	D A A D B	D A A B	D D D	A A A	D B D	B B	D -	C -	C B	-	D	B C	D B	А	D B	D -
Diethylamine A Dimethyl Formamide (DMF) A Dimethyl Sulfoxide (DMSO) A Dioxane A Ether A Ether A Ethyl Acetate A Ethyl Acetate A Ethyl Acetate A Ethyl Acetate A Formaldehyde A Formic Acid 50% A Gasoline A Glycerine A Heptane A Hydrochloric Acid (HCL) 50% B Hydrogen Peroxide 50% B Iodine A Methyl Alcohol A Methyl Alcohol A Methyl Alcohol A Methyl Ethyl Ketone (MEK) A Methyl Ethyl Ketone (MEK) A Pentane A Pentane A	A B C B A A A A C	A B D A A A A B D	D D D D A A A B	– B A A B A A	- C A A C A A A	B A D D C	A A D B	D A A B	D D	A A A	B D	B B	– C	-	В	-	В	С		А	В	-
Dimethyl Formamide (DMF) A Dimethyl Sulfoxide (DMSO) A Dioxane A Ether A Ether A Ethyl Acetate A Ethyl Alcohol A Formaldehyde A Formic Acid 50% A Gasoline A Glycerine A Heptane A Hydrochloric Acid (HCL) 50% B Hydrogen Peroxide 50% B Iodine A Methyl Alcohol A Methyl Lthyl Ketone (MEK) A Methyl Ethyl Ketone (MEK) A Pentane A Pentane A	A C B A A A A C	A B D A A A A B D	D D D A A A B	B A B A A	C A C A A	A D D C	A A D B	A A B	D D	A A	D	В	С	А		_	_					0
Dimethyl Sulfoxide (DMSO)ADioxaneAEtherAEtherAEthyl AcetateAEthyl AlcoholAEthyl AlcoholAFormaldehydeAFormic Acid 50%AGasolineAGlycerineAHeptaneAHydrochloric Acid (HCL) 50%AHydrogen Peroxide 50%BIodineAMethyl AlcoholAMethyl Lthyl Ketone (MEK)AMethyl Ethyl Ketone (MEK)APentaneAPerchloric Acid 50%BRethyl Ethyl KetoneAMethylene ChlorideAPentaneAPentaneAPerchloric Acid 50%B	A C B A A A A C	A D B A A A B D	D D D A A A B	B A B A A	C A C A A	A D D C	A D B	A B	D	А			0				D	11	D	А	В	С
Dioxane A Ether A Ethyl Acetate A Ethyl Alcohol A Ethyl Alcohol A Ethyl Alcohol A Formaldehyde A Formic Acid 50% A Gasoline A Glycerine A Heptane A Hydrochloric Acid (HCL) 50% B Hydrogen Peroxide 50% B Isopropyl Alcohol A Methyl Alcohol A Methyl Ethyl Ketone (MEK) A Methyl Ethyl Ketone (MEK) A Pentane A Pertane A	B B A A A A C	B D A A A B D	D D A A A B	A B A A	A C A A	D D C	D	В			0	~	С	-	A	_	D	D	D	A	D	_
EtherAEthyl AcetateAEthyl AlcoholAEthyl AlcoholAEthylene GlycolAFormaldehydeAFormic Acid 50%AGasolineAGlycerineAHeptaneAHydrochloric Acid (HCL) 50%AHydrogen Peroxide 50%BIodineAIsopropyl AlcoholAMethyl Ethyl Ketone (MEK)AMethyl Ethyl Ketone (MEK)ANitric Acid 50%BPentaneAPerchloric Acid 50%BRethyl Ethyl KetoneAMethyl Ethyl KetoneAMethyl Ethyl KetoneAMethyl Ethyl KetoneAMethyl Ethyl KetoneAMethyl AlcoholAMethyl Ethyl KetoneAMethyl Ethyl KetoneAMethyleneAMethyleneAMethyleneAMethyleneAMethyleneAMethyleneAMethyleneAMethyleneAMethyleneAMethyleneAMethyleneAMethyleneAMethyleneAMethyleneAMethyleneAMethylene	C B A A A A C	D A A A B D	D A A A B	A B A A	A C A A	D C	В		U	А	D	D	В	A	D	_	B	D	D	A	D	_
Ethyl AcetateAEthyl AlcoholAEthyl AlcoholAFormaldehydeAFormic Acid 50%AGasolineAGlycerineAHeptaneAHydrochloric Acid (HCL) 50%AHydrofluoric Acid (HCL) 50%BHydrogen Peroxide 50%BIsopropyl AlcoholAMethyl Ethyl Ketone (MEK)AMethyl Ethyl Ketone (MEK)ANitric Acid 50%BPentaneAAAMethyl ChlorideAMethyl Ethyl Ketone (MEK)AMethyl Ethyl Ketone (MEK)AMethyl Ethyl Ketone (MEK)AMethyl Ethyl Ketone (MEK)AMethyl Acid 50%BPentaneAMethyl Acid 50%B	B A A A C	B A A B D	D A A B	B A A	C A A	С		U	D	A	D	D	A	В	D	В	D	С	D	A	D	D
Ethyl Alcohol A Ethylene Glycol A Formaldehyde A Formic Acid 50% A Gasoline A Glycerine A Heptane A Hydrochloric Acid (HCL) 50% A Hydrogen Peroxide 50% B Iodine A Isopropyl Alcohol A Methyl Ethyl Ketone (MEK) A Methylene Chloride A Nitric Acid 50% A Pentane A	A A A C	A A B D	A A A B	A A	A A		D	В	D	A	D	C	C	A	C	B	C	D	D	A	C	D
Ethylene Glycol A Formaldehyde A Formic Acid 50% A Gasoline A Glycerine A Heptane A Hydrochloric Acid (HCL) 50% A Hydrogen Peroxide 50% B Jodine A Methyl Alcohol A Methyl Ethyl Ketone (MEK) A Mitric Acid 50% A Pentane A	A A C	A A B D	A A B	А	A	A	В	A	В	A	A	В	A	B	A	A	A	A	A	A	В	B
Formaldehyde A A A A A A A A A A A A A A A A A A A	A A C	A B D	A B																			
Formic Acid 50% A Gasoline A Gasoline A Glycerine A Heptane A Heptane A Hydrochloric Acid (HCL) 50% A Hydrogen Peroxide 50% B Iodine A Isopropyl Alcohol A Methyl Ethyl Ketone (MEK) A Methylene Chloride A Nitric Acid 50% A Pentane A	A C	B D	В	- -		A	B	A	A	A	A	A	A	B	A	B	A	A	A	A	A	B
GasolineAGlycerineAHeptaneAHexaneAHydrochloric Acid (HCL) 50%AHydrogen Peroxide 50%BIodineAIsopropyl AlcoholAMethyl AlcoholAMethyl Ethyl Ketone (MEK)ANitric Acid 50%APentaneAPerchloric Acid 50%B	С	D		-		A	A	A	С	A	В	B	A	B	A	A	A	C	С	A	B	A
Glycerine A Heptane A Hexane A Hydrochloric Acid (HCL) 50% A Hydrogen Peroxide 50% B Iodine A Isopropyl Alcohol A Methyl Alcohol A Methyl Ethyl Ketone (MEK) A Nitric Acid 50% A Pentane A Perchloric Acid 50% B	-		C	-	-	A	C	В	В	A	B	С	A	С	A	D	A	C	B	A	С	B
HeptaneAHexaneAHydrochloric Acid (HCL) 50%AHydrofluoric Acid (HF) 50%DHydrogen Peroxide 50%BIodineAIsopropyl AlcoholAMethyl AlcoholAMethyl Ethyl Ketone (MEK)AMethylene ChlorideANitric Acid 50%APentaneAPerchloric Acid 50%B	A	A		В	В	C	A	D	D	A	D	D	A	В	С	A	D	A	D	A	D	D
HexaneAHydrochloric Acid (HCL) 50%AHydrofluoric Acid (HF) 50%DHydrogen Peroxide 50%BIodineAIsopropyl AlcoholAMethyl AlcoholAMethyl Ethyl Ketone (MEK)AMethyl Ethyl Ketone (MEK)ANitric Acid 50%APentaneAPerchloric Acid 50%B	-	-	A	-	A	A	A	A	С	A	A	В	A	A	A	-	A	A	A	A	B	В
Hydrochloric Acid (HCL) 50% A Hydrofluoric Acid (HF) 50% D Hydrogen Peroxide 50% B Iodine A Isopropyl Alcohol A Methyl Alcohol A Methyl Ethyl Ketone (MEK) A Methylene Chloride A Nitric Acid 50% A Pentane A Perchloric Acid 50% B	С	D	В	В	-	С	A	D	С	A	D	D	A	A	С	A	D	A	D	A	D	С
Hydrofluoric Acid (HF) 50% D Hydrogen Peroxide 50% B Iodine A Isopropyl Alcohol A Methyl Alcohol A Methyl Ethyl Ketone (MEK) A Methylene Chloride A Nitric Acid 50% A Pentane A Perchloric Acid 50% B	В	D	С	С	В	В	A	D	D	A	D	D	A	В	В	-	D	А	D	A	D	В
Hydrogen Peroxide 50% B Iodine A Isopropyl Alcohol A Methyl Alcohol A Methyl Ethyl Ketone (MEK) A Methylene Chloride A Nitric Acid 50% A Pentane A Perchloric Acid 50% B	A	А	D	В	С	А	D	A	В	A	D	D	С	A	A	D	A	A	В	A	D	В
Iodine A Isopropyl Alcohol A Methyl Alcohol A Methyl Ethyl Ketone (MEK) A Methylene Chloride A Nitric Acid 50% A Pentane A Perchloric Acid 50% B	A	А	D	С	D	А	D	A	С	A	D	D	С	D	A	D	С	A	С	A	D	A
Isopropyl Alcohol A Methyl Alcohol A Methyl Ethyl Ketone (MEK) A Methylene Chloride A Nitric Acid 50% A Pentane A Perchloric Acid 50% B	A	А	А	В	В	A	A	A	С	A	С	В	В	D	A	D	В	A	В	A	В	В
Methyl Alcohol A Methyl Ethyl Ketone (MEK) A Methylene Chloride A Nitric Acid 50% A Pentane A Perchloric Acid 50% B	С	D	С	А	-	С	A	D	С	A	В	A	D	-	С	-	В	A	D	А	A	D
Methyl Ethyl Ketone (MEK) A Methylene Chloride A Nitric Acid 50% A Pentane A Perchloric Acid 50% B	A	А	А	А	А	А	A	А	В	А	В	А	А	А	А	-	A	А	А	А	А	В
Methylene Chloride A Nitric Acid 50% A Pentane A Perchloric Acid 50% B	A	А	В	В	А	А	A	А	С	А	А	А	В	В	А	А	A	D	А	А	А	А
Nitric Acid 50% A Pentane A Perchloric Acid 50% B	D	D	D	В	С	В	А	D	D	А	D	D	С	А	В	-	А	D	D	А	D	В
Pentane A Perchloric Acid 50% B	С	D	D	D	D	С	D	D	D	А	D	D	D	С	С	В	D	В	D	А	D	D
Perchloric Acid 50% B	С	В	В	С	В	С	D	В	В	А	D	D	С	В	С	D	С	В	С	А	D	В
	С	С	А	-	-	D	А	С	D	А	D	D	В	-	D	-	D	А	D	А	D	В
Phenol 50% A	В	В	D	В	С	В	D	В	D	В	D	D	-	-	В	-	В	А	D	В	D	А
	D	D	D	D	D	D	А	D	С	А	D	D	D	А	D	-	D	А	D	А	D	D
Phosphoric Acid 50% A	А	А	А	В	-	А	В	А	В	А	D	D	В	В	А	D	В	А	D	А	D	А
Picric Acid A	D	D	D	В	-	D	А	D	D	А	В	D	D	А	D	D	В	А	В	А	D	D
Potassium Hydroxide D	А	А	D	D	D	А	D	А	А	А	В	С	С	D	А	-	А	В	В	А	С	А
Sodium Hydroxide 50% D	А	В	D	D	С	А	D	В	С	А	А	В	С	D	А	С	А	В	А	А	В	С
Sodium Peroxide A	В	В	А	-	-	В	С	В	А	А	В	D	В	В	В	D	А	А	В	А	D	А
Sodium Thiosulfate A	А	А	В	в	-	А	А	А	А	А	В	А	В	А	А	В	А	А	В	А	А	-
Sulfuric Acid 50% A	А	А	В	В	С	В	С	А	С	А	D	D	В	С	В	D	D	А	D	А	D	А
	С	С	D	В	D	B	A	С	D	A	D	D	D	A	B	_	C	D	D	A	D	D
	С	С	D	С	С	С	A	С	С	A	D	D	D	A	С	-	D	В	D	A	D	D
		A	D	В	-	A	В	A	A	A	В	D	_	_	A	-	В	С	В	A	D	-
	A	В	A	A	А	A	A	В	A	A	D	A	А	А	A	А	С	A	D	A	A	_
•	A B	D	D	С	-	D	A	D	D	A	D	D	С	A	D	В	D	A	D	A	D	D
ests conducted at room temp)	A B C		Res				3 - Limi						r Resist				Resista			- Unk		

SBR ... styrene butadiene rubber TPE ... thermoplastic Elastomer, C-Flex

Although the information in this chart was acquired from reputable sources, it should only be used as a guide in selecting a container and closure system. Because so many factors can affect the chemical resistance of a material, in-house testing under actual conditions should be performed. DWK Life Sciences accepts no responsibility for the accuracy of this data or for any consequences resulting from its use.

> Ordering

We maintain a worldwide network of distributors through which you can purchase the products shown in this catalog. For our complete distributor list, or for a distributor near you, please visit our website at www.wheaton. com. Our suggested list prices for our products are listed on our website in U.S. Dollars. When placing an order, please be ready to provide the WHEATON* catalog number and product description to the distributor's Customer Service Representative.

> Product Information & Specifications

The product information and specifications shown in this catalog were in effect at the time of publication, but are subject to change without notice. For current information please visit our website or contact our customer service department with requests for products which differ from those shown in this catalog. We have a wide range of manufacturing capabilities, and we would be glad to discuss a solution for your business need.

Note: All products listed in this catalog are manufactured to DWK Life Sciences specifications and quality requirements. Therefore, DWK Life Sciences reserves the right to make specification changes to these products without notice. In accordance with our policy for continuous improvement to the design of our products or manufacturing techniques, purchasers may notice that items ordered and received may differ from the description and/or photograph of that product appearing in this catalog.

> U.S. Department of Commerce

We are prohibited from shipping any of our products to purchasers in countries listed on the United States embargo list. For a list of these countries please refer to the U.S. Department of Commerce website.

> Exchanges or Returns

All requests for exchanges or returns are to be made within 30 days of receipt of shipment and should be directed to the distributor through which you placed your order. All exchanges or returns must have prior approval and be sent back in their original packaging. Returned products will not be accepted without prior approval, an authorized RGA number and original packaging. With respect to returns due to incorrect orders, freight charges must be prepaid and a restocking fee will be assessed against the invoiced amount.

Note: Roller Culture Apparatus, Incubators and Bioreactors are made to order and may not be returned. Instrument products that fail during warranty period will be returned and DWK Life Sciences will either repair the unit or replace it with a new one.

> Damage in Shipment

All shipments should be opened immediately upon receipt for inspection for concealed damages. If concealed damage is discovered, hold the shipping container and packaging materials and immediately request that the carrier make an inspection. If you find damage or shortages, do not accept the shipment until the carrier makes a notation on your delivery receipt or freight bill. All requests for inspection must be made to the carrier within 15 days of receipt of shipment. All claims for damages must be made against the carrier.

> Warranties

All goods and materials shall conform to DWK Life Sciences specifications at the time of shipment from our plant. At our option, we will either correct the non-conforming condition or replace any nonconforming goods or materials or issue you a credit in the amount of the purchase price paid and received for such goods. Notification of any claims of nonconformity must be made within ten (10) days after the discovery of any such defect. Before any claim of nonconformity will be honored, DWK Life Sciences must be given an opportunity, after receiving notice of your claim, to inspect the goods or materials claimed to be nonconforming. Unless otherwise stated, any claim for a breach of warranty shall not be made later than six (6) months after the date of delivery of the goods and materials.

WE MAKE NO OTHER EXPRESS OR IMPLIED WARRANTY, STATUTORY OR OTHERWISE, CONCERNING MATERIALS OR GOODS SUPPLIED, INCLUDING WITHOUT LIMITATION, ANY WARRANTY OF FITNESS FOR A PARTICULAR PURPOSE OR ANY WARRANTY OF MERCHANTABILITY. THE WARRANTIES GIVEN HEREUNDER ARE EXCLUSIVELY IN LIEU OF ALL OTHER WARRANTIES EXPRESS OR IMPLIED. WE SHALL NOT BE LIABLE FOR CONSEQUENTIAL, SPECIAL OR INCIDENTAL DAMAGES.

WE MAKE NO WARRANTY, EXPRESS OR IMPLIED, WITH RESPECT TO DEFECTS IN OR NONCONFORMITY OF GOODS OR MATERIALS RESULTING FROM DESIGNS OR SPECIFICATIONS PROVIDED BY YOU. TECHNICAL ADVICE IS FURNISHED AS AN ACCOMMODATION TO YOU. WE ASSUME NO LIABILITY FOR TECHNICAL ADVICE AND YOU ACCEPT SUCH ADVICE AT YOUR SOLE RISK.

Copyright © 2018 DWK Life Sciences. All rights reserved.

> Trademarks

ABC Vial[™] BioBanking Solutions™ BioSciWare™ BioStir* Cell Optimizer System* Celstir* Clean-Pak® Clear-Seal™ CryoELITE* CryoFile* Cryule* Dounce Dura-Grind™ E-Z Crimper[™] E-Z Decapper[™] E-Z Ex-Traction® E-Z Sampler® E-Z Seal™ E-Z Vial® Grab Sampler® I-Loc™ Incredibly Easy To Do Business With® KeepIT* Lab 45™ Lab File® Loctagon™ LVI™ Magna Flex[™] Micro-Stir* Mini-File™ M-T Vial File®

NextGen™ OmniSpense* Omni-Vial* Overdrive™ PluraScan™ Proven Tools™ R2P™ Safe-Grind® Sampule® SciLutions* Shorty Vial® SingleScan™ Step-Pette® The WHEATON Connection® Uni-Dose* UniSpense* V Vial® Vacule® Valumetric™ Vial File* WHEATON* WHEATON Dry Seal® WHEATON Media Square™ WHEATON Micro Kit®

> Other Trademarks

- Acura[®], Calibra[®], Socorex[®] are trademarks, registered in Switzerland and/or other countries, of Socorex Isba S.A.
- Acurex[™], Calibrex[™], Dosys[™], Ecostep[™], Jet-Pen[™], Justip[™], Profiller[™], Profillette[™], Stepper[™] are trademarks, in Switzerland and/or other countries, of Socorex Isba S.A.
- Eastman Tritan[™] is a trademark, in the United States and/or other countries, of Eastman Chemical Company.
- F217^{*} is a trademark, registered in the United States and/or other countries, of Tri-Seal Holdings Inc.
- Gold Band^{*} is a trademark, registered in the United States and/or other countries, of Alcan Global Pharmaceutical Packaging Inc.
- Microlink[®], Zitex[®] are trademarks, registered in the United States and/ or other countries, of Saint-Gobain Performance Plastics Corporation.
- Microsoft^{*}, Excel^{*} and Windows^{*} are either registered trademarks or trademarks of Microsoft Corporation in the United States and/or other countries.
- Modbus^{*} Protocol a registered trademark of Schneider Electric S.A. or its subsidiaries in the US and/or certain other countries.
- Pyrex[®] is a registered trademark of Corning Incorporated Corporation.
- Stomacher® is a registered trade mark of Seward Limited, UK.
- TPE Capcluster Mat is a trademark, in The Netherlands and/or other countries, of Micronic Europe B.V.
- Unicode^{*} is a registered trademark of Unicode, Inc. in the United States and other countries.
- WISP[™] is a trademark, in the United States and/or other countries, of Waters Corp.



02/2018 ©2018 DWK Life Sciences



US & Canada: 800.225.1437 Int'l: 856.825.1100 Fax: 856.825.1368 www.DWK-LifeSciences.com